

# AtliQ Hospitality Dashboard

Filter by room class

All

Filter by city

All

Fliter by city

All

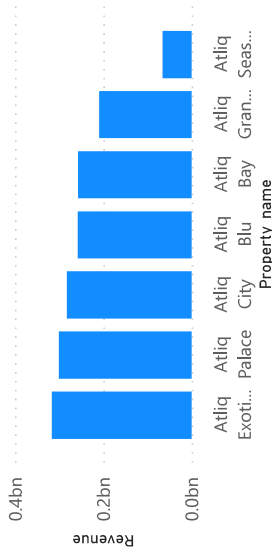
Revenue  
**1.69bn**  
↑ 0.20%

No Show rate %  
**0.05**

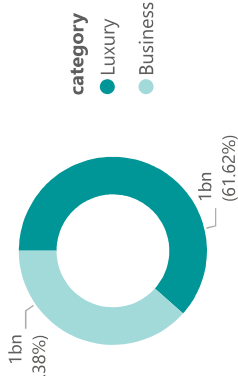
RevPAR  
**7.34K**  
↑ 0.002

Occupancy %  
**57.79%**

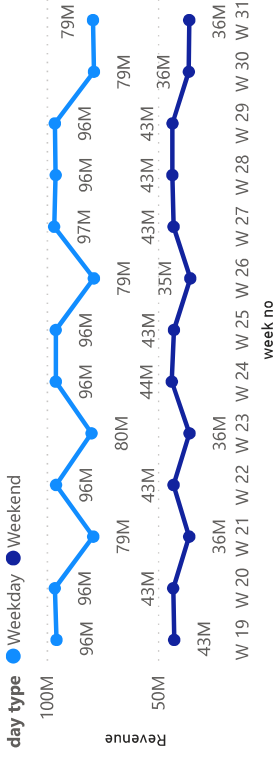
Revenue by Property\_name



Revenue by category



Revenue by week no and day type



Property_id	Property_ name	City	Revenue	Total Bookings	RevPAR	Occupan cy %	ADR	DSRN	DBRN	DURN	Realisation %	Cancellation %	Average Rating
17564	Atliq Seasons	Mumbai	65M	3934	7,397	44.57%	16,597	97	43	31	70.59%	24.81%	2.30
18559	Atliq Exotica	Hyderabad	47M	5192	4,061	44.57%	9,111	128	57	40	70.57%	24.33%	2.33
17562	Atliq Bay	Mumbai	51M	3388	6,803	44.86%	15,167	83	37	26	69.60%	25.44%	2.37
19558	Atliq Grand	Bangalore	54M	4316	5,527	44.33%	12,468	107	47	33	70.06%	24.49%	2.37
16560	Atliq City	Delhi	54M	4635	6,281	53.61%	11,714	95	51	36	71.20%	24.03%	3.01
19563	Atliq Palace	Bangalore	68M	5347	6,768	53.42%	12,670	110	59	41	69.50%	25.36%	3.02
17560	Atliq City	Mumbai	87M	5940	7,763	53.07%	14,629	123	65	45	69.51%	25.12%	3.04
19559	Atliq Exotica	Bangalore	59M	4645	6,851	53.73%	12,751	95	51	36	70.76%	24.54%	3.04
17558	Atliq Grand	Mumbai	74M	4975	7,953	53.60%	14,839	102	55	38	69.91%	25.67%	3.05
18558	Atliq Grand	Hyderabad	46M	4420	5,514	53.38%	10,331	91	49	34	69.73%	25.07%	3.06
16562	Atliq Bay	Delhi	56M	4762	6,254	53.40%	11,712	98	52	36	69.34%	25.24%	3.07
18563	Atliq Palace	Hyderabad	44M	4669	5,014	52.89%	9,480	97	51	36	69.57%	26.00%	3.07
19561	Atliq Blu	Bangalore	72M	5669	6,774	53.25%	12,722	117	62	43	69.80%	24.64%	3.08
18561	Atliq Blu	Hyderabad	55M	6374	5,679	65.46%	8,676	107	70	49	70.36%	24.27%	4.25
16558	Atliq Grand	Delhi	36M	3114	7,525	65.81%	11,436	52	34	24	70.01%	25.08%	4.25
18560	Atliq City	Hyderabad	60M	6553	6,068	66.07%	9,185	109	72	51	70.91%	24.13%	4.34
Total			1688M	132939	7,337	57.79%	12,696	2,528	1,461	1,025	70.14%	24.84%	3.62