



# rapido



Overall



Vehicle Type



Ratings



Cancellation



Revenue

DATE

01-04-2025



30-04-2025



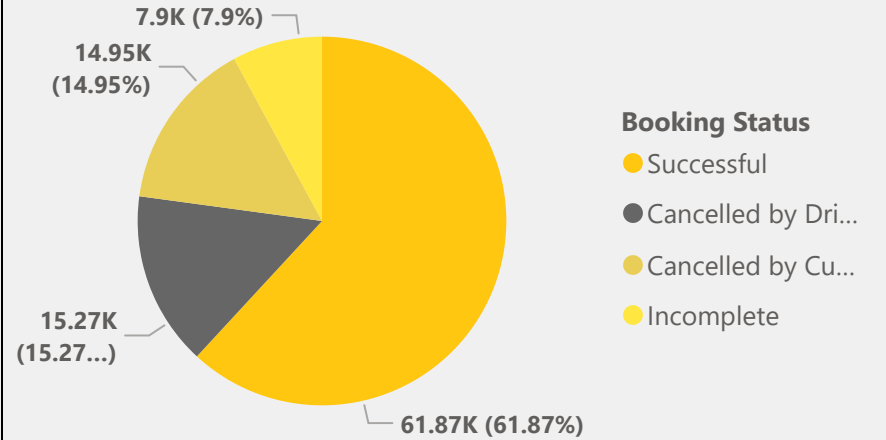
Total Bookings

1000000

Sum of Booking Value

48.01M

Booking Status Breakdown



Ride Volume Over Time





# rapido



Overall



Vehicle Type



Ratings



Cancellation







Revenue

01-04-2025



30-04-2025



Vehicle Type	Total Booking Value	Success Booking Value	Avg. Distance Travelled	Total Distance Travelled
 Prime Sedan	6.83M	6.83M	25.67	229K
 Prime SUV	6.92M	6.92M	25.67	229K
 Prime Plus	6.89M	6.89M	25.57	228K
 Mini	6.83M	6.83M	25.49	224K
 Auto	6.83M	6.83M	25.32	224K
 Bike	6.88M	6.88M	25.59	227K
 E-Bike	6.84M	6.84M	25.39	221K



# rapido



Overall



Vehicle Type



Ratings



Cancellation



Revenue

DATE

01-04-2025



30-04-2025



## Driver Ratings

Prime Sedan	Prime SUV	Prime Plus	Mini	Auto	Bike	E-Bike
3.98	4.00	3.99	3.99	3.99	4.00	4.00

## Customer Ratings

Prime Sedan	Prime SUV	Prime Plus	Mini	Auto	Bike	E-Bike
4.00	4.00	4.00	4.01	4.00	4.01	4.01



# rapido



Overall



Vehicle Type



Ratings



Cancellation



Revenue

DATE

01-04-2025



30-04-2025



Total Bookings

100000

Success Bookings

61874

Cancelled Bookings

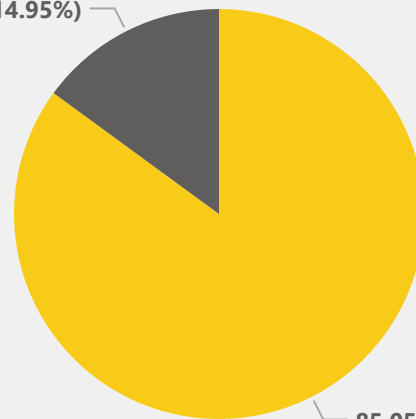
30222

Cancellation Rate

30.22%

Cancelled Rides by Customers

14.95K (14.95%)



85.05K (85.05%)

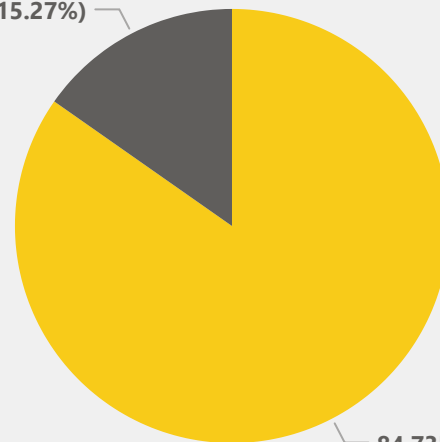
Cancelled Rides by Customer

● 0

● 1

Cancelled Rides by Drivers

15.27K (15.27%)



84.73K (84.73%)

Cancelled Rides by Driver

● 0

● 1



rapido



Overall



Vehicle Type



Ratings



Cancellation



Revenue

DATE

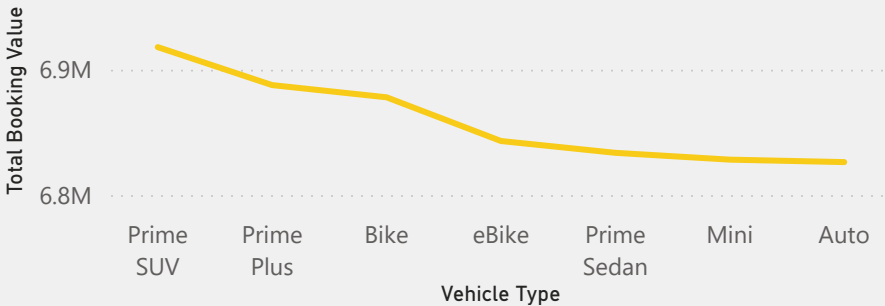
01-04-2025



30-04-2025



Revenue Per Vehicle



Top 5 Customers

Customer ID	Total Booking Value
CUST70427	1,499.98
CUST138821	1,499.97
CUST51737	1,499.97
CUST84732	1,499.94
CUST136101	1,499.87

Ride Distance (km) by Date

