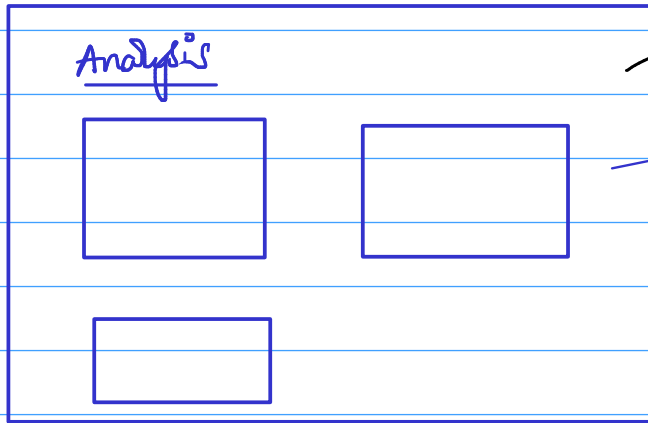


What is live project?

Browsers

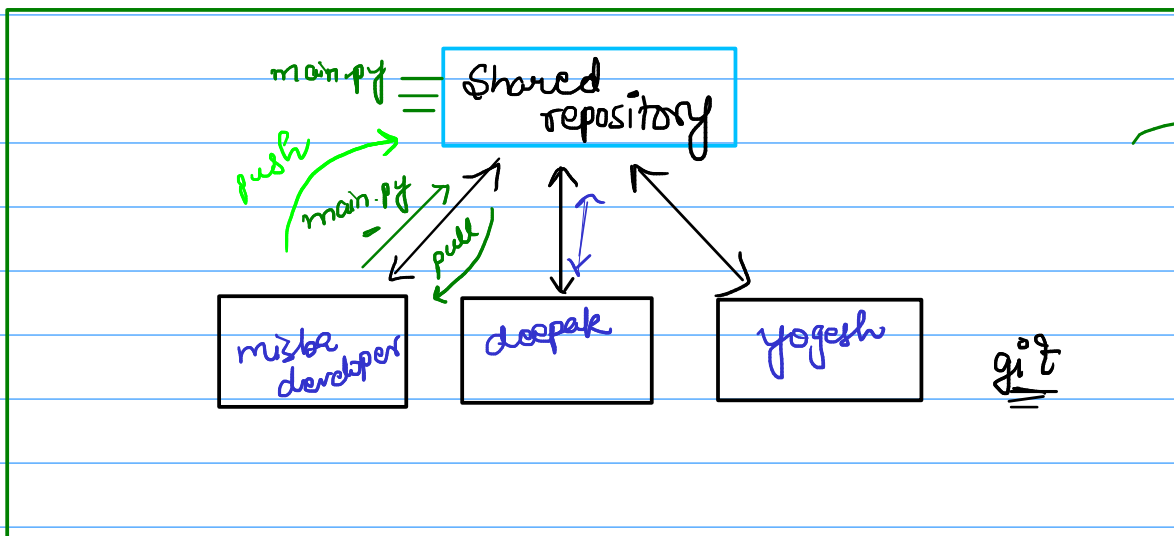



→ non-tech background.

→ Stats, without coding you want to see the different scenarios.

Misba

Rajeev



platform github

git -v ^{version}

git config --global user.name "yourusername"] configurations

git config --global user.email "youremailid"]

✓ git init → init

git remote add origin https://github.com/drhimanshuiitg/Liveproject_electric_data_analysis.git → to you repo

git add . → add all files present in the folder

git commit -m "first commit" →

git branch -M main

git push -u origin main → pushing

To link github with the platform
where we can visualise.

↓
Streamlit

financial

previous next
1 2 3 4 | 5 6 7 8 9 10 11 12
march April

df["Financial_Year"] = df.apply

(lambda x: f"{x["Year"]} - {x["Year"]+1}")

if x["Month"] >= 4

else f"{x["Year"]-1} - {x["Year"]}", axis=1)

2019 - 10 - 12
↑
month

2019 - 2020

2019 - 2020

2018 - 2019