

NAAN MUDHALVAN- PROJECT REPORT
PROJECT TITLE : ONLINE LEARNING PLATFORM USING MERN

TEAM MEMBERS:

SAYEEHARI.S
VENKATESWARAN.V.D
VETTRISELVAN.S
VISHAL.P

NM ID

C640D9868DA020EA0224D04E70731E1A
FDADFD6A4136A85A9EB4CBDF0246459B
715E840B11F509E92EB411D76F09D1F4
CBF5497064867078D0B4133FA80FE5D9

In partial fulfillment of the award of the degree
BACHELOR OF TECHNOLOGY
IN
INFORMATION TECHNOLOGY



THANGAVELU ENGINEERING COLLEGE

KARAPAKKAM, CHENNAI - 600097

ANNA UNIVERSITY
CHENNAI- 600025

S.NO	<u>TABLE OF CONTENTS</u>
<i>1.</i>	<i>Introduction</i>
<i>2.</i>	<i>Objectives</i>
<i>3.</i>	<i>Software Requirements</i>
<i>4.</i>	<i>API Endpoints</i>
<i>5.</i>	<i>System Design</i>
<i>6.</i>	<i>Implementation</i>
<i>7.</i>	<i>Challenges and Solutions</i>
<i>8.</i>	<i>Conclusion and References</i>

Introduction

The rapid growth of the internet and advancements in technology have revolutionized the way education is delivered. Traditional learning environments are increasingly being complemented or replaced by online platforms that enable learners to access quality education anytime and anywhere. This project focuses on the development of an Online Learning Platform using the MERN (MongoDB, Express.js, React.js, Node.js) stack.

1.1 Purpose

The primary purpose of this project is to create a scalable, interactive, and user-friendly e-learning platform that caters to the needs of students, instructors, and administrators. By leveraging modern web technologies, this platform aims to provide a seamless educational experience, from course creation to enrollment and tracking learner progress.

1.2 Scope

The scope of the project includes:

Student Features: Course browsing, enrollment, progress tracking, and feedback submission.

Instructor Features: Course creation, content management, and student progress monitoring.

Admin Features: Platform-wide user management, activity monitoring, and content approval.

Additionally, the platform is designed to be responsive and accessible across various devices, including desktops, tablets, and mobile phones.

1.3 Technologies Used

This project utilizes the MERN stack, chosen for its versatility and efficiency:

MongoDB: A NoSQL database for flexible and scalable data storage.

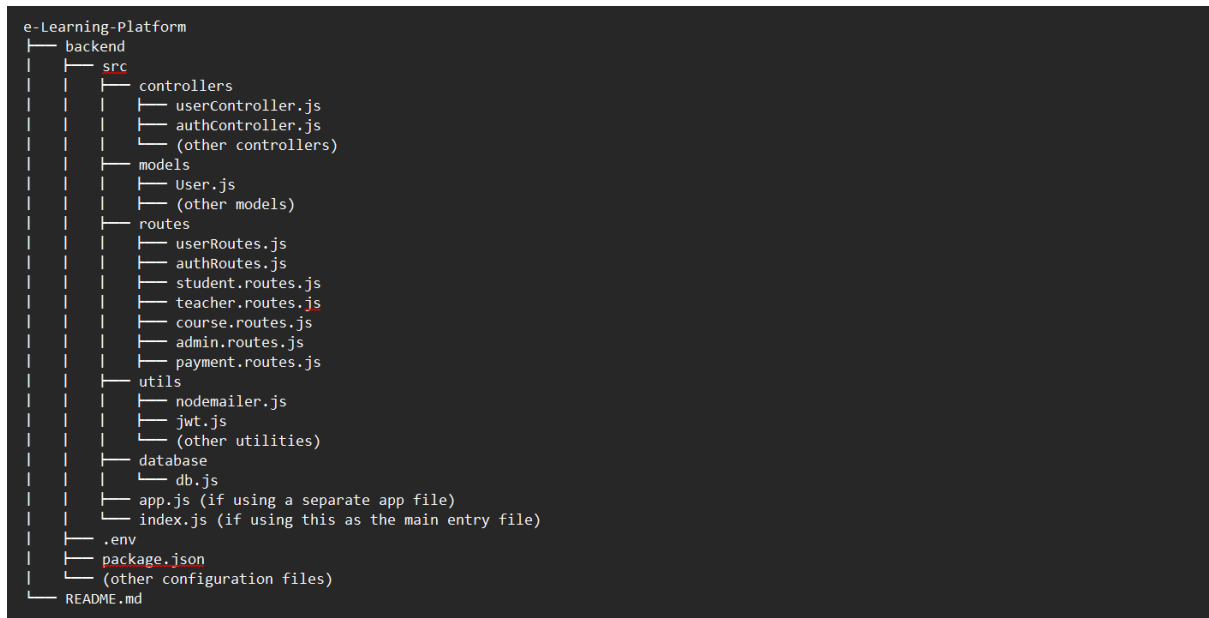
Express.js: A lightweight backend framework for building RESTful APIs.

React.js: A powerful library for creating dynamic and responsive user interfaces.

Node.js: A runtime environment for executing JavaScript on the server side.

The combination of these technologies ensures that the platform is robust, secure, and capable of handling high volumes of data and traffic efficiently.

This report details the objectives, design, implementation, testing, and results of the project, offering insights into its development and potential future enhancements.



Objectives

1. Create a Seamless User Experience

- Develop an intuitive and responsive user interface for students, instructors, and administrators.
- Ensure easy navigation and accessibility across all devices, including desktops, tablets, and mobile phones.

2.Enable Secure User Authentication and Role-Based Access Control

- Implement a secure login and registration system using JSON Web Tokens (JWT).
- Define role-specific functionalities for students, instructors, and admins to ensure data privacy and proper resource allocation.

3. Facilitate Course Management

- Allow instructors to create, update, and manage courses.
- Enable students to browse and enroll in courses seamlessly.

4. Support Multimedia Content Delivery

- Allow course content to include various formats such as text, video, images, and downloadable files.
- Ensure efficient file uploads and retrieval with optimized storage solutions.

5. Ensure Scalability and Performance

- Design a system architecture capable of handling increased traffic and data as the platform grows.
- Optimize database queries and implement caching mechanisms for faster performance.

6. Incorporate Feedback and Review Mechanisms

- Allow students to provide feedback on courses and instructors.
- Enable instructors to review feedback and make necessary improvements.

7. Ensure Platform Security and Reliability

- Protect user data with encryption and secure storage practices.
- Minimize downtime and provide a reliable experience through robust backend architecture.

8. Lay the Foundation for Future Enhancements

- Design the platform to be flexible, allowing the integration of advanced features such as AI-based course recommendations or gamification of learning.

Software Requirements

Development Tools

- **Programming Language:** JavaScript (Node.js runtime for backend)
- **Frontend Framework:** React.js
- **Backend Framework:** Express.js
- **Database:** MongoDB
- **Development Environment:** Visual Studio Code or any preferred IDE

- **Version Control:** Git and GitHub for source code management

Dependencies and Libraries

- **Backend:**
 - **express** for server setup
 - **mongoose** for MongoDB integration
 - **jsonwebtoken** for authentication
 - **bcrypt** for password encryption
- **Frontend:**
 - **axios** or **fetch** for API requests
 - **react-router-dom** for navigation
 - **React** Context API for state management
 - **tailwindcss** for UI components
- **Additional Tools:**
 - **nodemon** for automatic server restarts during development
 - **multer** for file uploads
 - **cors** for cross-origin resource sharing

Operating System

- **Development:** Windows 10/11, macOS, or Linux (Windows recommended)
- **Server Deployment:** Linux (Ubuntu or Windows recommended)

4. Hosting and Deployment Tools

- **Frontend Hosting:** Vercel, Netlify, or AWS Amplify (Vercel recommended)
- **Backend Hosting:** AWS EC2, Heroku, or DigitalOcean
- **Database Hosting:** MongoDB Atlas (preferred for scalability and ease of use)

System Design

The system design for the Online Learning Platform is structured to ensure scalability, efficiency, and a seamless user experience. Below are the components and design considerations:

1. Architecture

The Online Learning Platform follows a **three-tier architecture**:

1. Frontend (Client-Side):

- Built using **React.js** for a dynamic and responsive user interface.
- Handles user interactions, routing, and state management using Redux or React Context API.

2. Backend (Server-Side):

- Developed with **Node.js** and **Express.js** for RESTful API services.
- Manages business logic, authentication, and server-side operations.

3. Database:

- Uses **MongoDB** for flexible and efficient data storage.
- Schema design ensures relationships between users, courses, and progress data.

2. Database Design

2.1 Collections and Schemas

1. User Collection:

- **Fields:**
 - **userId:** Unique identifier for each user.
 - **name:** User's full name.
 - **email:** Email address (unique).
 - **password:** Encrypted password.
 - **role:** Defines the user type (student, instructor, admin).
 - **coursesEnrolled:** Array of enrolled course IDs (for students).
 - **coursesCreated:** Array of created course IDs (for instructors).

2. Course Collection:

- **Fields:**
 - **courseId:** Unique identifier for each course.

- **title:** Course title.
- **description:** Course description.
- **instructorId:** ID of the instructor who created the course.
- **studentsEnrolled:** Array of user IDs for enrolled students.
- **content:** Array of module IDs (each module containing lessons, videos, etc.).

3. Feedback Collection:

- **Fields:**
 - **feedbackId:** Unique identifier.
 - **courseId:** ID of the course.
 - **userId:** ID of the user providing feedback.
 - **rating:** Numerical rating (e.g., 1–5).

API Endpoints

Student Login:

bash

```
curl -X POST http://localhost:5000/api/auth/student/login -H "Content-Type: application/json" -d '{"email":"your-email@example.com","password":"YourPassword123!"}'
```

User Signup:

bash

```
curl -X POST http://localhost:5000/api/user/signup -H "Content-Type: application/json" -d '{"firstname":"John","lastname":"Doe","email":"john.doe@example.com","password":"Password123!"}'
```

Forgot Password:

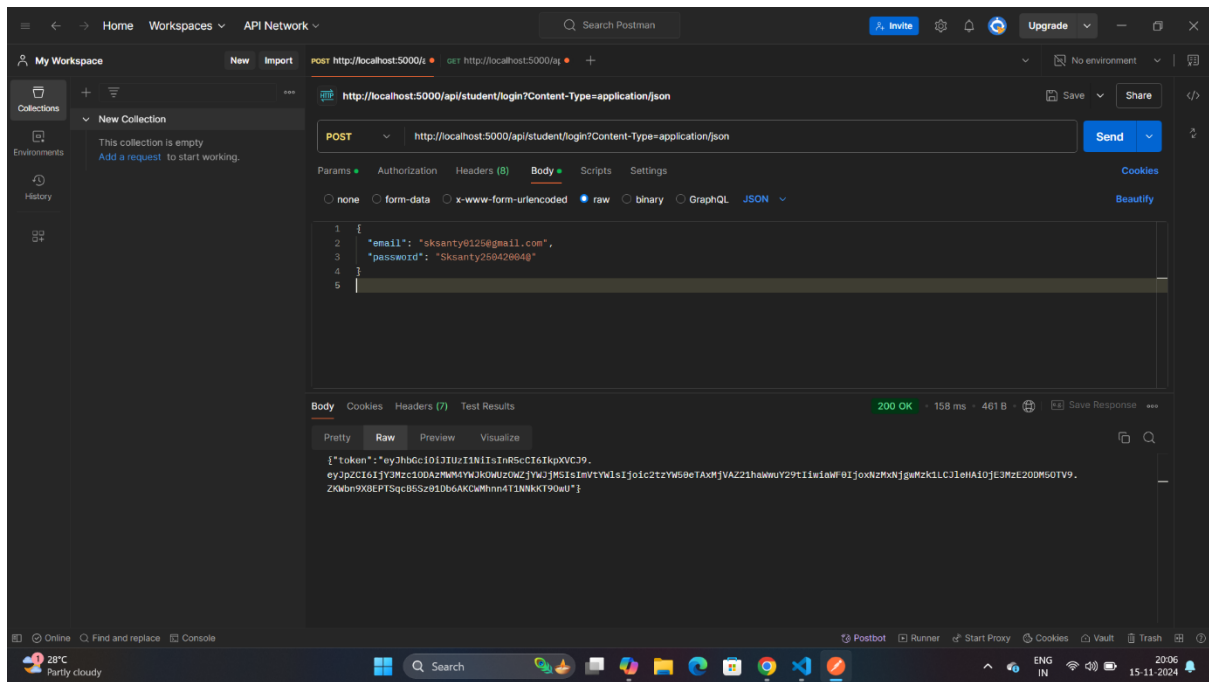
bash

```
curl -X POST http://localhost:5000/api/user/forgot-password -H "Content-Type: application/json" -d '{"email":"your-email@example.com"}'
```

Test Email:

bash

```
curl -X GET http://localhost:5000/test-email
```

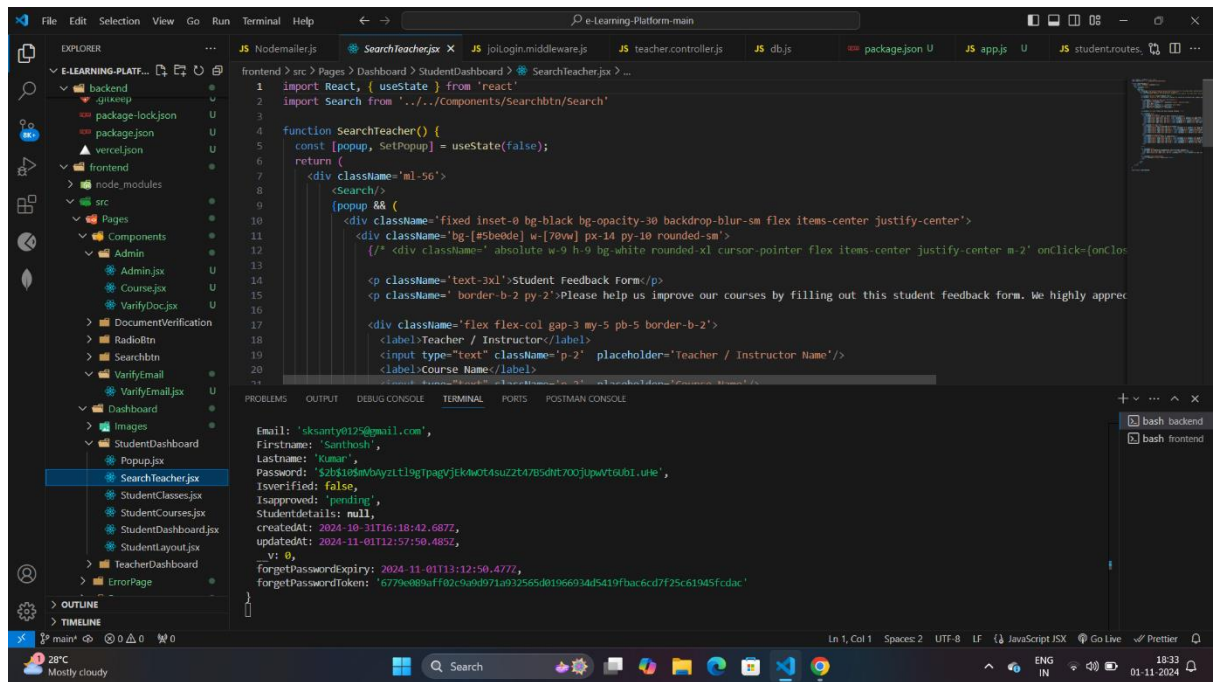
System Diagram

A simple flow:

1. **Frontend** sends HTTP requests to the **Backend** using RESTful APIs.
2. **Backend** interacts with the **Database** to fetch or update data.
3. **Database** returns the data, which is sent back to the frontend to render to the user.
4. **Authentication** is handled via tokens stored in cookies or local storage for secure access.

Security Features

- Passwords are hashed using **bcrypt** before storage.
- Authentication and authorization are enforced using **JWT**.
- CORS is configured to restrict API access.
- HTTPS is used for encrypted data transmission.



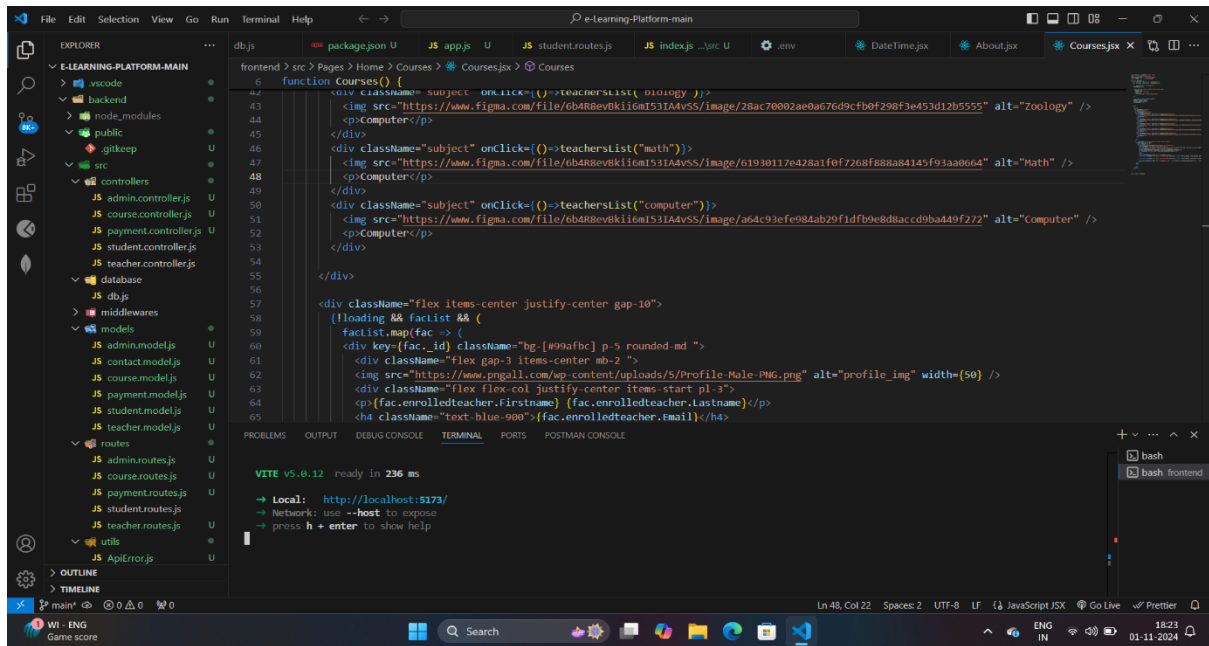
Implementation

1. Frontend Development

- **Technology Used:** React.js
 - Built using reusable components like Navbar, Dashboard, CourseCard, and CourseViewer.
 - Implemented routing with **React Router** for seamless navigation.
 - Used **React Context API** or **Redux** for state management to handle global states like user authentication and course data.
- **Features Implemented:**
 - **Responsive Design:** Ensured compatibility across devices using CSS frameworks like **TailwindCSS**.
 - **Dynamic Content Rendering:** Fetched course and user data from backend APIs and displayed it dynamically.
 - **Role-Based Views:** Rendered different layouts for students, instructors, and admins.

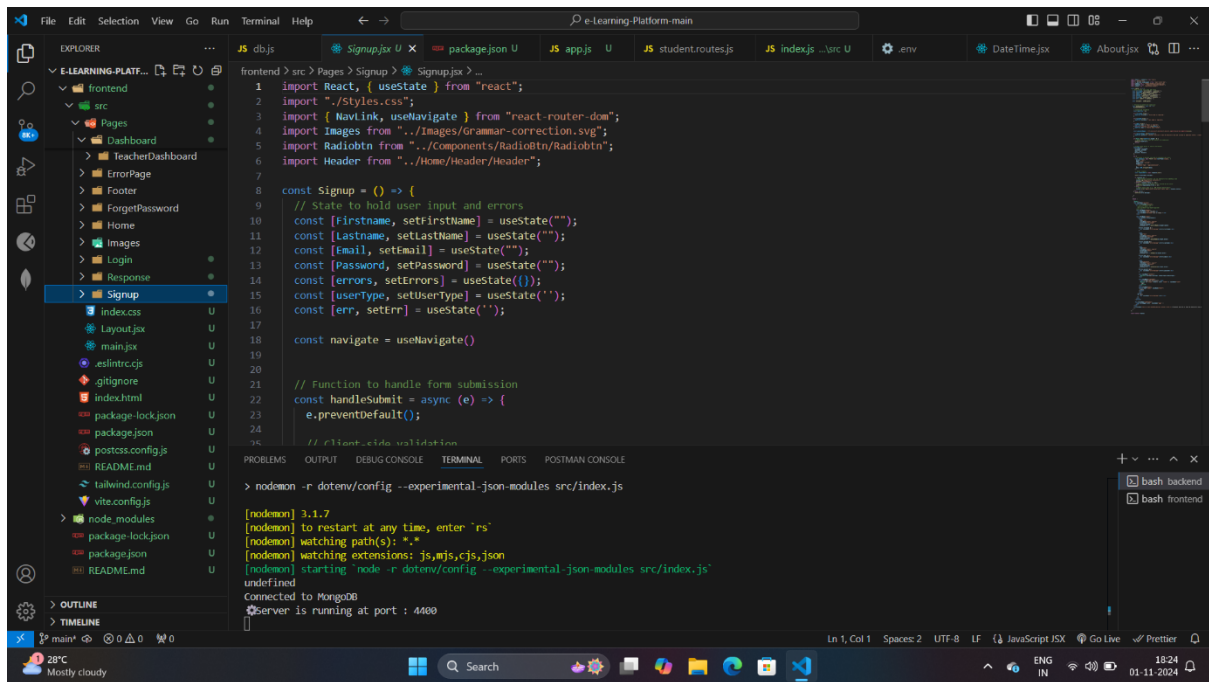
Key Components

- **Login and Registration:** Integrated forms to authenticate users.
- **Dashboard:** Displays user-specific information such as enrolled courses (for students) or created courses (for instructors).
- **Course Viewer:** Displays course content, progress bar, and navigation between modules.



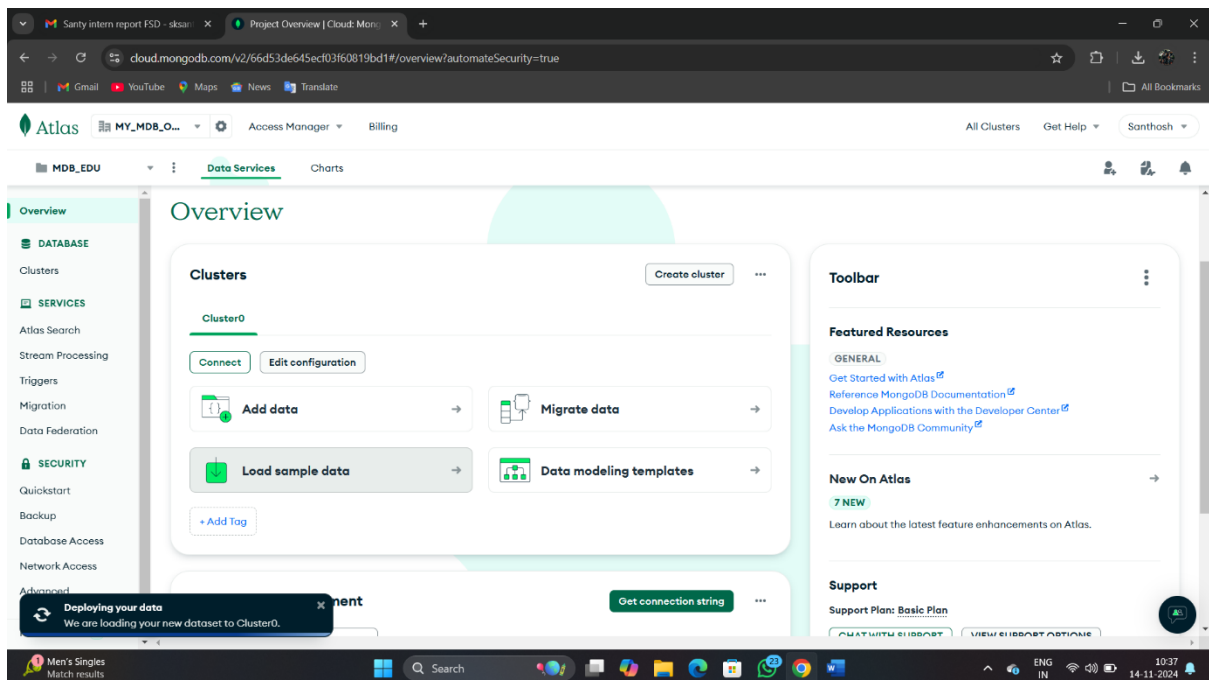
2. Backend Development

- **Technology Used:** Node.js with Express.js
 - RESTful APIs were created to handle client requests.
 - Middleware such as **Multer** was used for file uploads, and **JWT** for secure authentication.
- **Features Implemented:**
 - **Authentication and Authorization:** Implemented login and signup endpoints using JWT for token-based authentication.
 - **Course Management:** APIs for course creation, updating, deleting, and fetching.
 - **Progress Tracking:** APIs for updating and retrieving student progress.



3. Database Integration

- **Technology Used:** MongoDB with Mongoose ODM
 - Designed schemas for User, Course, and Progress collections.
 - Optimized queries using indexing for faster data retrieval.
- **Features Implemented:**
 - Stored user details, course data, and progress information.
 - Enforced data validation at the schema level to ensure data integrity.



Features

The Online Learning Platform includes the following core features:

1. User Authentication

- Secure login and registration system using JWT.
- Role-based access control for students, instructors, and administrators.

2. Course Management

- **For Instructors:**
 - Create and update courses.
 - View enrolled students and their progress.
- **For Students:**
 - Browse available courses.
 - Enroll in courses.
 - Access course materials and complete modules.

3. Progress Tracking

- Real-time updates on the student's course completion progress.
- Display progress as a percentage or through a visual progress bar.

4. Feedback Mechanism

- Students can provide ratings and comments on completed courses.
- Instructors can review feedback to improve their courses.

5. Responsive and Interactive Design

- Platform is fully responsive, ensuring compatibility with desktops, tablets, and mobile devices.
- Dynamic content rendering based on the user role and actions.

6. Admin Dashboard

- Manage platform users (add/edit/remove).
- Monitor platform-wide activities such as new course creation and user enrollments.

7. Secure Platform

- All sensitive data (e.g., passwords) is encrypted before storage.

Results

1. Functional Achievements

- **User Authentication and Role Management:**
 - Secure and role-based access control for students, instructors, and administrators was implemented successfully using JSON Web Tokens (JWT).
 - Users can register, log in, and access their personalized dashboards based on their roles.
- **Course Management System:**
 - Instructors can create, edit, and delete courses, upload multimedia content, and monitor enrolled students.
 - Students can browse available courses, enroll in them, and access course materials.
- **Feedback Mechanism:**
 - Students can provide feedback and ratings for courses.
 - Instructors can review and respond to the feedback to enhance course quality.

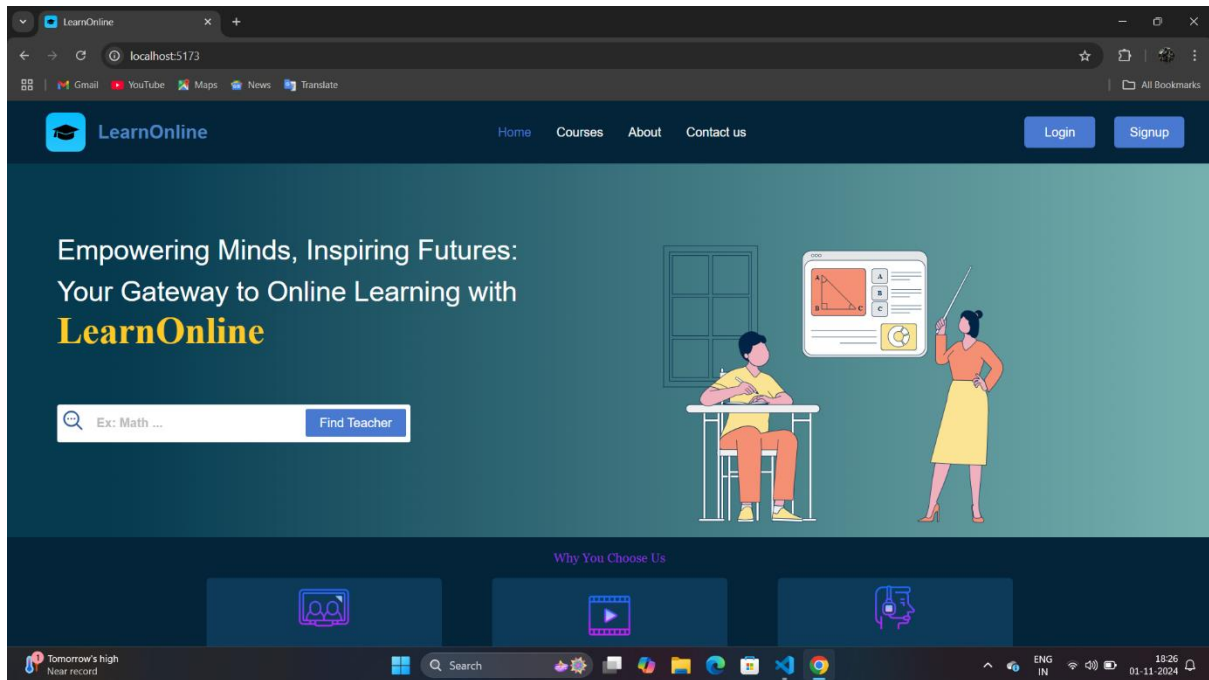
2. Performance Metrics

- **Responsiveness:**
 - The platform was tested across multiple devices (desktop, tablet, and mobile), ensuring a seamless and responsive user experience.
- **Scalability:**
 - The use of MongoDB as the database and Express.js for backend services ensures that the platform can handle increased traffic and data as the user base grows.
- **Speed and Optimization:**
 - Optimized API performance using indexing in MongoDB and caching mechanisms for frequently accessed data.
 - Ensured fast load times for multimedia content using efficient file handling and compression.

User Interface

- The platform has a clean, modern, and user-friendly interface designed using React.js and styled with CSS frameworks like TailwindCSS or Material-UI.
- Role-based dashboards provide personalized views for different users:
 - **Students:** View enrolled courses and track progress.

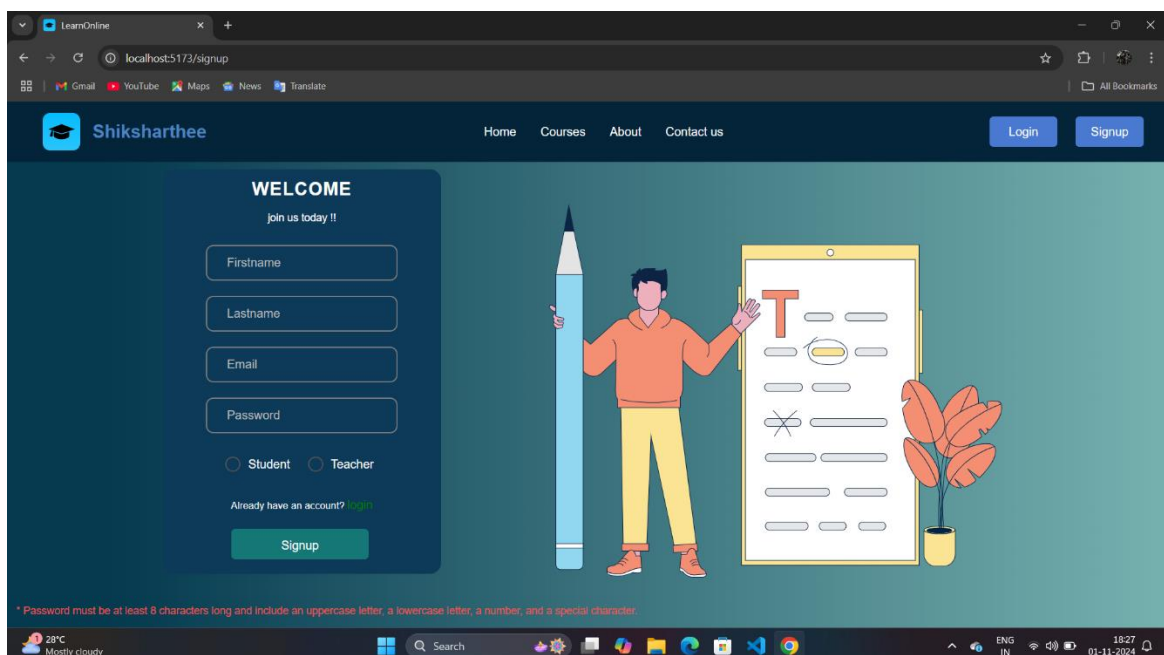
- **Teachers:** Manage courses and monitor student engagement.
- **Admins:** Oversee user activities and platform management.

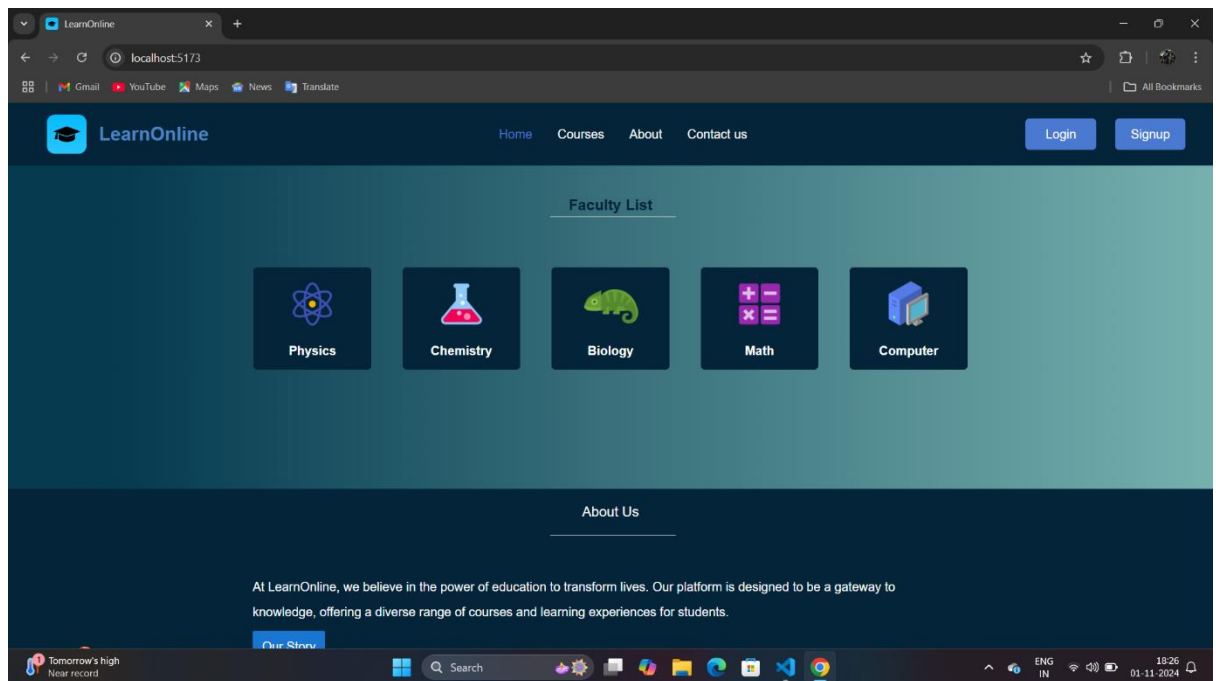
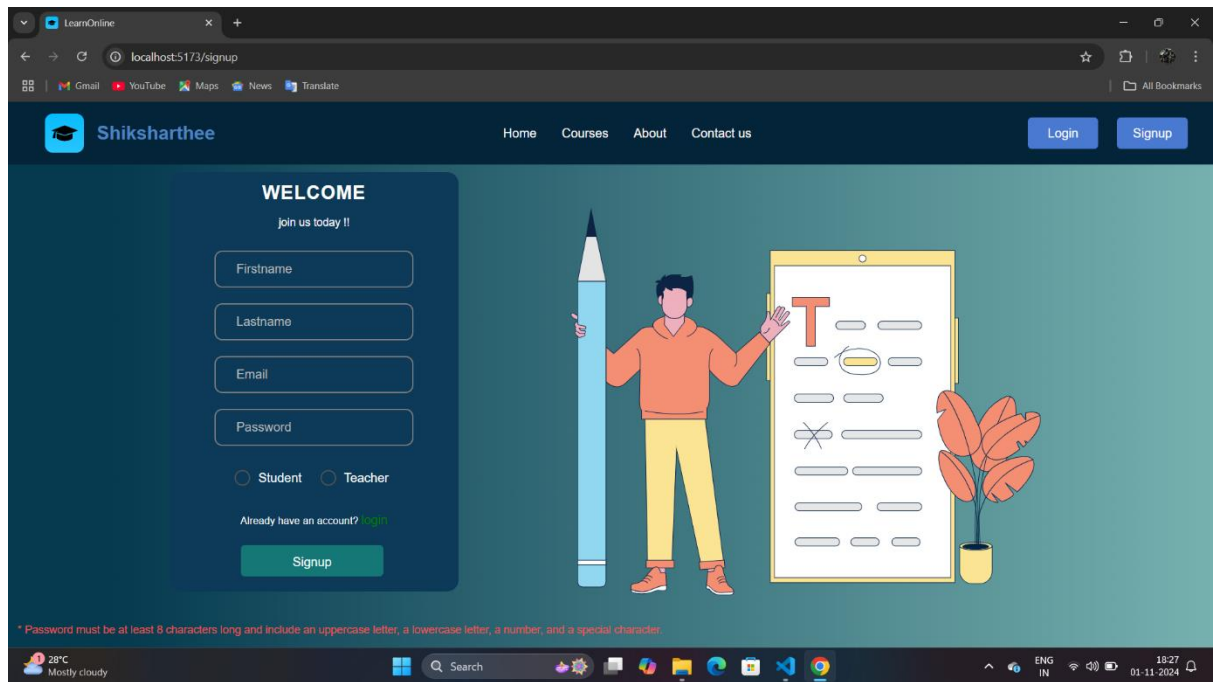


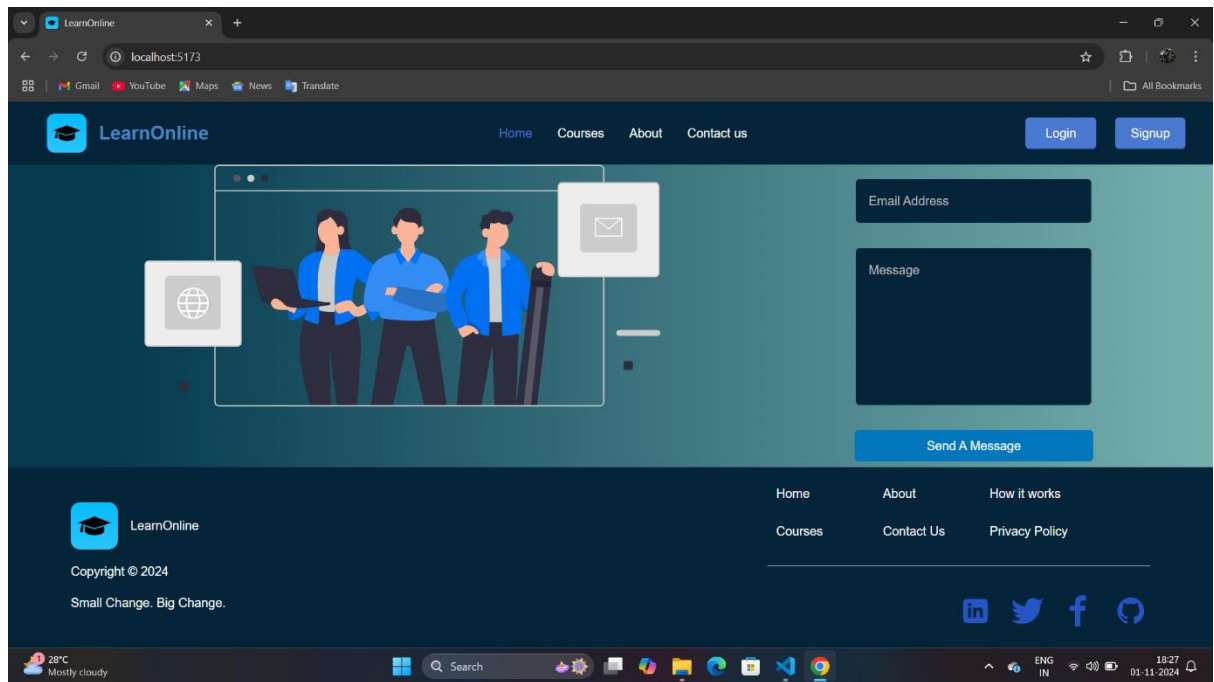
5. Screenshots and Visual Demonstrations

The platform was visually tested with the following results:

- **Login and Registration:** Successful authentication with validation for incorrect inputs.
- **Dashboard:** Accurate display of user-specific data such as enrolled courses or created courses.
- **Course Viewer:** Smooth navigation through course content.

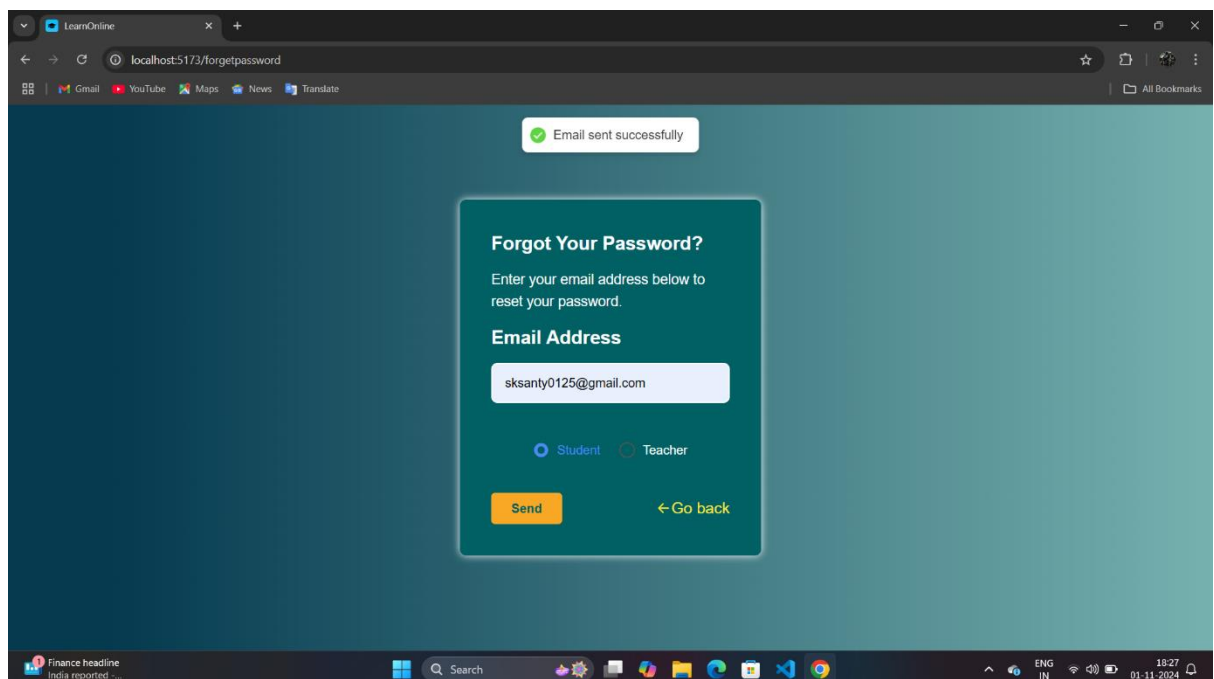






6. Challenges Overcome

- **Handling Large Files:** Implemented efficient file storage and retrieval using Multer and cloud storage integration.
- **State Management:** Used React Context API or Redux for effective management of global states, such as user authentication and course data.
- **API Security:** Enforced role-based access control to prevent unauthorized data access.



7. Future Scope

- **Enhanced Features:** Integration of AI-based course recommendations and gamification elements to boost user engagement.
- **Mobile Application:** Development of a mobile app version to expand accessibility.
- **Live Classes:** Incorporation of real-time video streaming for live sessions.

Challenges and Solutions

Challenge: Ensuring Secure Authentication

- **Problem:** Protecting user credentials and sensitive data was a critical challenge.
- **Solution:**
 - Used **bcrypt** to hash passwords before storage.
 - Implemented **JWT-based authentication** to secure APIs and manage session-based access control.

Challenge: Role-Based Access Control

- **Problem:** Preventing unauthorized users from accessing restricted data or features.
- **Solution:**
 - Implemented middleware to validate user roles and restrict access to protected routes based on roles (student, instructor, admin).

Challenge: Responsive Design

- **Problem:** Ensuring the platform worked seamlessly across multiple devices.
- **Solution:**
 - Used CSS frameworks like **TailwindCSS** and **Media Queries** to create a responsive UI.
 - Tested the platform on various screen sizes for consistency.

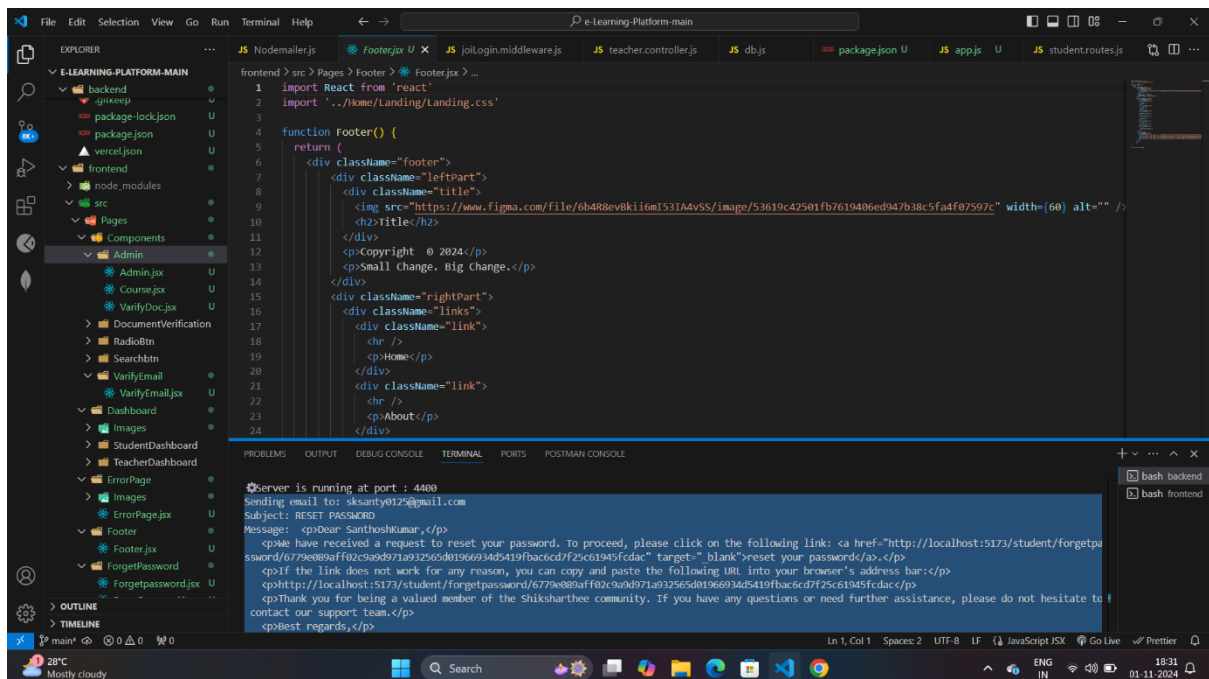
Conclusion

The Online Learning Platform project successfully delivered a scalable, efficient, and feature-rich solution for e-learning. Leveraging the MERN stack, the platform provides a dynamic interface for students, instructors, and administrators while ensuring secure data handling and seamless performance.

Key accomplishments include:

- Secure role-based authentication and authorization.
- Comprehensive course management and progress tracking.
- A responsive, user-friendly design adaptable to various devices.

This project lays the groundwork for future enhancements, such as live class integration, AI-based recommendations, and mobile app development. It demonstrates the potential of modern web technologies to transform traditional education into a more accessible and engaging experience.



References

1. Official Documentation:

- React.js: <https://reactjs.org/docs/getting-started.html>
- Node.js: <https://nodejs.org/en/docs/>
- MongoDB: <https://www.mongodb.com/docs/>

2. Tutorials and Guides:

- "Full-Stack Development with MERN" by FreeCodeCamp: <https://www.freecodecamp.org/>
- <https://github.com/>

3. Articles:

- "Building Scalable Web Applications Using the MERN Stack," Medium.
- "Implementing JWT Authentication in MERN Applications," Dev.to.

4. Tools and Libraries:

- Express.js: <https://expressjs.com/>
- TailwindCSS: <https://tailwindcss.com/>
- Material-UI: <https://mui.com/>

5. Cloud Services:

- MongoDB Atlas: <https://www.mongodb.com/cloud/atlas>