






 ENTER CONTENT 

Your URL

☐ OFF Statistics and Editability

 SET COLORS 

 ADD LOGO IMAGE 

 CUSTOMIZE DESIGN 



Low Quality 2000 x 2000 Px High Quality

Create QR Code Download PNG

[.SVG](#) [.PDF*](#) [.EPS*](#)

* no support for color gradients

The created static QR code is 100% free but if you need **scan statistics**, **flexible editability** and **more features** then have a look at our **QR Code Generator** for professionals.

Upload MP3, PDF or any file you wish to your QR Code.

QR Code Templates

GET MORE

The professional **QR Code Management** platform to create, track and edit all your QR codes in one place.



Dynamic QR Codes

Edit and change your QR codes anytime.




Scan Statistics

Track your QR codes and get insights about scans.




Bulk Creation and Editing

Create and edit many QR codes in no time.



Campaign Folders

Structure and organize your QR codes in campaign folders.



More Design Options

Create transparent QR codes and reusable design templates.

Get Started Now

GET STARTED

Create your custom QR Code with Logo

1

Set QR Content

Select a content type at the top for your QR code (URL, Text, Email...). After selecting your type you will see all available options. Enter all fields that should appear when scanning your QR code. Make sure everything you enter is correct because you can't change the content once your QR code is printed.

2

Customize Design

You want your QR code to look unique? Set a custom color and replace the standard shapes of your QR code. The corner elements and the body can be customized individually. Add a logo to your QR code. Select it from the gallery or upload your own logo image. You can also start with one of the templates from the template gallery.

3

Generate QR Code

Set the pixel resolution of your QR code with the slider. Click the "Create QR Code"-button to see your qr code preview. Please make sure your QR code is working correctly by scanning the preview with your QR Code scanner. Use a high resolution setting if you want to get a png code with print quality.

4

Download Image

Now you can download the image files for your QR code as **.png** or **.svg**, **.pdf**, **.eps** vector graphic. If you want a vector format with the complete design please choose .svg. SVG is working in software like Adobe Illustrator or Inkscape. The logo and design settings currently only work for .png and .svg files.

ABOUT

The Free QR Code Generator for High Quality QR Codes

QRCode Monkey is one of the most popular free online qr code generators with millions of already created QR codes. The high resolution of the QR codes and the powerful design options make it one of the best free QR code generators on the web that can be used for commercial and print purposes.



Endless lifetime with unlimited scans

QRCode Monkey also has no limitations. All generated QR codes will work forever, do not expire and have no scanning limits like you see at other commercial QR code generators. The created QR codes are static so the only limitation is that you can't edit the QR code again.

QR Codes with Logo

Put a custom brand on your QR code. With QRCode Monkey it is very simple and straightforward to add a logo to your QR Code. The QR codes are still readable. Every QR code can have an error correction up to 30%. This means 30% of the QR code (excluding the corner elements) can be removed and the QR code is still working. We can put a logo image on the QR code that covers up to 30%.

Custom Design and Colors

Make your QR code look really unique with our design and color options. You can customize the shape and form of the corner elements and the body of the QR code. You can also set your own colors for all QR code elements. Add a gradient color to the QR code body and make it really stand out. Attractive QR codes can increase the amount of scans.

High resolution QR Codes for Print

QRCode Monkey offers print quality QR codes with high resolutions. When creating your QR code set the pixel size to the highest resolution to create .png files in print quality. You can also download vector formats like .svg, .eps, .pdf for best possible quality. We recommend the .svg format because it includes all design settings and gives you the perfect print format that can be used with most vector graphic software.

QR Code Vector Formats

Most free QR code makers only allow creating QR codes in low resolutions and do not offer vector formats. Use the offered vector formats to print QR Codes in huge resolutions without losing quality. We recommend the .svg format for further editing. The offered .pdf and .eps formats only support classic QR codes without the design and logo options.

Free for commercial usage

All generated QR Codes are 100% free and can be used for whatever you want. This includes all commercial purposes.

FREQUENTLY ASKED QUESTIONS

What is a QR code?

QR code stands for **Quick Response Code** and is barcode type that was invented by [Denso Wave](#) in 1994. Get more information at [Wikipedia](#).

Can I use the generated QR Codes for commercial purposes?

Yes, all QR codes you created with this QR generator are free and can be used for whatever you want.

Are the created qr codes expiring?

They do not expire and will work forever! QR Codes created with QRCode Monkey are static and do not stop working after a certain time. You just can't edit the content of the QR Codes again.

Is there a scan limit for the QR codes?

There is no limit and the created QR code will work forever. Scan it is many times as you wish!

Is QRCode Monkey saving my data?

We do not save or reuse your data in any form. We cache your qr code image files for 24h on our server to optimize the performance of QRCode Monkey.

Why is my vCard QR code not showing the correct fields?

Not all QR code scanners follow the official vCard standard which results in mixed up contact fields. Please try another QR code scanner app for better results.

My QR code is not working, what can I do?

There are many reasons why a QR code is not working correctly. At first check your entered data. Sometimes there are little typos in your URL that break your QR code. Some QR codes (like vCard) contain a lot of data. Try reducing the data you entered for your QR code when possible. This can make it easier for QR code scanner apps to read your code. Try to remove the logo in your QR code and check if this helps. Also make sure that there is enough contrast between the background and foreground of the QR code. The foreground should always be darker than the background. Here is an article about [reasons why your QR codes are not working](#).

Does QRCode Monkey work in all browsers?

QRCode Monkey needs a modern HTML5 capable browser and is officially supporting Chrome, Firefox, Safari, Edge and Internet Explorer 11.