

4

3

2

1

F

F

E

E

D

D

C

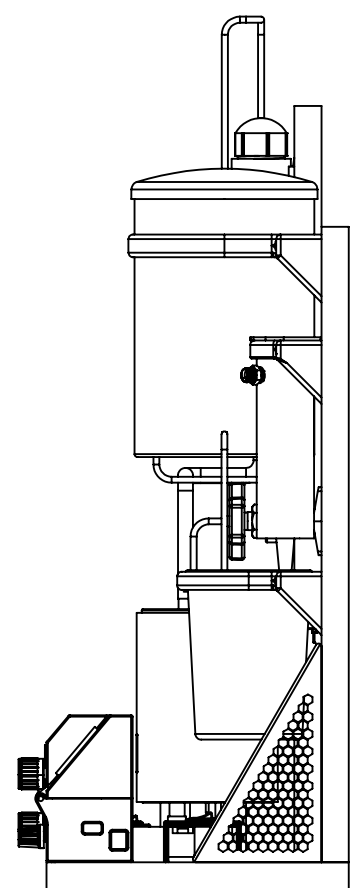
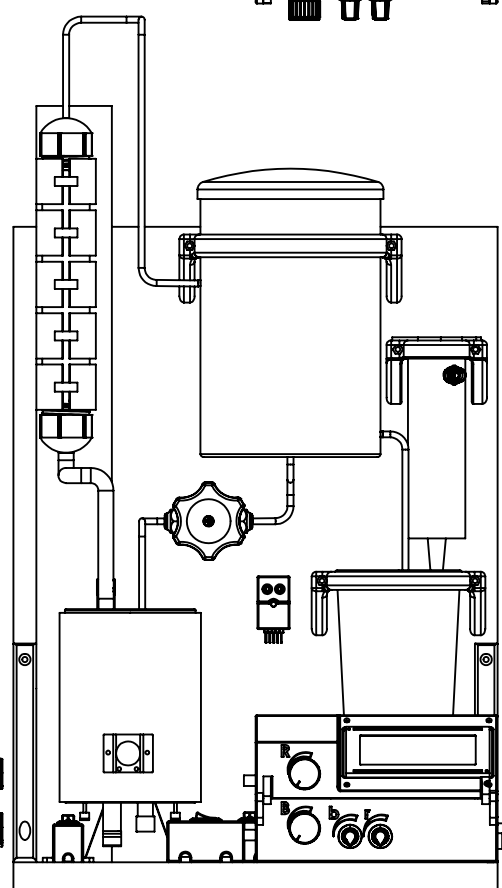
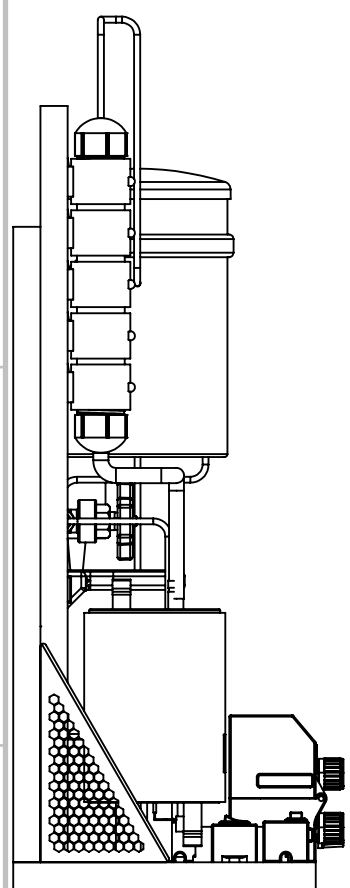
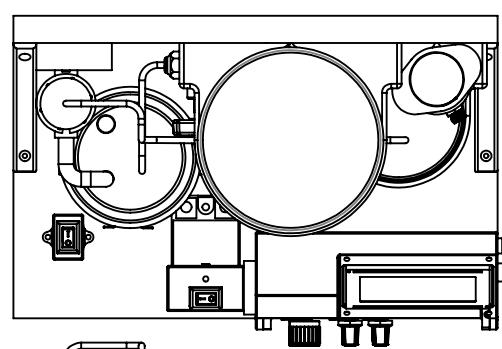
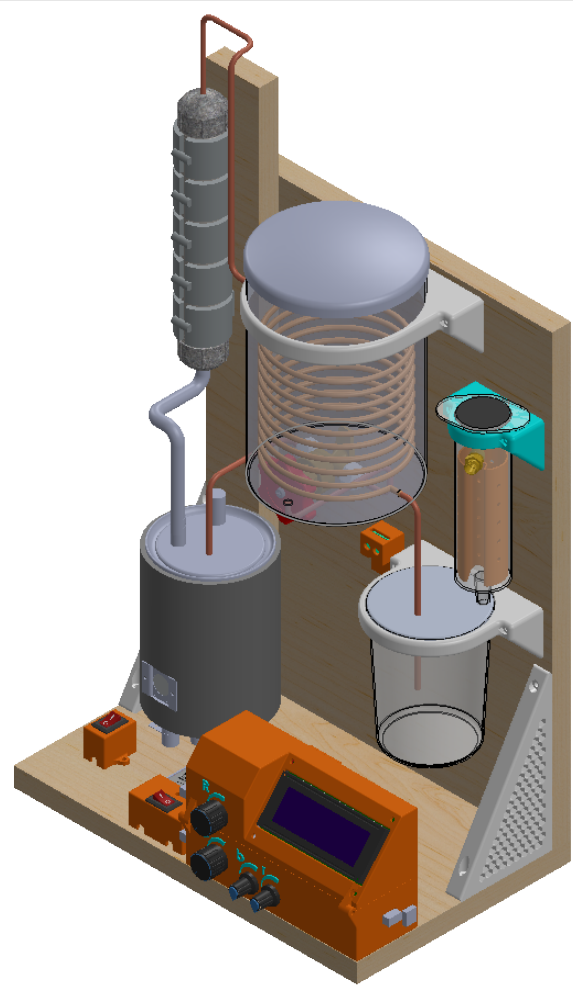
C

B

B

A

A



MATERIAL:	DWG NO. [full assembly]	A4
WEIGHT:	SCALE:1:5	SHEET 1 OF 3

4

3

2

1

4

3

2

1

F

F

E

E

D

D

C

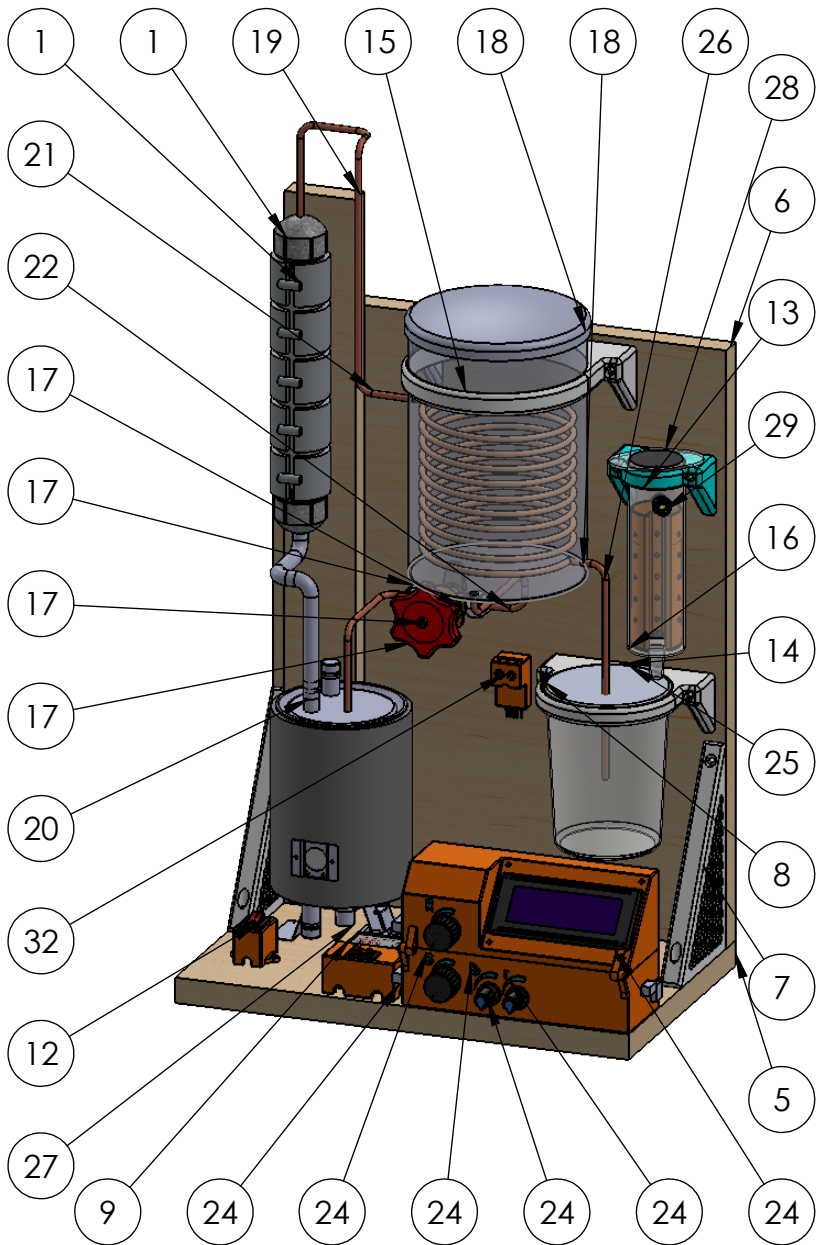
C

B

B

A

A



ITEM NO.	PART NUMBER	QTY.
1	[reaktor asm	1
2	[filler tank	1
3	reaktor out pipe	1
4	Boiler V1	1
5	Base Kayu Bawah	1
6	Base Kayu Belakang	1
7	Base Stiffener	2
8	separator tank v0.1	1
9	SolidStateRelay_SSR-25DA	2
10	Relay Cover	2
11	Switch Cover	1
12	rocker switch semih	3
13	Syringe Bracket	1
14	Liquid separator Bracket	1
15	Tank Idle Bracket	1
16	Syringe 120ml	1
17	hand valve.stp	1
18	[idle tank	1
19	Base Kayu Belakang Reaktor	1
20	Pipa Reaktor	1
21	Pipa Reaktor - 1	1
22	Pipa Reaktor - 2	1
23	Pipa Reaktor - 3	1
24	[asm Box Kontrol V3	1
25	separator tank v0.1 lid	1
26	Pipa Reaktor - 4	1
27	lid	3
28	lid 1	1
29	male_npt_connector_body.stp-male_npt_connector_body.stp1	1
30	Desikan holder - v1	1
31	MAX6675 K type thermokoppel PCBA, header angle top v2.stp	1
32	max6675 Cover	1

4

3

2

1

4

3

2

1

F

F

E

E

D

D

C

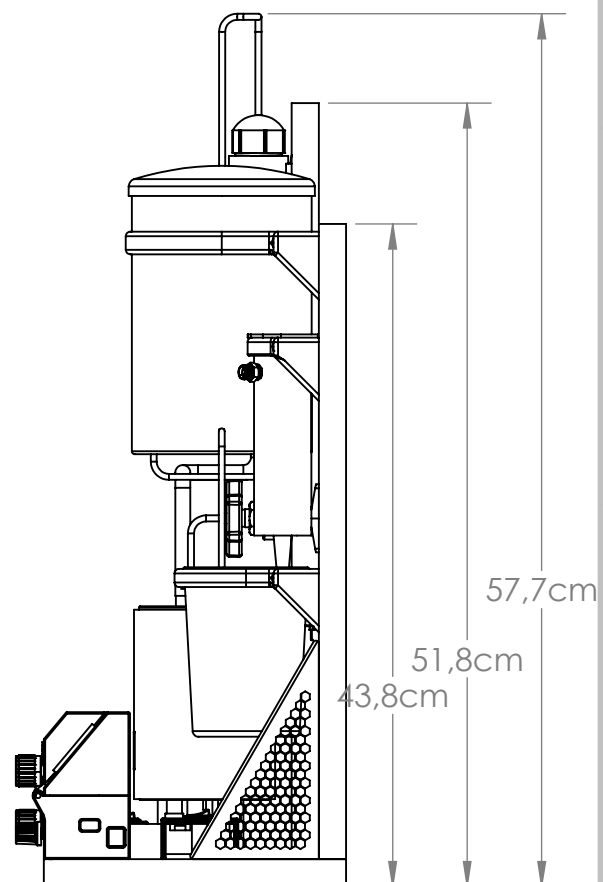
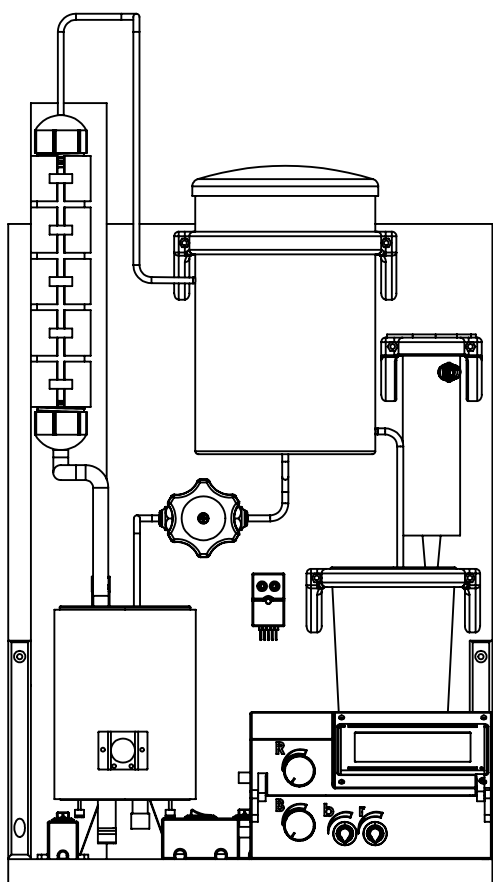
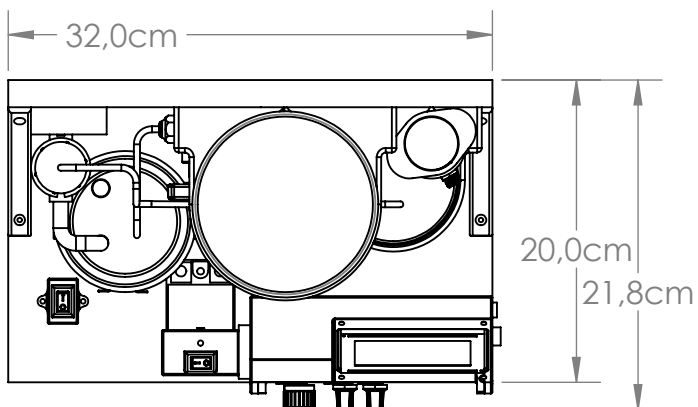
C

B

B

A

A



MATERIAL:	DWG NO.	[full assembly]	A4
WEIGHT:	SCALE:1:5		

4

3

2

1