



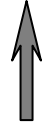
How to interpret this student growth & achievement report



MCT2
Scale Score



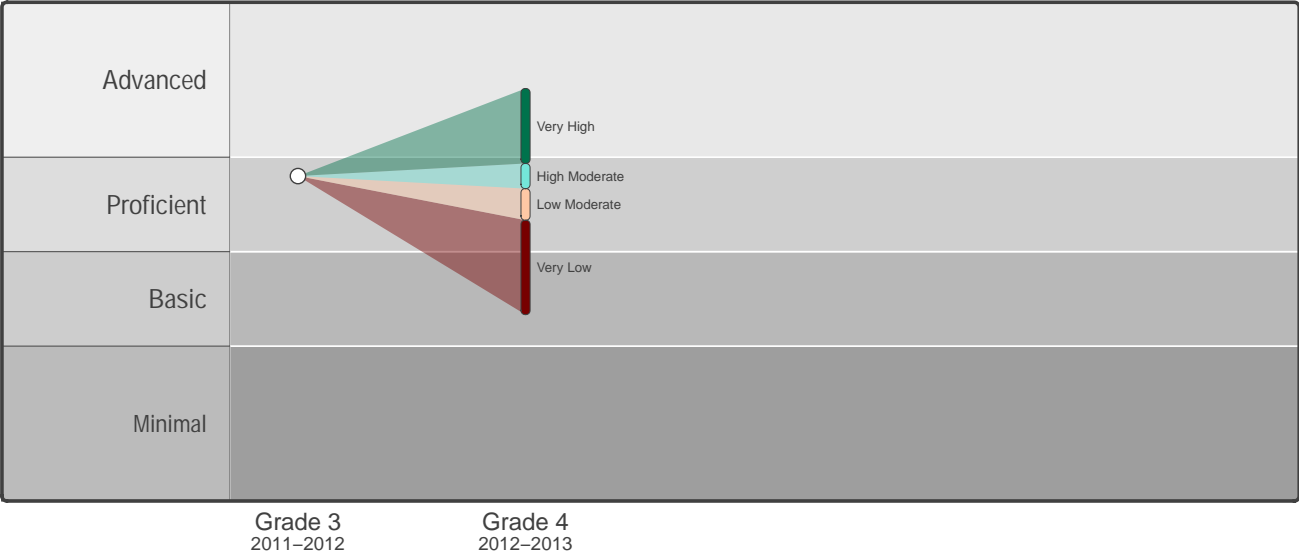
MCT2
Achievement
Levels



Student
Growth
Percentile


Suggested Uses

- Review past growth to assess student academic progress toward MCT2 achievement goals.
- Develop remediation or enrichment plans based on rate of growth needed to reach higher MCT2 achievement levels.
- Identify the rate of progress needed in order to reach or maintain proficient status on the MCT2 next year.



Math

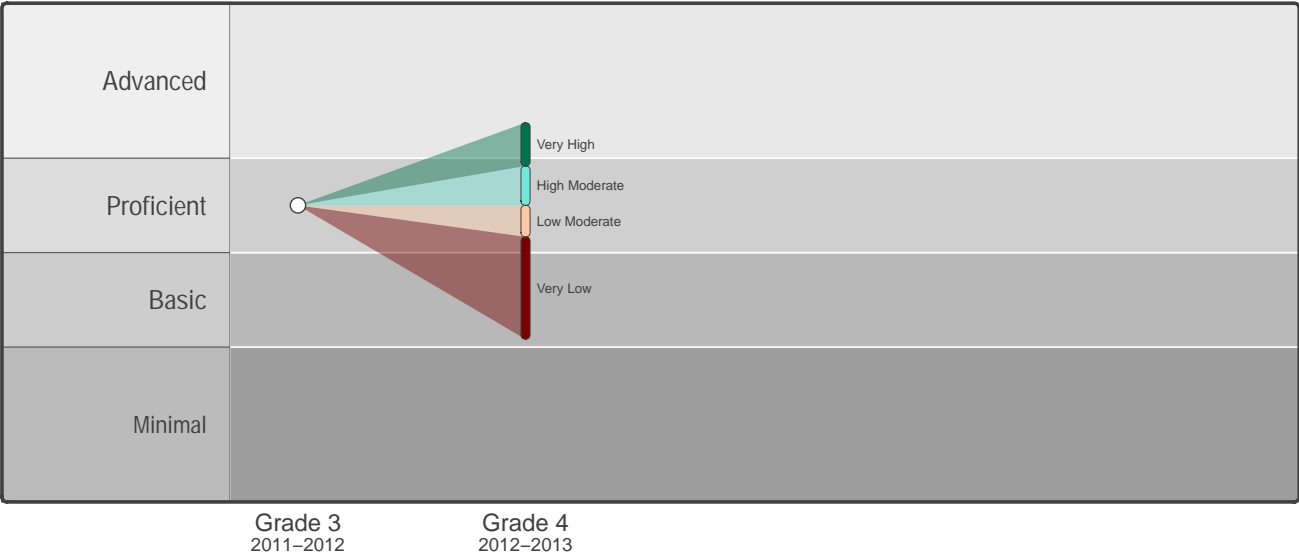
Achievement



MCT2 Math
Scale Score


Growth

Level	Percentiles
Very High	75th – 99th
High Moderate	50th – 74th
Low Moderate	25th – 49th
Very Low	1st – 24th



Reading

Achievement



MCT2 Reading
Scale Score

Growth

Level	Percentiles
Very High	75th – 99th
High Moderate	50th – 74th
Low Moderate	25th – 49th
Very Low	1st – 24th

Scale Score	156	Achievement
Achievement Level	Proficient	
Growth Percentile		Growth
Growth Level		