

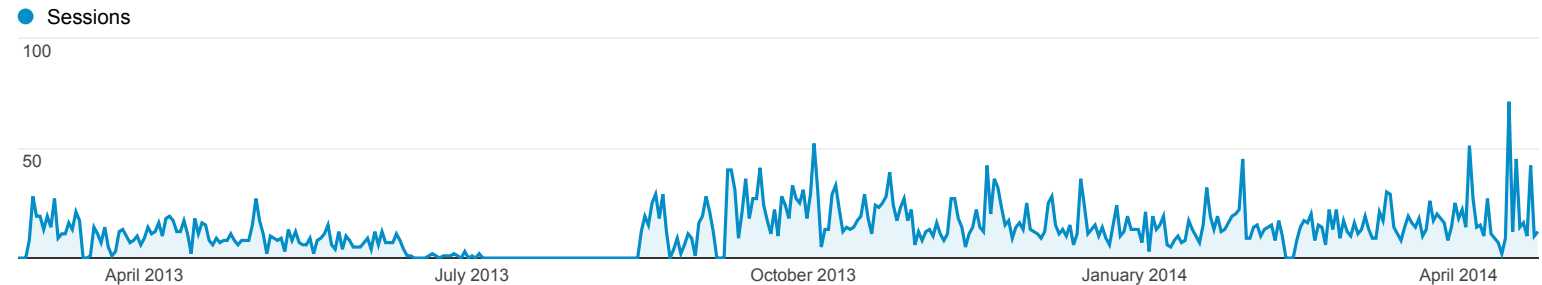
Language

Feb 25, 2013 - Apr 23, 2014

All Sessions
100.00%

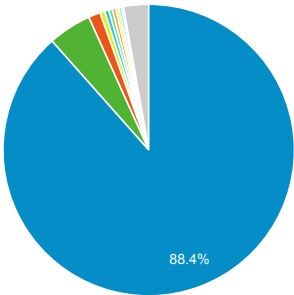
Explorer

































Summary



Language	Sessions	Sessions
	5,315 % of Total: 100.00% (5,315)	5,315 % of Total: 100.00% (5,315)
1. en-us	4,701	88.45%
2. en-gb	255	4.80%
3. en	70	1.32%
4. zh-cn	28	0.53%
5. ar	25	0.47%
6. en-in	21	0.40%
7. es	20	0.38%
8. pt-br	19	0.36%
9. ru	16	0.30%
10. ko	12	0.23%
11. fr	11	0.21%
12. it	11	0.21%
13. it-it	11	0.21%
14. zh-tw	11	0.21%
15. tr	10	0.19%
16. es-es	9	0.17%
17. tr-tr	8	0.15%
18. de-de	7	0.13%
19. c	4	0.08%
20. de	4	0.08%
21. el	3	0.06%
22. hu	3	0.06%
23. nl	3	0.06%
24. pl	3	0.06%
25. ru-ru	3	0.06%

Contribution to total: Sessions



26.	 sk	3	0.06%
27.	 ar-sa	2	0.04%
28.	 el-gr	2	0.04%
29.	 es-419	2	0.04%
30.	 fi-fi	2	0.04%
31.	 fr-fr	2	0.04%
32.	 hu-hu	2	0.04%
33.	 id	2	0.04%
34.	 ko-kr	2	0.04%
35.	 nl-nl	2	0.04%
36.	 sk-sk	2	0.04%
37.	 sv	2	0.04%
38.	 uk	2	0.04%
39.	 vi	2	0.04%
40.	 bg	1	0.02%
41.	 en-ie	1	0.02%
42.	 en-my	1	0.02%
43.	 es-ar	1	0.02%
44.	 es-cl	1	0.02%
45.	 fa-ir	1	0.02%
46.	 fi	1	0.02%
47.	 he	1	0.02%
48.	 hi	1	0.02%
49.	 hr	1	0.02%
50.	 ja	1	0.02%
51.	 ja-jp	1	0.02%
52.	 mr	1	0.02%
53.	 pt-pt	1	0.02%
54.	 sl	1	0.02%
55.	 sv-se	1	0.02%
56.	 vi-vn	1	0.02%
57.	 zh-hk	1	0.02%

Rows 1 - 57 of 57