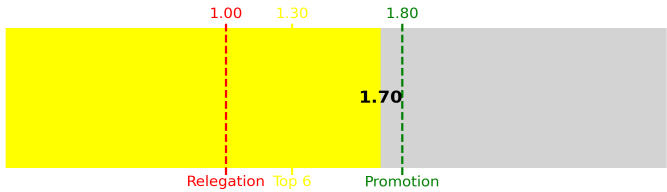


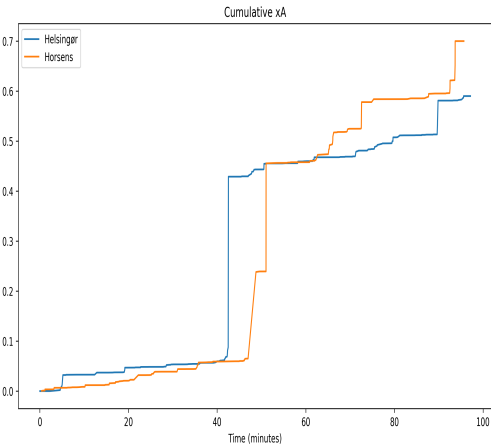
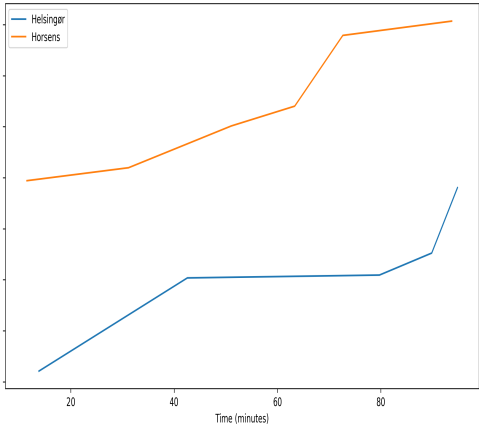
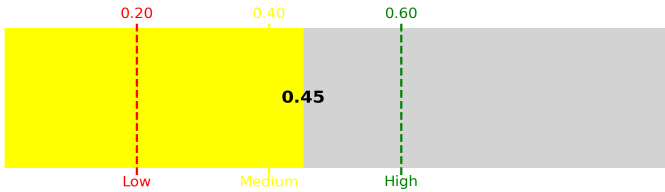
Match Report: Helsingør vs Horsens 2023-11-24



Expected Points



Win Probability



Summary

Team	xA	xG	Territorial possession
Horsens	0.70	1.41	17.40
Helsingør	0.59	0.76	34.01

Position Report: balanced_central_defender

playerName	minsPlayed	Defending	Possession value added	Passing	Total score
O. Stanisic	89	5.6	9	7.2	7.27
A. Ludwig	90	5.2	6	5.6	5.6
S. Reese	90	3.8	2	2.6	2.8

Position Report: Fullbacks

playerName	minsPlayed	Defending_	Passing_	Chance_creation	Possession_value_added	Total score
------------	------------	------------	----------	-----------------	------------------------	-------------

Position Report: Number 6

playerName	minsPlayed	Defending_	Passing_	Progressive_ball_movement	Possession_value_added	Total score
M. Larsen	55	9	3	8	10	7.5
H. Toftegaard	90	4	3	2	2	2.75

Position Report: Number 8

playerName	minsPlayed	Defending_	Passing_	Progressive_ball_movement	Possession_value	Total score
M. Larsen	55	8	2	8	10	7.25
H. Toftegaard	90	3	4	3	2	2.88

Position Report: Number 10

playerName	minsPlayed	Passing_	Chance_creation	Goalscoring_	Possession_value	Total score
------------	------------	----------	-----------------	--------------	------------------	-------------

Position Report: Winger

playerName	minsPlayed	Passing_	Chance_creation	Goalscoring_	Possession_value	Total score
M. Larsen	55	3	9	1	10	6.38
E. Just	87	3	6	4	9	6.08
J. Ankersen	90	6	6	7	5	6.0
H. Toftegaard	90	5	2	3	2	2.54
A. Ekeroth	90	4	3	1	2	2.15
M. Opondo	55	2	3	1	1	1.69

Position Report: Classic striker

playerName	minsPlayed	Linkup play	Chance creation	Goalscoring	Possession value	Total score
E. Just	87	6	5	3	9	5.75
F. Heiselberg	55	3	2	2	3	2.5
M. Opondo	55	2	1	1	1	1.25