

[Description](#)

[Intended User](#)

[Features](#)

[User Interface Mocks](#)

[Screen 1](#)

[Screen 2](#)

[Key Considerations](#)

[How will your app handle data persistence?](#)

[Describe any corner cases in the UX.](#)

[Describe any libraries you'll be using and share your reasoning for including them.](#)

[Next Steps: Required Tasks](#)

[Task 1: Project Setup](#)

[Task 2: Implement UI for Each Activity and Fragment](#)

[Task 3: Your Next Task](#)

[Task 4: Your Next Task](#)

[Task 5: Your Next Task](#)

GitHub Username: Sean-Holcomb

Goal Getter

Description

Goal Getter is designed to help you define your success, and then assist you in taking the small steps you need to make to get to your big goal. For the next week, month or year, Goal Getter stays with you as a personal coach to help you reach your fitness, financial, career or personal goals.

Intended User

Intended users are people who have issues with procrastination and time management, but want to accomplish big things. This could be someone from any demographic, but likely young adults 18-25 would find it the most appealing and useful.

Features

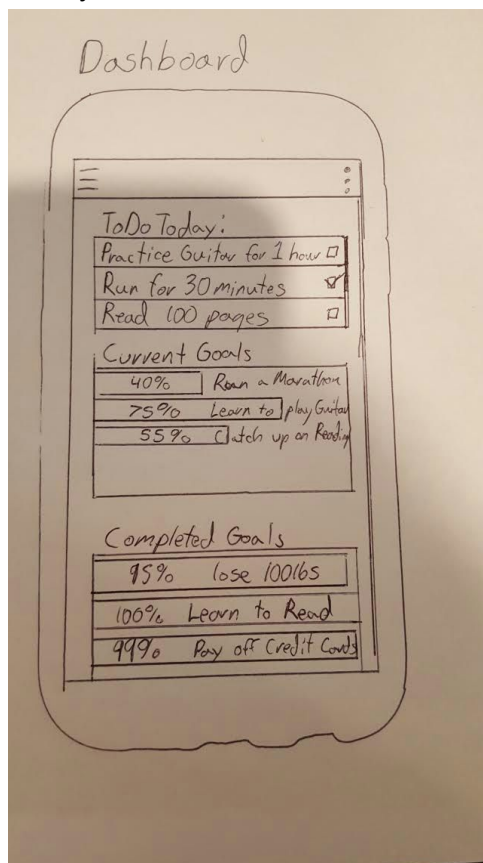
- Walks user through goal setting and sets intermediary steps

- Can forward due dates on goal milestones to google calendar
- Reminds user to keep at it with TODO widgets and notifications
- Allows you to adjust goals to match changing situations.
- Offers advice and techniques on time management

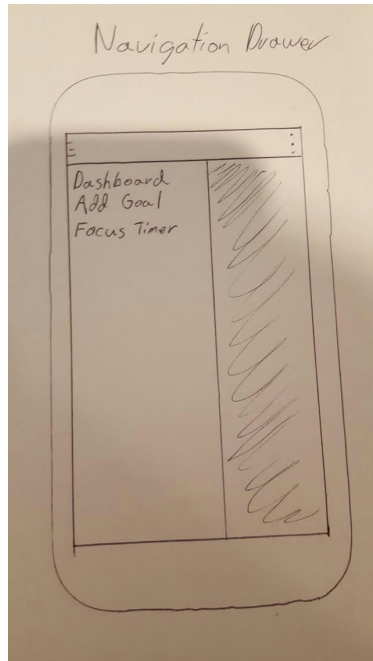
User Interface Mocks

These can be created by hand (take a photo of your drawings and insert them in this flow), or using a program like Photoshop or Balsamiq.

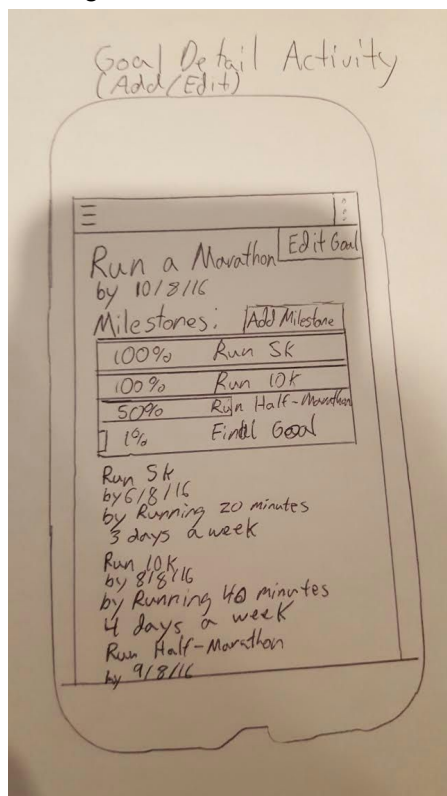
Dashboard/Main Activity of app. Shows information about tasks to do today along with current and past goals. From this screen you can Navigate to Goal detail screen by clicking on them in their graph. You also can check of items on your ToDo list. The widget will be the todo list of this activity



Navigation Bar Allows user to move around activities in the app

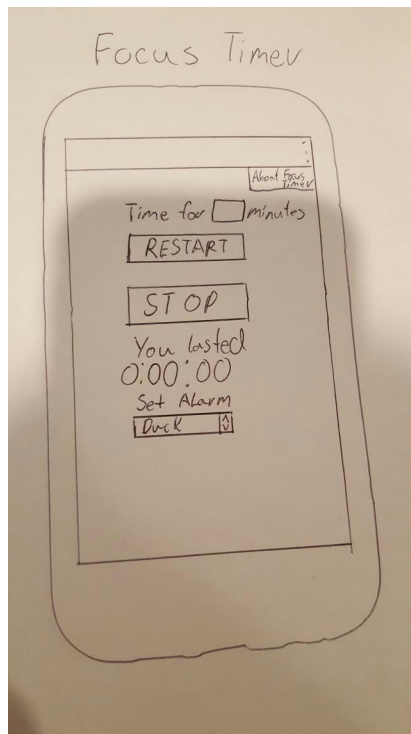


Goal Detail Activity gives specific information about a goal and its millstones. This is where you edit a goal and the user is taken to an empty version when they add a new goal.



Focus Timer is a tool to help the user stay focused on a task at hand. They set a short amount of time (15-30 minutes) to stay on task and they attempt to work at that task until the alarm goes

off. If they get distracted at all they have to hit the stop button and their time is displayed at the bottom. After a successful focus session they can add more time to the timer.



Key Considerations

How will your app handle data persistence?

I will build a content provider to hold the goals as there will be a lot of data that needs to be kept around for them.

Describe any corner cases in the UX.

User navigates the app with navigation drawer. this allows for easy navigation to any part of the app.

When a user finds that they are unable to complete a goal in a time frame or that steps are not important to completing a goal, they are able to change any factor of the goal in the edit goal activity.

Describe any libraries you'll be using and share your reasoning for including them.

I will use Google Play Services so that the app can make events on the user's calendar if they want to have them there.

Next Steps: Required Tasks

This is the section where you can take the main features of your app (declared above) and decompose them into tangible technical tasks that you can complete incrementally until you have a finished app.

Task 1: Project Setup

- Create project and make files for each activity
- Establish activity flow in manifest.xml
- add dependency for Google Calendar API

Task 2: Implement UI for Each Activity and Fragment

- Build UI for Dashboard Activity
- Build UI for Adding goals
- Build UI for editing goals
- Build UI for Timer Activity

Task 3: Build back end

- Build Content Provider
- Build Database Contract
- Attach to UI elements

Task 4: Add Notifications and Widget

- Create notifications
- Build Collection widgets
- Build remoteView Service

Task 5: Add Google Calendar Option

- Add option to add and edit activities
- implement GoogleApiClient
- parse goal for proper items to add

Task 6:Finalize UI

- perfect layouts
- add material design elements where applicable