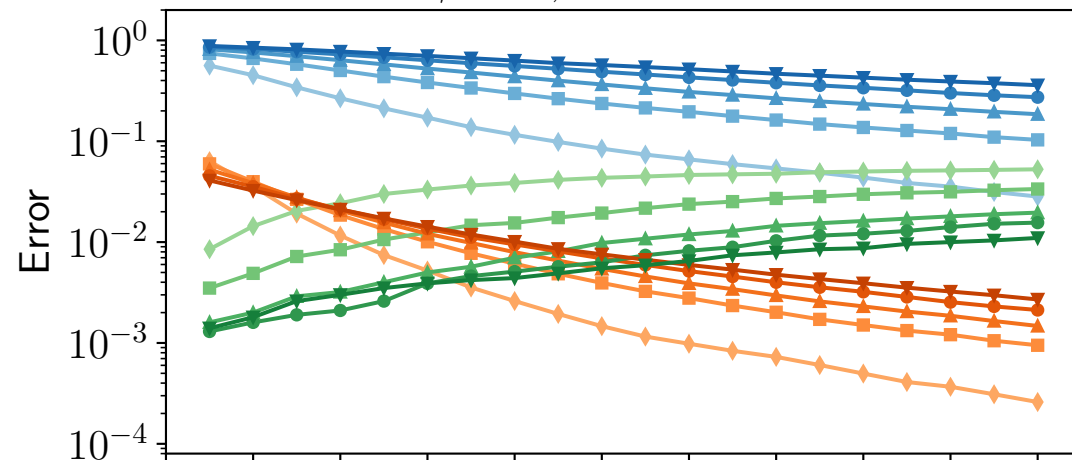


Absolute Error  $\epsilon$ :     $\blacklozenge$  Size 4     $\blacksquare$  Size 8     $\blacktriangle$  Size 12     $\bullet$  Size 16     $\blacktriangledown$  Size 20

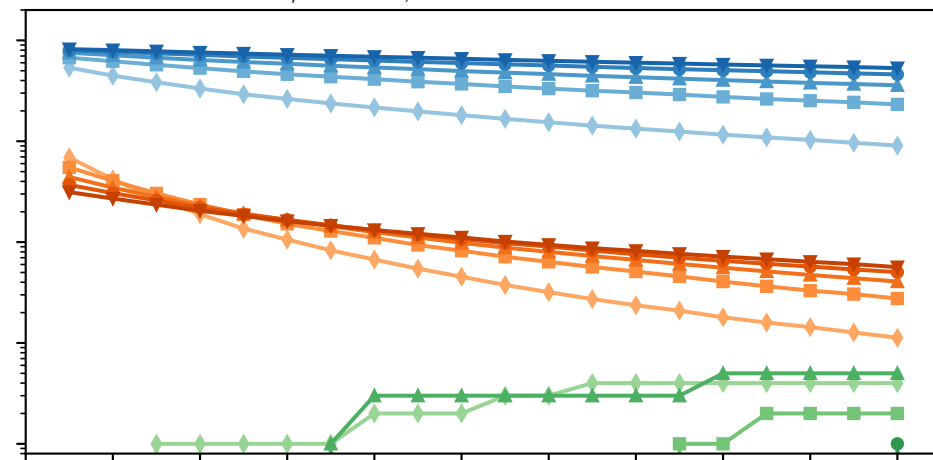
Relative Error  $\delta$ :     $\blacklozenge$  Size 4     $\blacksquare$  Size 8     $\blacktriangle$  Size 12     $\bullet$  Size 16     $\blacktriangledown$  Size 20

Violations  $\nu$ :     $\blacklozenge$  Size 4     $\blacksquare$  Size 8     $\blacktriangle$  Size 12     $\bullet$  Size 16     $\blacktriangledown$  Size 20

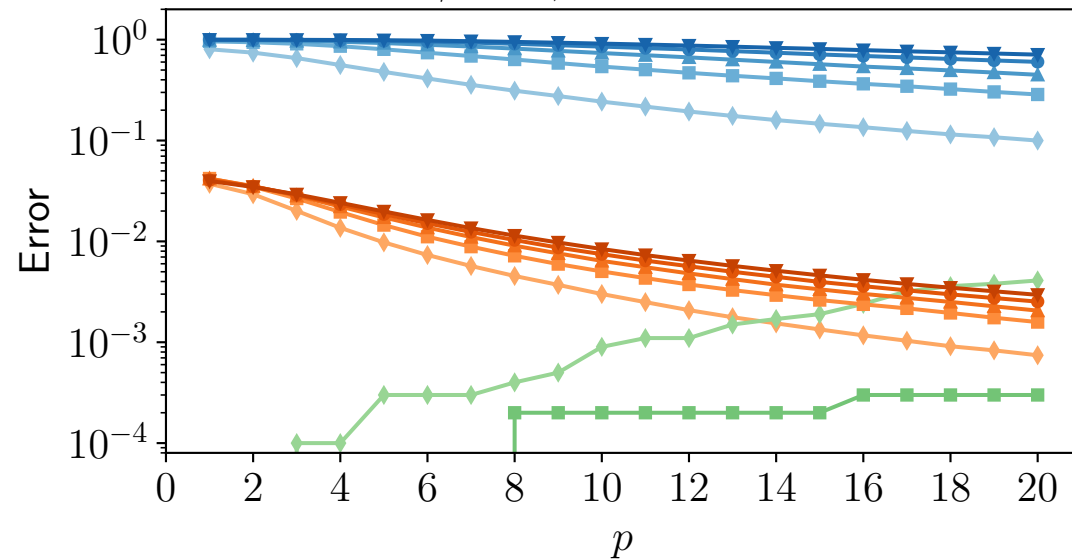
$\gamma = 10$ , 1 constraint



$\gamma = 10$ , 4 constraints



$\gamma = 40$ , 1 constraint



$\gamma = 40$ , 4 constraints

