

Bright Motor Car Sales
Dashboard: Sebenzile

Analysis and Summary

SALE_MONTH

MAKE: Exclu... (1)

MODEL

TOTAL_REVENUE

6.2B

TOTAL_UNITS_SOLD

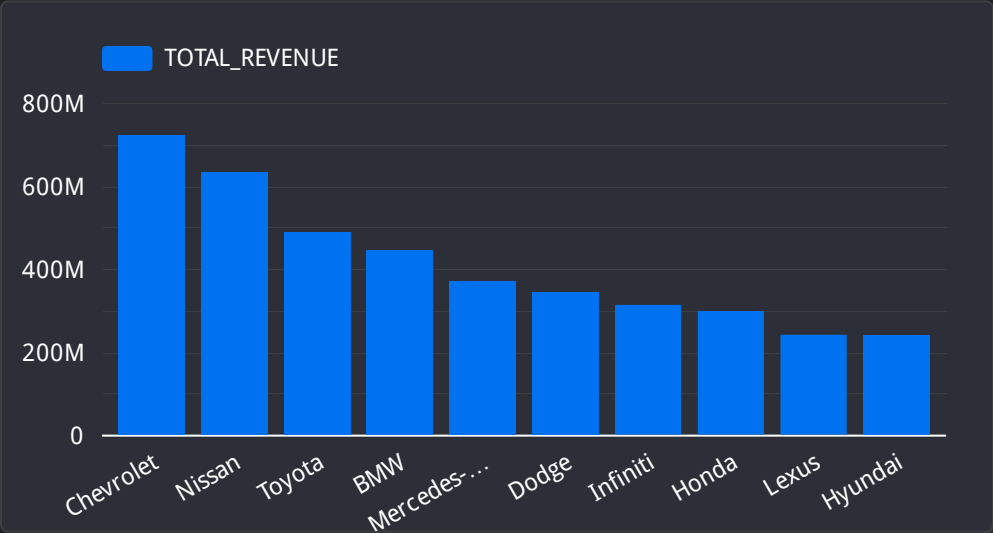
465.3K

MotorSalesVisualisation Table

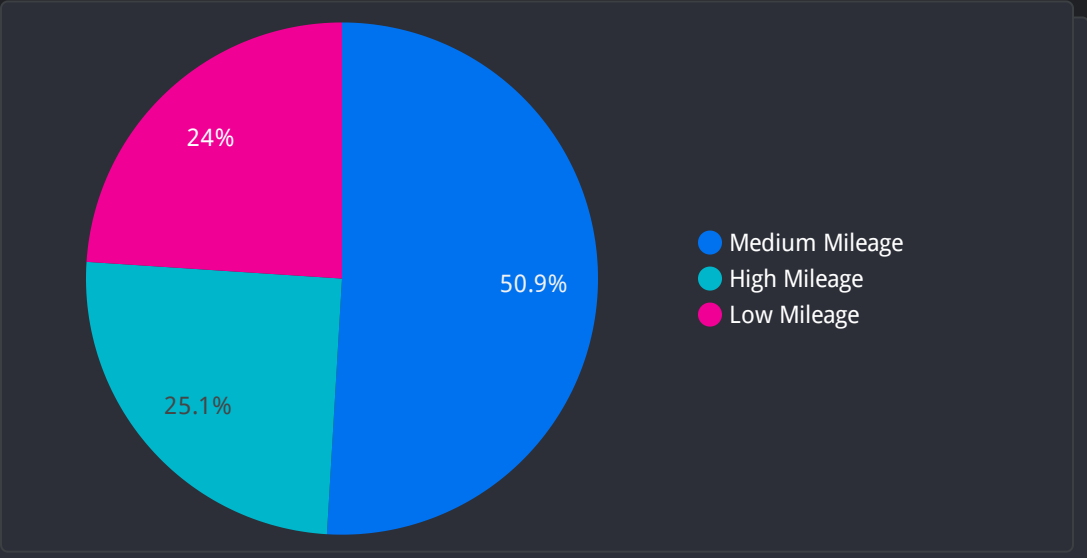
MAKE		TOTAL_UNITS_SOLD	TOTAL_REVENUE
1.	Chevrolet	60,197	721,003,399
2.	Nissan	53,946	633,272,955
3.	Toyota	39,871	488,392,710
4.	Dodge	30,710	344,138,494
5.	Honda	27,206	297,645,409
6.	Hyundai	21,816	240,152,886
7.	BMW	20,719	444,254,638

1 - 96 / 96<>

TOTAL_REVENUE by MAKE



MILEAGE_CATEGORY by TOTAL_REVENUE



Bright Motor Car Sales
Dashboard: Sebenzile

Analysis and Summary

SALE_MONTH


MAKE

MODEL

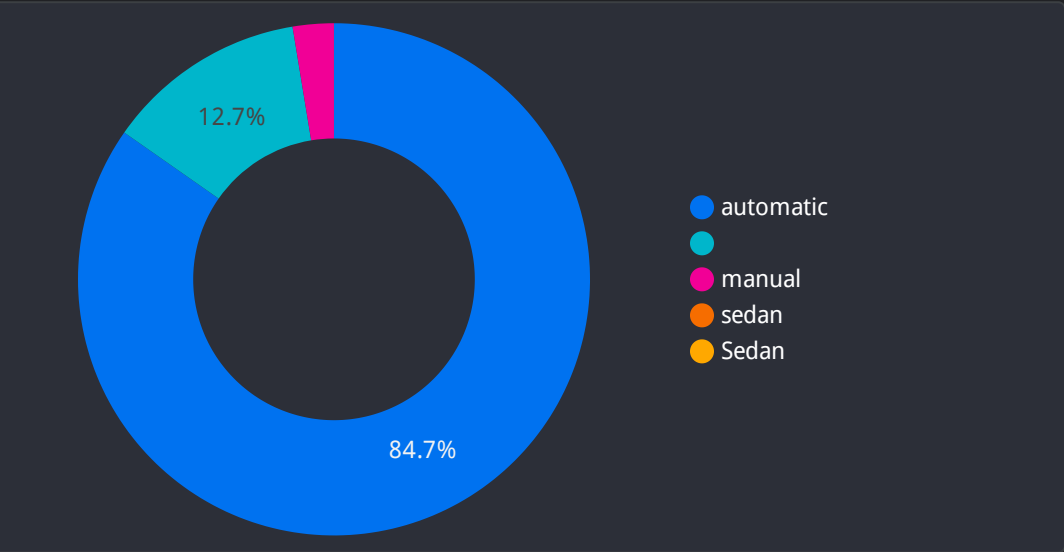
TOTAL_REVENUE
7.6B

TOTAL_UNITS_SOLD
558.8K

MODEL and MAX_SELLING_PRICE by TOTAL_REVENUE



TRANSMISSION by TOTAL_REVENUE



TOTAL_REVENUE Funnel

