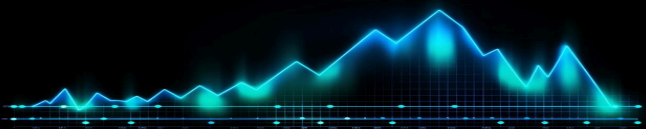


Employee Attrition Analysis

Analysing Employee Attrition Trends and Insights for Strategic HR Decisions



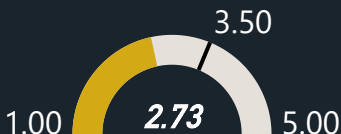
Department

All

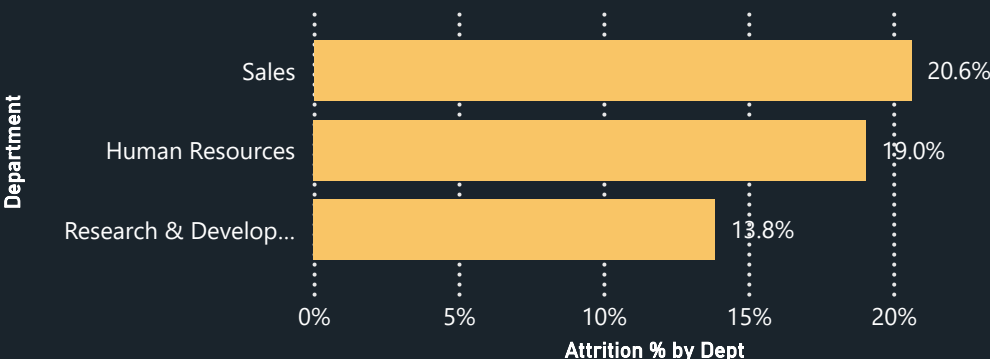
Total Employees
1.47K

16%
Overall Attrition Rate

Average of JobSatisfaction



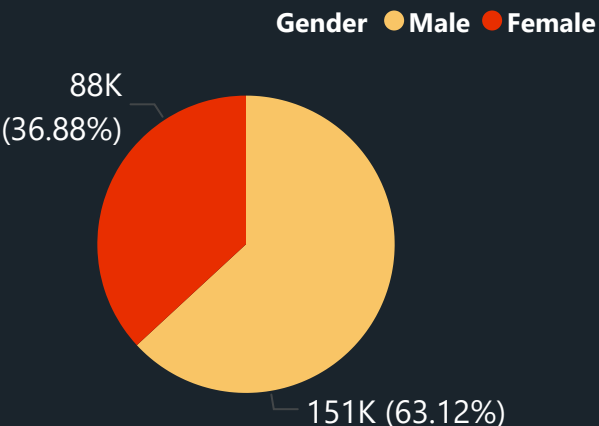
Attrition Rate by Department



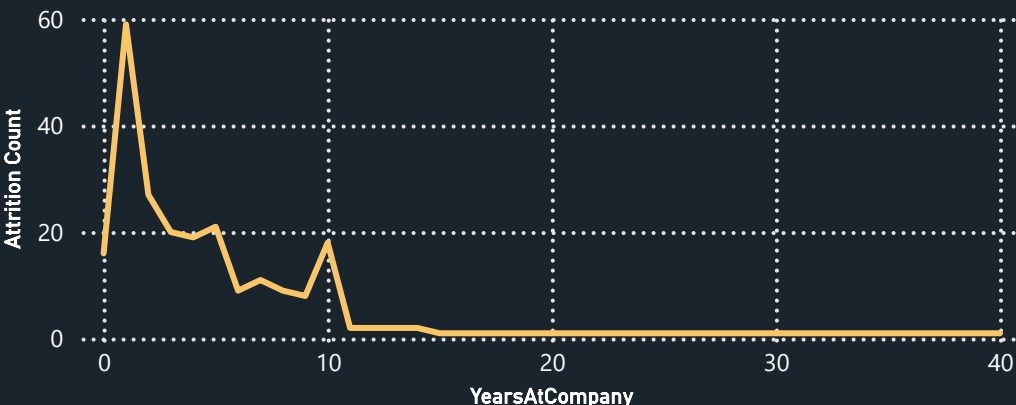
Attrition Status and Avg Tenure by Role

JobRole	No	Yes	Total
Sales Representative	3.46	2.09	2.92
Laboratory Technician	5.60	3.16	5.02
Research Scientist	5.27	4.32	5.11
Human Resources	5.68	4.17	5.33
Sales Executive	7.67	6.70	7.50
Manufacturing Director	7.52	8.70	7.60
Healthcare Representative	8.10	10.80	9.37
Total	7.37	5.13	7.01

Attrition by Gender



Attrition Count by Years at Company



Age Distribution by Attrition Status

