

Footwear Sales Analysis

92K

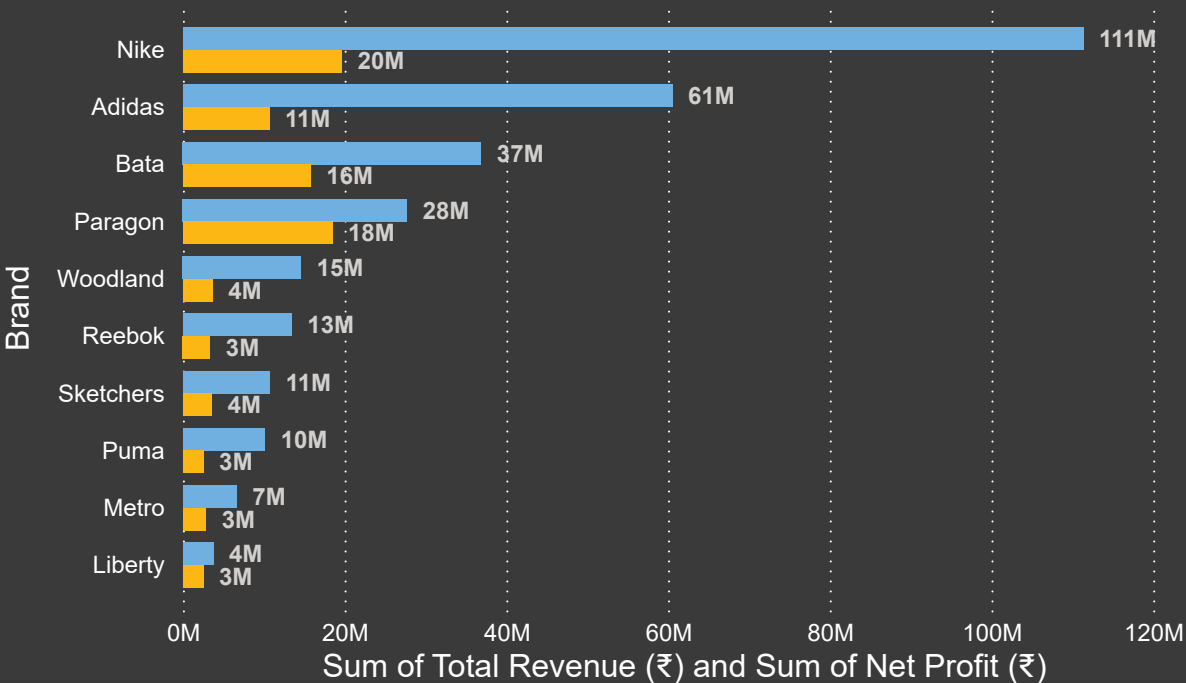
Sum of Quantity Sold

378K

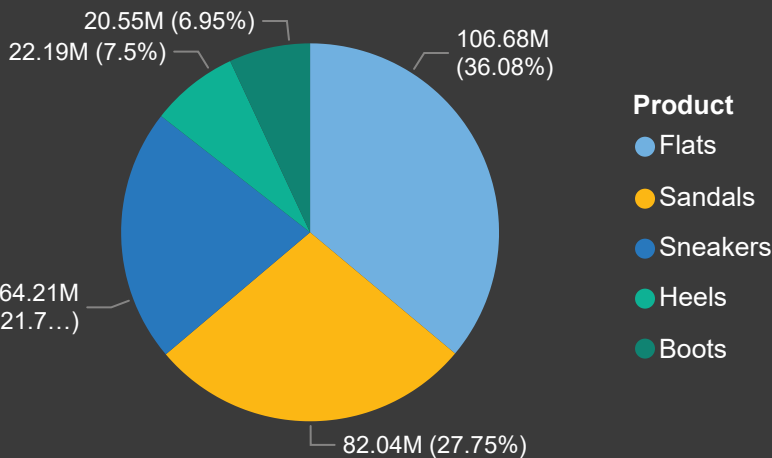
Sum of Stock Availability

Sum of Total Revenue (₹) and Sum of Net Profit (₹) by Brand

● Sum of Total Revenue (₹) ● Sum of Net Profit (₹)



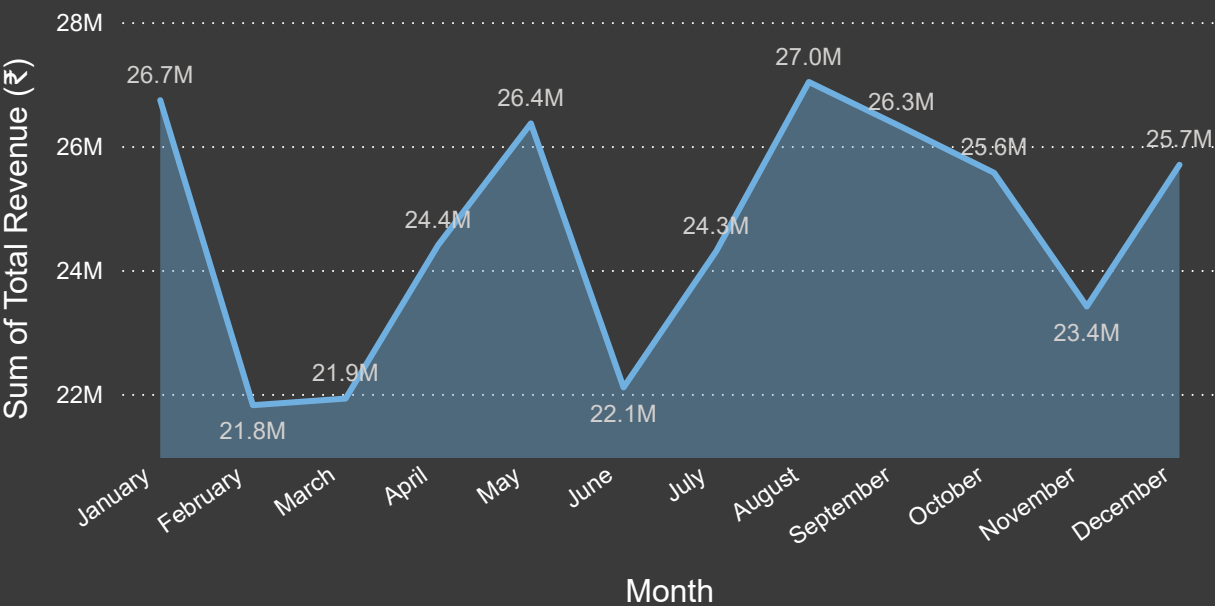
Sum of Total Revenue (₹) by Product



Brand, Dealer L... ▼

- Adidas
- Bata
- Liberty
- Metro
- Nike
- Paragon
- Puma
- Reebok
- Sketchers
- Woodland

Sum of Total Revenue (₹) by Month



Dealer Location	Boots	Flats	Heels	Sandals	Sneakers
Delhi	1,689,873.99	9,943,190.67	1,979,845.06	8,393,603.69	5,926,639.27
Haryana	777,123.33	3,426,951.35	735,614.74	3,214,314.27	1,881,023.75
Mumbai	1,696,810.35	8,754,795.29	1,575,994.34	6,278,216.74	5,898,588.08
Pune	1,612,027.95	7,189,535.90	1,901,203.59	5,728,004.58	4,453,745.03