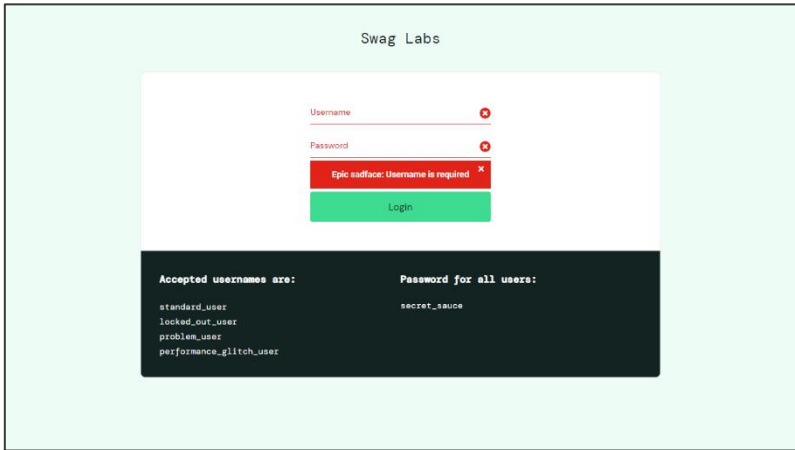
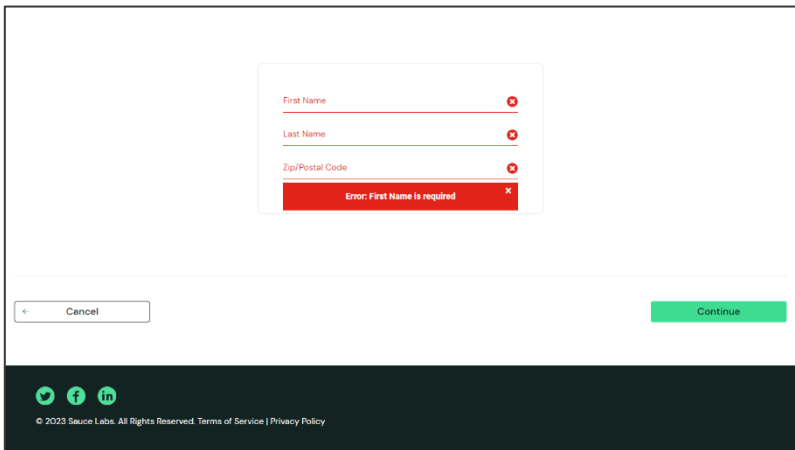
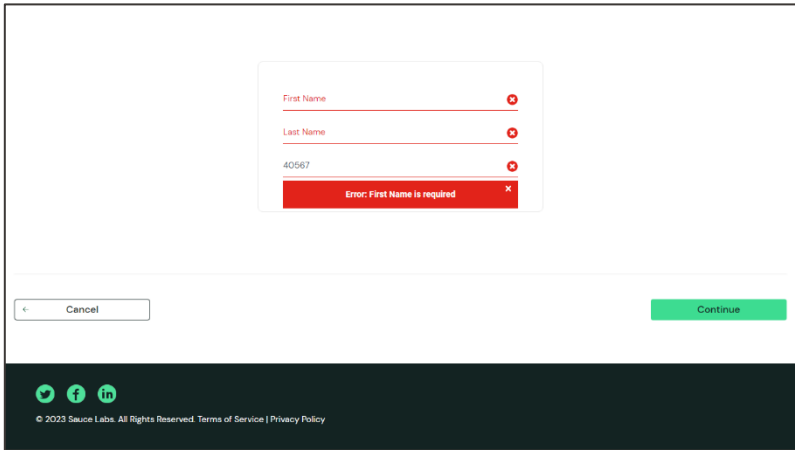


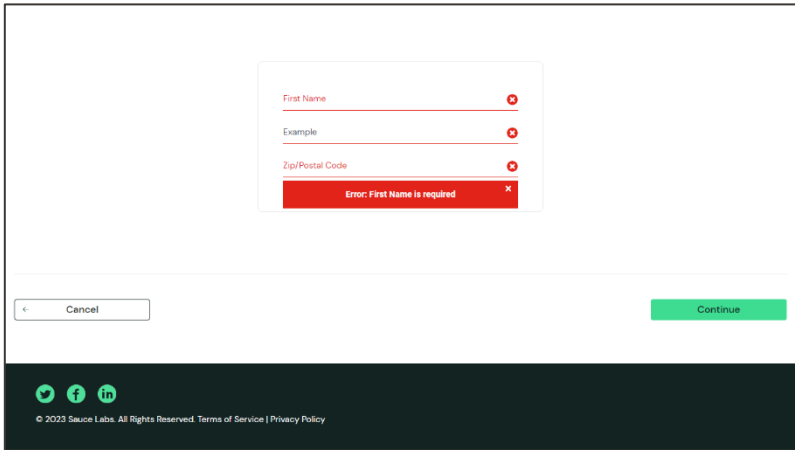
Bug Reporting <https://saucedemo.com>

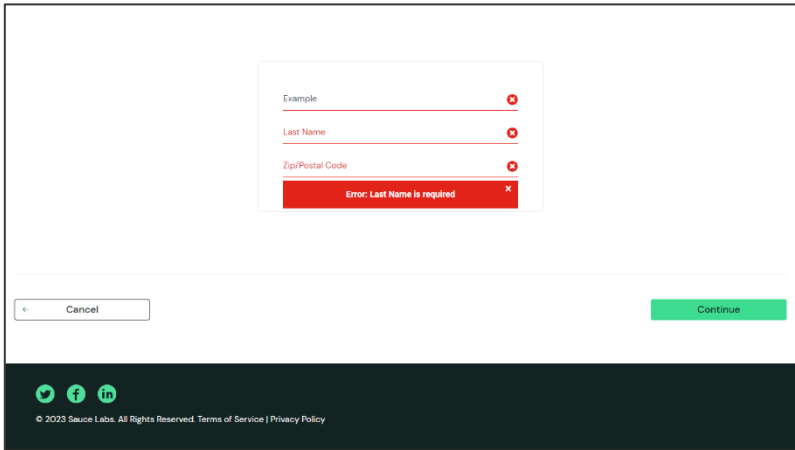
Date	-
Title	Login : Inventory page display with invalid image products
Test Case ID	TC.Log.003
Desc	<ul style="list-style-type: none"> Inventory page display with invalid image products using problem_user (Let's consider problem_user as a valid user .) Testing is done using the Google Chrome browser with a stable 10Mbps internet connection. <p>Please see attachment for details.</p>
Steps	<ol style="list-style-type: none"> User launch http://saucedemo.com/ User input valid username User input valid password User click on login button
Expected Result	System should be navigate user to inventory page with valid products
Actual Result	Inventory page display with invalid image products
Attachment	<p>The screenshot shows the Swag Labs inventory page. The header includes a hamburger menu, the text 'Swag Labs', and a shopping cart icon. Below the header, there's a 'Products' section with a dropdown menu set to 'Name (A to Z)'. The products displayed are:</p> <ul style="list-style-type: none"> Sauce Labs Backpack: carryallTheThings() with the sleek, streamlined Sly Pack that melds uncompromising style with unequaled laptop and tablet protection. Price: \$29.99. Add to cart button. Sauce Labs Bike Light: A red light isn't the desired state in testing but it sure helps when riding your bike at night. Water-resistant with 3 lighting modes, 1 AAAA battery included. Price: \$9.99. Add to cart button. Sauce Labs Bolt T-Shirt: Get your testing superhero on with the Sauce Labs bolt T-shirt. From American Apparel. 100% ringspun combed cotton, heather gray with red bolt. Price: \$15.99. Add to cart button. Sauce Labs Fleece Jacket: It's not every day that you come across a midweight quarter-zip fleece jacket capable of handling everything from a relaxing day outdoors to a busy day at the office. Price: \$49.99. Add to cart button. Sauce Labs Onesie: (partially visible) Test.allTheThings() T-Shirt (Red): (partially visible) <p>All product images are replaced with a picture of a pug's face.</p>
Severity	Major
Priority	High
Label	Web
Reporter	Sefti
Assignee	Dev

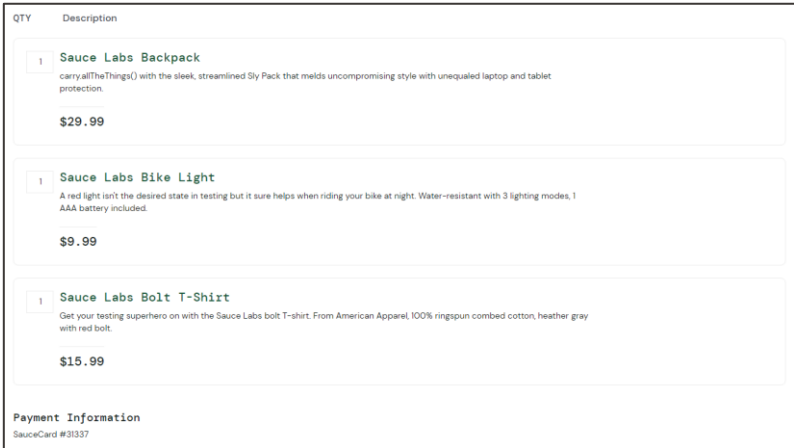
Date	-
Title	Login : Invalid error message displayed
Test Case ID	TC.Log.006
Desc	<ul style="list-style-type: none"> Invalid error message displayed when user want to login without input username and password Testing is done using the Google Chrome browser with a stable 10Mbps internet connection. <p>Please see attachment for details.</p>
Steps	<ol style="list-style-type: none"> User launch http://saucedemo.com/ User click on login button
Expected Result	System should display corresponding error message "Epic sadface: Username and Password are required"
Actual Result	System displays the message "Epic sadface: Username is required"
Attachment	 <p>The screenshot shows the Swag Labs login interface. At the top, it says 'Swag Labs'. Below that are two input fields: 'Username' and 'Password', each with a red 'x' icon to its right. A red error message box is displayed below the inputs, stating 'Epic sadface: Username is required'. Below the error message is a green 'Login' button. At the bottom of the screenshot, there is a dark box containing two columns of text: 'Accepted usernames are:' followed by 'standard_user', 'locked_out_user', 'problem_user', and 'performance_glitch_user'; and 'Password for all users:' followed by 'secret_sauce'.</p>
Severity	Medium
Priority	Low
Label	Web
Reporter	Sefti
Assignee	Dev

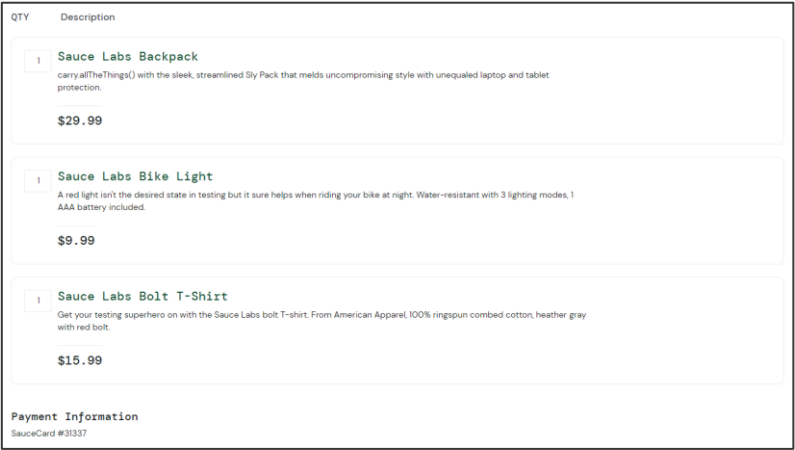
Date	-
Title	Checkout : Invalid error message displayed
Test Case ID	TC.CO.002
Desc	<ul style="list-style-type: none"> Invalid error message displayed when user want to checkout without input form order Testing is done using the Google Chrome browser with a stable 10Mbps internet connection. <p>Please see attachment for details.</p>
Steps	<p>Pre condition :</p> <ul style="list-style-type: none"> User has logged in with standard_user User at Cart page User has selected the product(s) <ol style="list-style-type: none"> User click checkout button User click continue button
Expected Result	System should display an error message "Error: First Name,Last Name and Postal Code are required"
Actual Result	System Displays the message "Error: First Name is required"
Attachment	
Severity	Medium
Priority	Low
Label	Web
Reporter	Sefti
Assignee	Dev

Date	-
Title	Checkout : Invalid error message displayed
Test Case ID	TC.CO.006
Desc	<ul style="list-style-type: none"> Invalid error message displayed when user want to checkout with only First Name and Last Name Testing is done using the Google Chrome browser with a stable 10Mbps internet connection. <p>Please see attachment for details.</p>
Steps	<p>Pre condition :</p> <ul style="list-style-type: none"> User has logged in with standard_user User at Cart page User has selected the product(s) <ol style="list-style-type: none"> User click checkout button User input Postal Code User click continue button
Expected Result	System display an error message "Error: First Name and Last Name are required"
Actual Result	System displays the error message "Error: First Name is required"
Attachment	 <p>The screenshot shows a checkout form with three input fields: 'First Name', 'Last Name', and a postal code field containing '40567'. Each field has a red error icon to its right. A red error message box at the bottom of the form states 'Error: First Name is required'. Below the form are 'Cancel' and 'Continue' buttons. The footer of the page includes social media icons and copyright information: '© 2023 Sauce Labs. All Rights Reserved. Terms of Service Privacy Policy'.</p>
Severity	Medium
Priority	Low
Label	Web
Reporter	Sefti
Assignee	Dev

Date	-
Title	Checkout : Invalid error message displayed
Test Case ID	TC.CO.007
Desc	<ul style="list-style-type: none"> Invalid error message displayed when user want to checkout with only First Name and Postal Code Testing is done using the Google Chrome browser with a stable 10Mbps internet connection. <p>Please see attachment for details.</p>
Steps	<p>Pre condition :</p> <ul style="list-style-type: none"> User has logged in with standard_user User at Cart page User has selected the product(s) <ol style="list-style-type: none"> User click checkout button User input Last Name User click continue button
Expected Result	System should display an error message "Error: First Name and Postal Code are required"
Actual Result	System displays the error message "Error: First Name is required"
Attachment	 <p>The screenshot shows a checkout form with three input fields: 'First Name', 'Example', and 'Zip/Postal Code'. Each field has a red error icon to its right. A red error message box at the bottom of the form states 'Error: First Name is required'. Below the form are 'Cancel' and 'Continue' buttons. The footer of the page includes social media icons and copyright information: '© 2023 Sauce Labs. All Rights Reserved. Terms of Service Privacy Policy'.</p>
Severity	Medium
Priority	Low
Label	Web
Reporter	Sefti
Assignee	Dev

Date	-
Title	Checkout : Invalid error message displayed
Test Case ID	TC.CO.008
Desc	<ul style="list-style-type: none"> Invalid error message displayed when user want to checkout with only Last Name and Postal Code Testing is done using the Google Chrome browser with a stable 10Mbps internet connection. <p>Please see attachment for details.</p>
Steps	<p>Pre condition :</p> <ul style="list-style-type: none"> User has logged in with standard_user User at Cart page User has selected the product(s) <ol style="list-style-type: none"> User click checkout button User input First Name User click continue button
Expected Result	System should display an error message "Error: Last Name and Postal Code are required"
Actual Result	System displays the error message "Error: Last Name is required"
Attachment	 <p>The screenshot shows a checkout form with three input fields: 'Example', 'Last Name', and 'Zip/Postal Code'. Each field has a red border and a red 'x' icon on the right. Below the fields is a red error message box that says 'Error: Last Name is required'. At the bottom of the form, there are two buttons: 'Cancel' and 'Continue'. The footer of the page includes social media icons for Twitter, Facebook, and LinkedIn, and a copyright notice: '© 2023 Sauce Labs. All Rights Reserved. Terms of Service Privacy Policy'.</p>
Severity	Medium
Priority	Low
Label	Web
Reporter	Sefti
Assignee	Dev

Date	-
Title	Checkout : Error message not showing after user inputed invalid format
Test Case ID	TC.CO.009
Desc	<ul style="list-style-type: none"> The error message 'Error: Invalid Input: Postal Code must be a number' did not appear; instead, the user proceeded to the checkout-step-one page. Testing is done using the Google Chrome browser with a stable 10Mbps internet connection. <p>Please see attachment for details.</p>
Steps	<p>Pre condition :</p> <ul style="list-style-type: none"> User has logged in with standard_user User at Cart page User has selected the product(s) <ol style="list-style-type: none"> User click checkout button User input First Name User input Last Name User input Postal Code User click continue button
Expected Result	System should display an error message "Error: Invalid Input: Postal Code must be a number"
Actual Result	System navigate user to checkout-step-one page
Attachment	 <p>The screenshot shows a web page titled 'Sauce Labs' with a cart. It lists three items: 'Sauce Labs Backpack' for \$29.99, 'Sauce Labs Bike Light' for \$9.99, and 'Sauce Labs Bolt T-Shirt' for \$15.99. Below the items, there is a 'Payment Information' section showing 'SauceCard #31337'.</p>
Severity	Major
Priority	High
Label	Web
Reporter	Sefti
Assignee	Dev

Date	-
Title	Checkout : The checkout button does not disable when the user does not select any products.
Test Case ID	TC.CO.010
Desc	<ul style="list-style-type: none"> The checkout button does not disable when the user does not select any products at cart page. Testing is done using the Google Chrome browser with a stable 10Mbps internet connection. <p>Please see attachment for details.</p>
Steps	<p>Pre condition :</p> <ul style="list-style-type: none"> User has logged in with standard_user User at Inventory page <ol style="list-style-type: none"> User click cart icon User click checkout icon
Expected Result	Checkout button must be disabled
Actual Result	System navigate user to checkout-step-one page
Attachment	 <p>The screenshot shows a shopping cart interface. At the top, there are columns for 'QTY' and 'Description'. Below this, three items are listed, each with a quantity of 1 and a price:</p> <ul style="list-style-type: none"> Sauce Labs Backpack: carry all the things() with the sleek, streamlined Sly Pack that melds uncompromising style with unequaled laptop and tablet protection. Price: \$29.99 Sauce Labs Bike Light: A red light isn't the desired state in testing but it sure helps when riding your bike at night. Water-resistant with 3 lighting modes, 1 AAA battery included. Price: \$9.99 Sauce Labs Bolt T-Shirt: Get your testing superhero on with the Sauce Labs bolt T-shirt. From American Apparel, 100% ringspun combed cotton, heather gray with red bolt. Price: \$15.99 <p>At the bottom of the cart, there is a 'Payment Information' section showing 'SauceCard #31337'.</p>
Severity	Major
Priority	High
Label	Web
Reporter	Sefti
Assignee	Dev