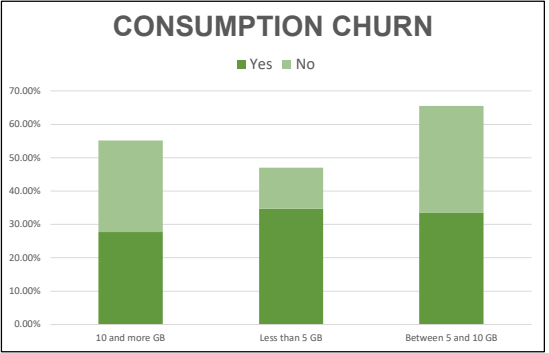
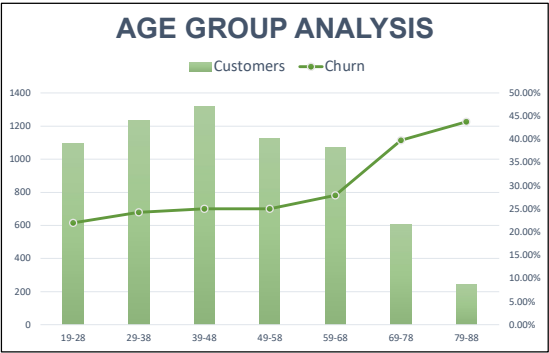
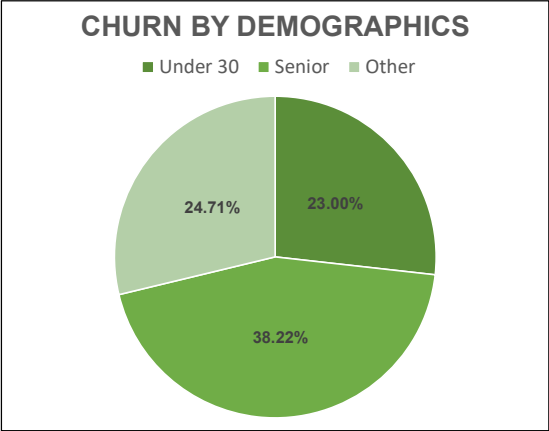
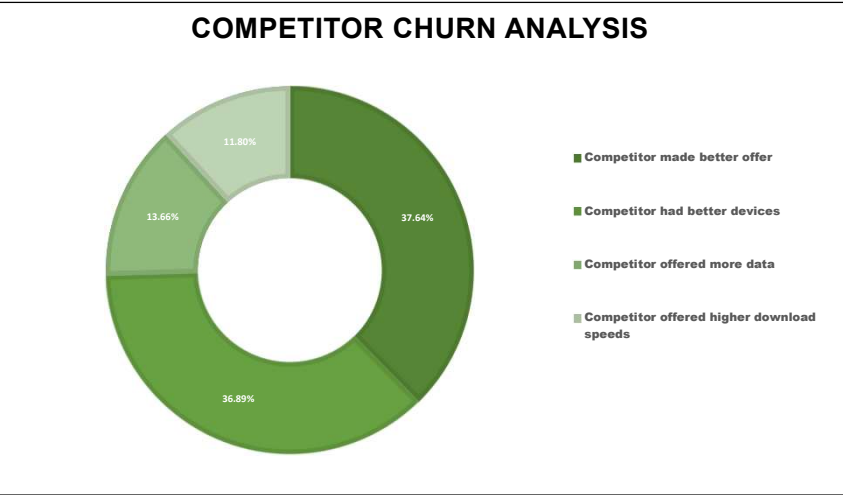
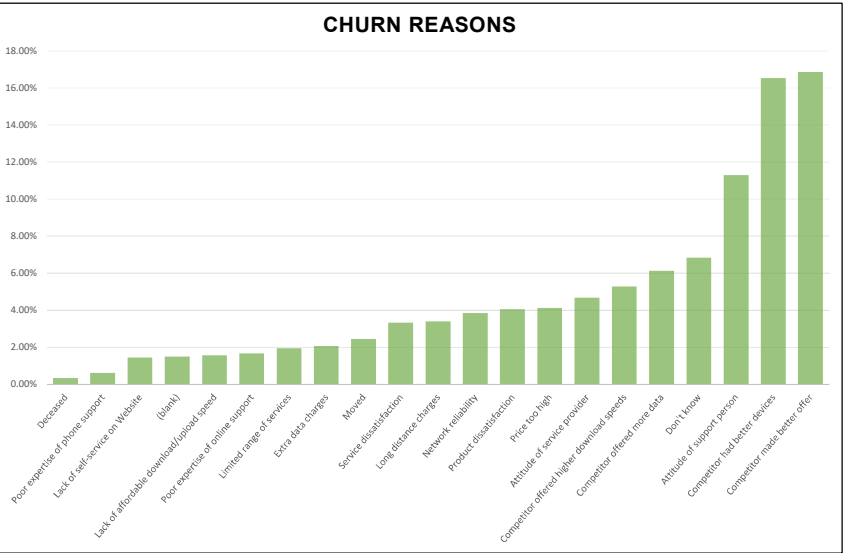


Total Customers	Churned Customers	Churn Rate %
6687	1796	26.86%



Churn Rate	International Plan
State	yes
CA	75.00%
IN	66.67%
NH	62.50%
KY	50.00%
LA	50.00%
TX	41.67%
NM	40.00%
CO	37.50%
AK	37.50%
OH	36.84%
DE	35.00%
ME	33.33%
NE	33.33%
PA	33.33%
HI	33.33%
MA	31.25%
MS	31.25%
MO	30.77%
MD	30.00%
AL	29.41%
MI	27.78%
OK	27.27%
RI	25.00%
ND	25.00%
ID	25.00%
WI	25.00%
IL	23.33%
NV	22.22%
OR	21.43%
DC	20.00%
NY	18.75%
KS	18.75%
NC	18.18%
UT	16.67%
VA	16.67%
AZ	16.67%
NJ	16.67%
TN	16.67%
WY	15.00%
WV	13.33%
WA	12.50%
GA	12.50%
FL	12.50%
MN	12.50%
CT	12.50%
SD	10.00%
VT	8.33%
AR	6.25%
SC	0.00%
MT	0.00%