

# 2024 Registered Nursing Homes' Distribution (January to March)

ProviderType

All

OwnershipType

All

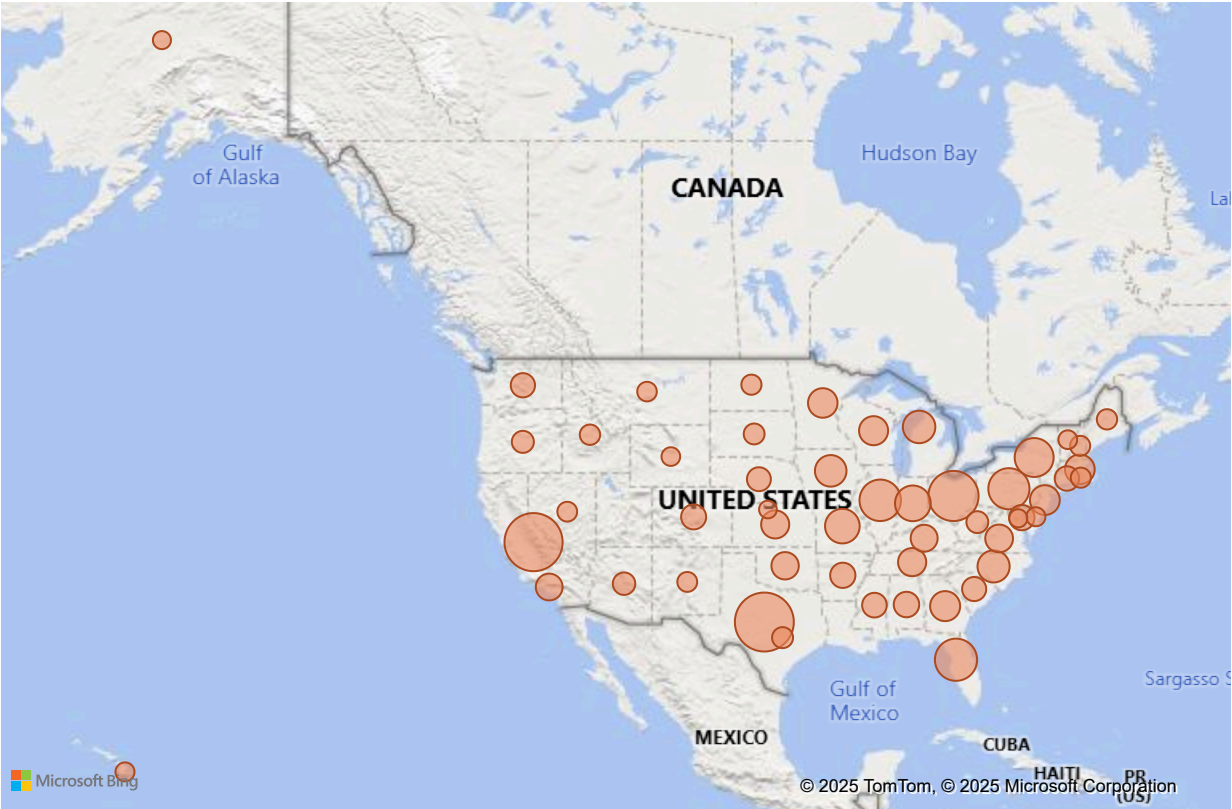
CITY

All

15K

Total Nursing Homes

## Nursing Homes by Sate



## Top 10 States by Number of Nursing Homes

State	TotalNursingHomes
TX	1163
CA	1140
OH	916
FL	693
IL	673
PA	663
NY	601
IN	510
MO	480
MI	420

# Registered Nursing Homes' Characteristics

ProviderType

All

OwnershipType

All

State

All

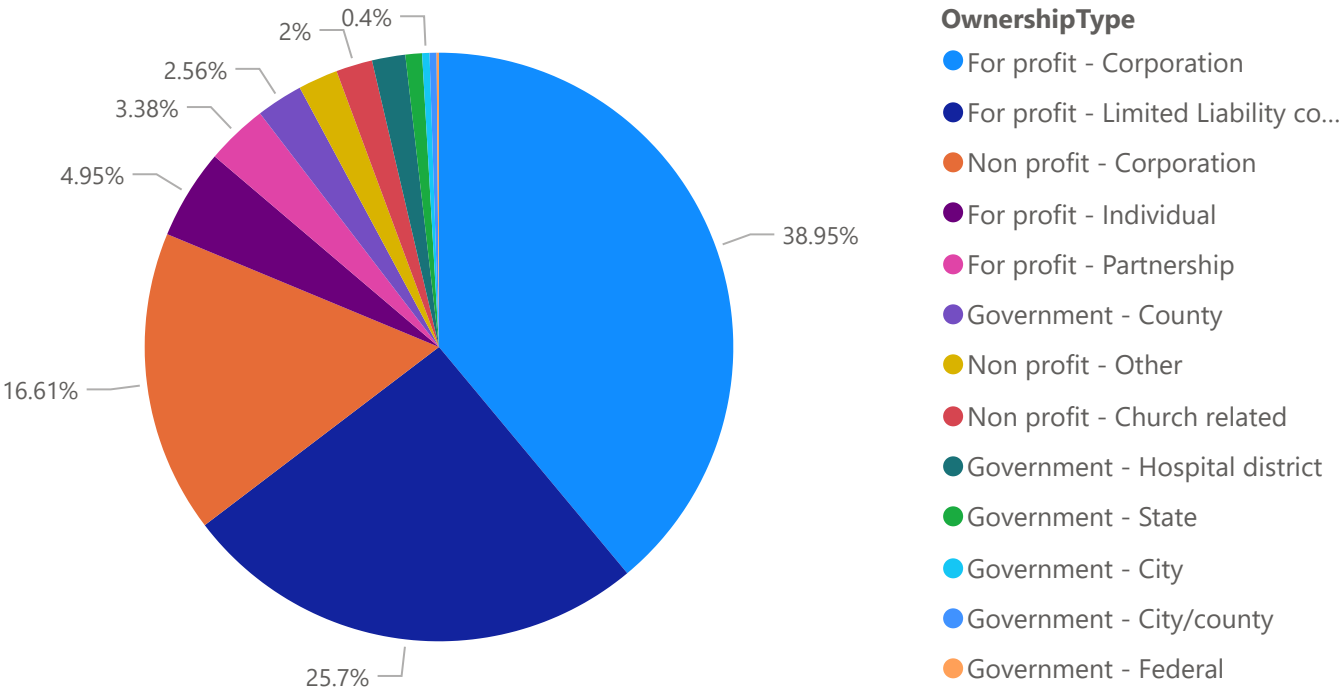
County/Parish

All

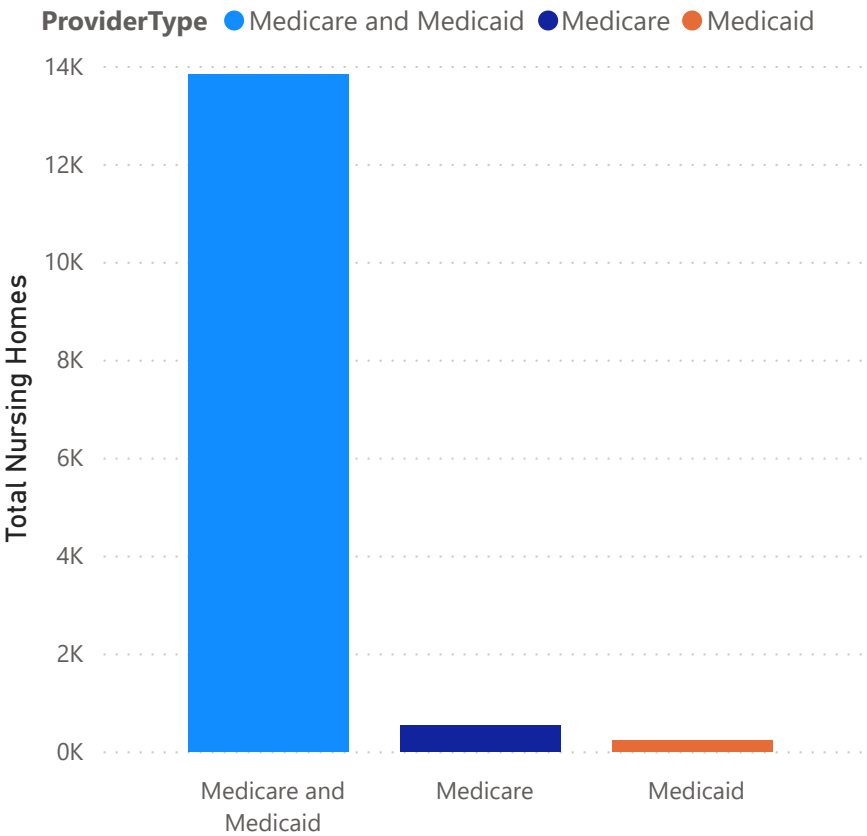
CITY

All

Nursing Homes by Ownership Type



Nursing Homes by Provider Type



# 2024 Residents' Distribution (January to March)

Year

All

Month

All

State

All

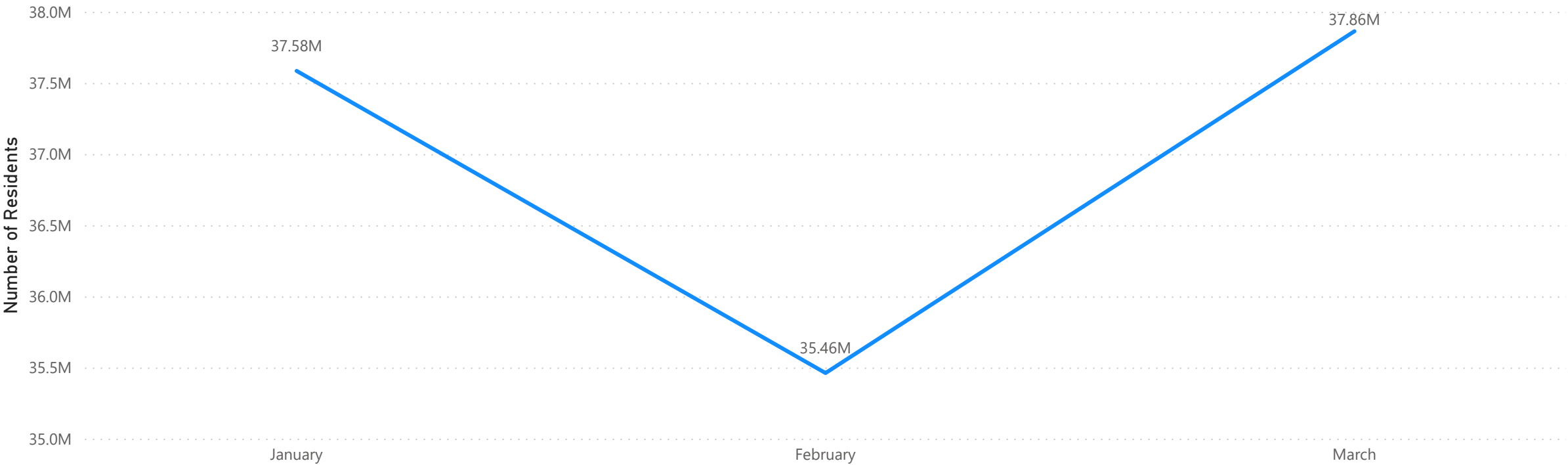
City

All

County/Parish

All

Number Residents by Month



# Residents' Distribution Weekdays vs Weekends

Year

All

Month

March

State

All

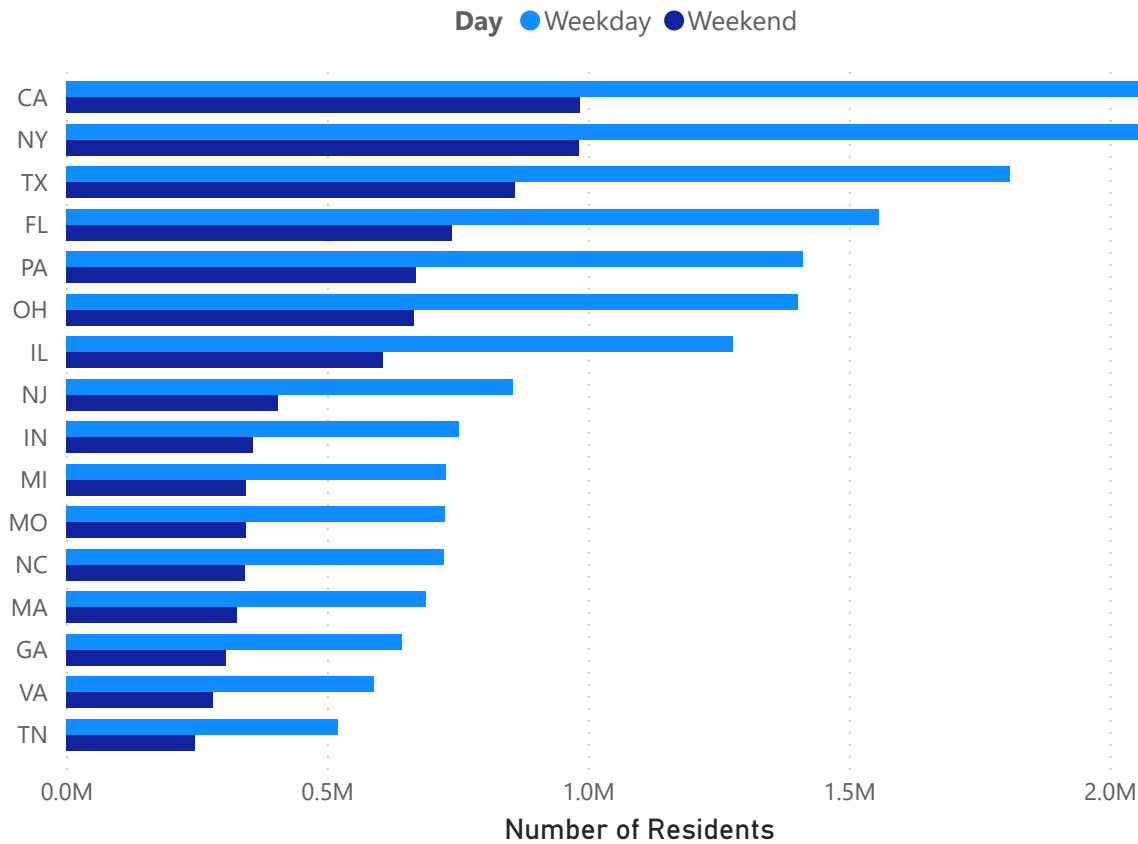
City

All

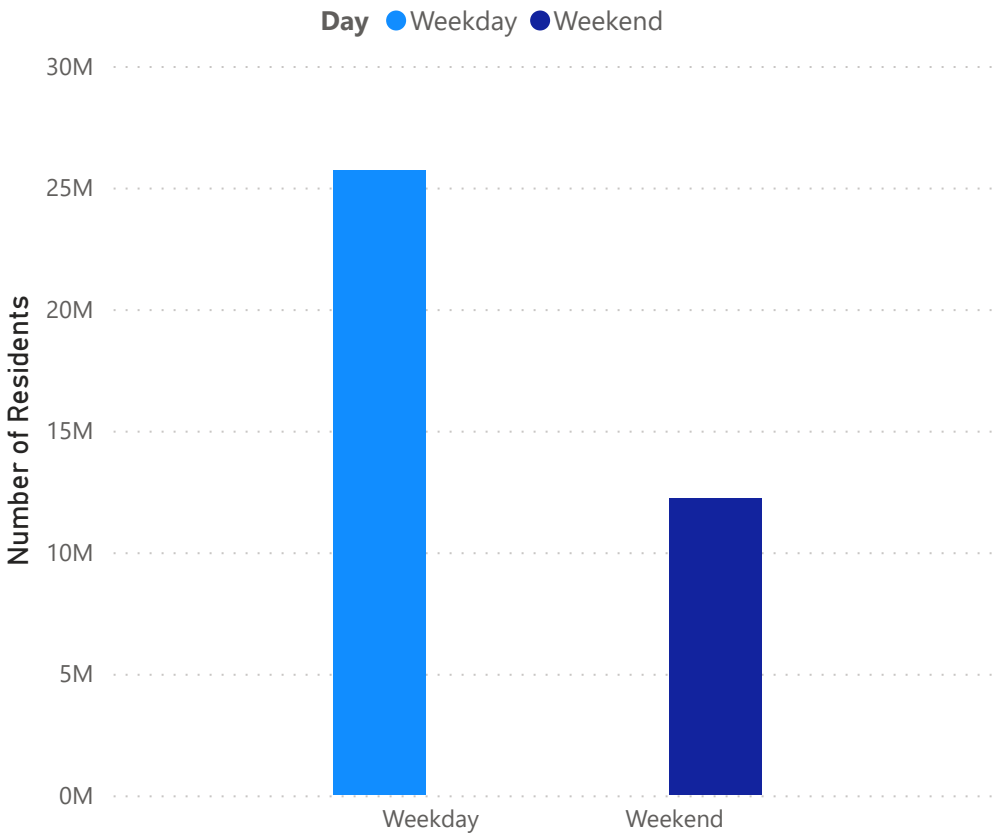
County/Parish

All

Number of Residents by State and Weekday vs Weekend



Number of Residents by Weekday vs Weekend



# 2024 Residents' Distribution by Day (January to March)

Year

All

Month

All

State

All

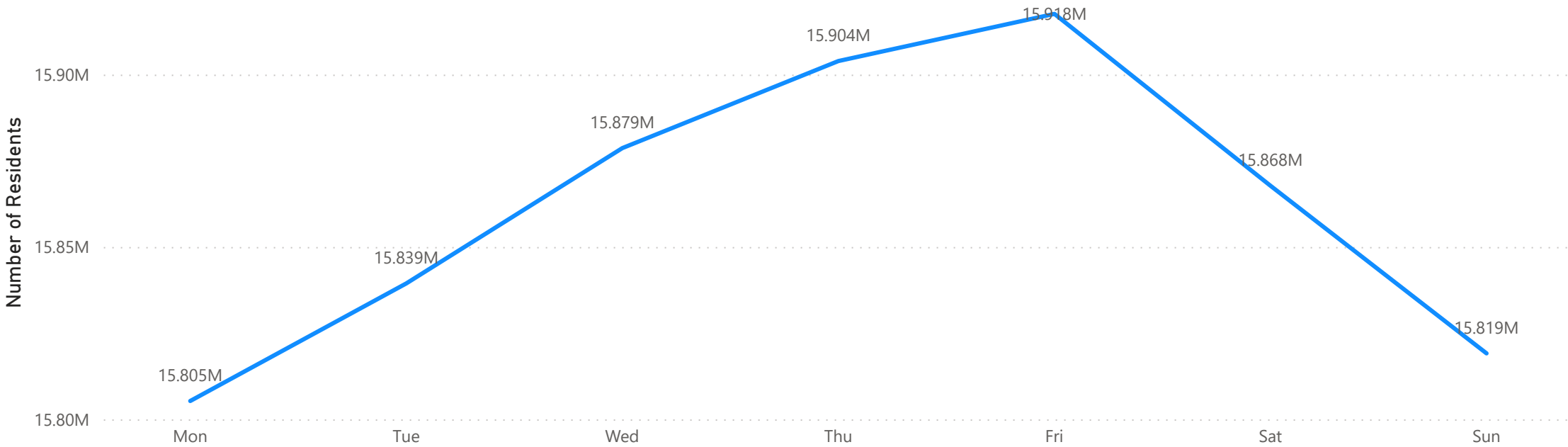
CITY

All

County/Parish

All

Total Number of Residents by Day



# Nursing Hours to Resident Ratio

STATE

All

Year

All

Month

All

## Bottom 10 Monthly Nursing Hours per Resident by State

Year	Month	State	ProvId	ProvName	TotalNumber OfResidents	RNToResident Ratio	LPNToResident Ratio	CNAToResident Ratio	NurseToResident Ratio	Nur Rat
2024	February	TX	676346	ABRI AT EDINBURG	93	0.00	0.14	0.07	0.21	
2024	January	IA	165490	ACCURA HEALTHCARE OF CRESCO	27	-0.07	0.36	0.31	0.60	
2024	February	IA	165555	ADEL ACRES	42	-0.19	0.00	1.25	1.06	
2024	February	IA	165555	ADEL ACRES	42	0.00	0.28	0.80	1.08	
2024	February	IA	165555	ADEL ACRES	43	-0.19	0.00	0.77	0.58	
2024	March	TX	455931	ADVANCED REHABILITATION AND HEALTHCARE OF VERNON	102	0.00	0.00	0.13	0.13	
2024	March	TX	455931	ADVANCED REHABILITATION AND HEALTHCARE OF VERNON	103	0.08	0.00	0.00	0.08	
2024	March	TX	455931	ADVANCED REHABILITATION AND HEALTHCARE OF VERNON	103	0.00	0.00	0.15	0.15	
2024	March	TX	455931	ADVANCED REHABILITATION AND HEALTHCARE OF VERNON	103	0.08	0.00	0.18	0.26	
2024	March	TX	455931	ADVANCED REHABILITATION AND HEALTHCARE OF VERNON	103	0.07	0.26	0.00	0.33	
2024	March	TX	455931	ADVANCED REHABILITATION AND HEALTHCARE OF VERNON	104	0.00	0.00	0.06	0.06	
2024	March	TX	455931	ADVANCED REHABILITATION AND HEALTHCARE OF VERNON	104	0.00	0.00	0.11	0.11	
2024	March	TX	455931	ADVANCED REHABILITATION AND HEALTHCARE OF VERNON	105	0.06	0.08	0.00	0.14	
2024	March	TX	455931	ADVANCED REHABILITATION AND HEALTHCARE OF VERNON	106	0.12	0.33	0.04	0.49	
2024	January	TN	445460	AHC VANCO	82	-0.22	0.55	1.10	1.43	