



Visit Year

All

Visit Month

All

Doctor Full Name

All

Visit Type

All

Patient Gender

All

Patient City

All

1000

Total Visits

117.96K

Total Revenue

270.10

Avg Visit Duration (mins)

117.96

Avg Cost/Visit

32

Total Patients

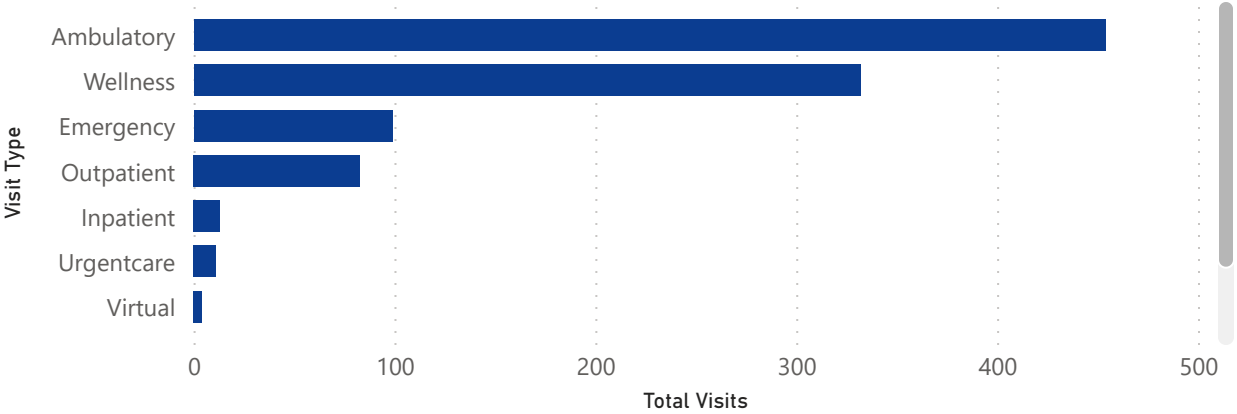
76

Total Providers

Revenue by Month




Visits by Type



Average Duration by Provider

Doctor Full Name	Avg Visit Duration (mins)
Lael Kris	36,147.00
Marlene Hammes	25,350.00
Lucina Moen	14,472.67
Columbus Goodwin	8,655.00
Ollie Lemke	7,215.00
Gregg Willms	505.57
Leonarda Schumm	460.88

Visits by Patient City





Doctor Full Name

▼

All ▼

Visit Year

▼

All ▼

Visit Month

▼

All ▼

Visit Type

▼

All ▼

Doctor Speciality

▼

All ▼

Patient Gender

▼

All ▼

1000

Total Visits

117.96K

Total Revenue

270.10

Avg Visit Duration (mins)

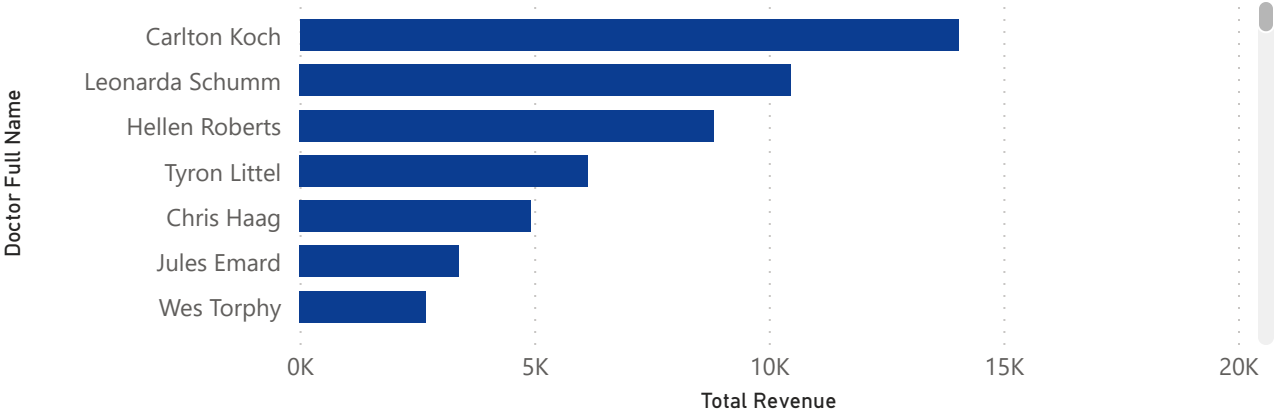
117.96

Avg Revenue/Visit

100%

Provider Visit (%)

Provider Leader board



Visits per Doctor

Doctor Full Name	Doctor Gender	Doctor City	Doctor Speciality	Total Visits
Abraham McDermott	M	Chelmsford	General Practice	4
Agnes Dooley	F	Fall River	General Practice	6
Alta Pfannerstill	F	Worcester	General Practice	10
Angele Bogan	F	Worcester	General Practice	1
Bea Schiller	F	Hopkinton	General Practice	6
Birdie Hills	F	Framingham	General Practice	17
Carlton Koch	M	Tewksbury	General Practice	122
Cathey Kiehn	F	Wareham	General Practice	2
Total				1000

Visits by Visit Type

Doctor Full Name	Ambulatory	Emergency	Hospice	Inpatient	Outpatient	Snf	Urgentcare	Virtual	Wellness	Total
Carlton Koch	102			4	16					122
Leonarda Schumm	96			4	13					113
Hellen Roberts	62				8					70
Tyron Littel		48								48
Jules Emard	27			2	8					37
Chris Haag										36
Total	454	99	1	13	83	3	11	4	332	1000

Revenue by Doctor Specialty





Visit Type

All

Visit Year

All

Visit Mon...

All

Age Group

All

Patient Gender

All

Patient Marital Status

All

Patient City

All

1000

Total Visits

117.96K

Total Revenue

270.10

Avg Visit Duration (mins)

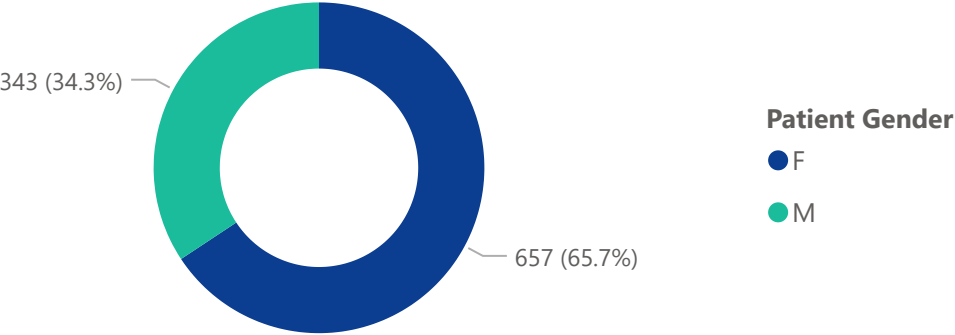
117.96

Avg Revenue/Visit

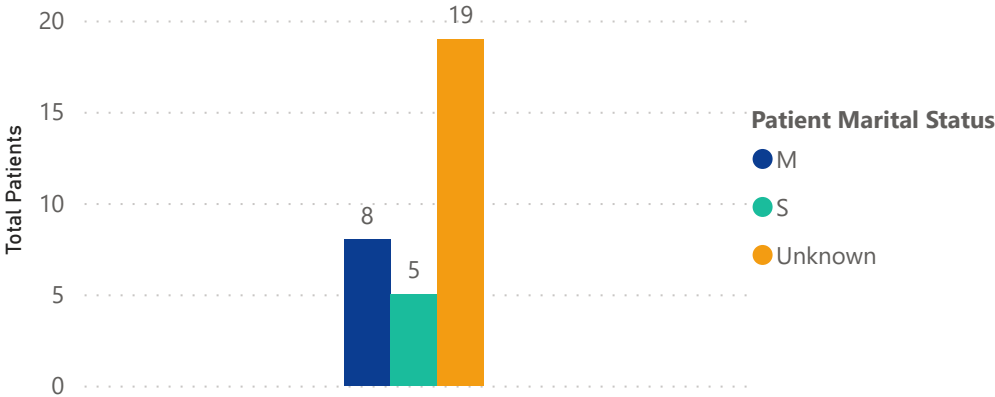
100%

Provider Visit (%)

Gender Distribution



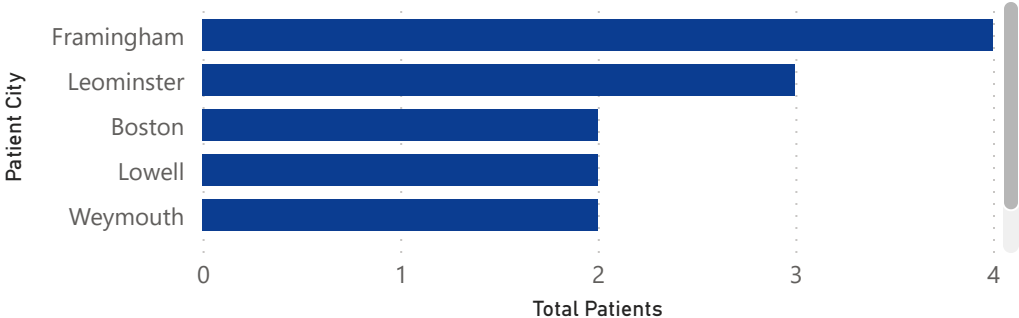
Marital Status Distribution



Avg Cost per Patient

Patient Full Name	Patient Gender	Patient City	Total Visits	Avg Spend Amount
Antone Hirthe	M	Lowell	11	1,402.30
Bailey Kutch	F	Reading	108	12,966.39
Caroline Schroeder	F	Framingham	19	2,246.23
Carson Goyette	M	Billerica	36	4,416.67
Chi Macgyver	M	Weymouth	15	1,647.78
Claudio Baumbach	M	Worcester	72	9,470.17
Total			1000	3,686.29

Top Cities





Visit Type

All

Visit Year

All

Visit Mon...

All

Age Group

All

Patient Gender

All

Patient Marital Status

All

Patient City

All

32

Total Patients

1000

Total_Visits

31

Avg Visits/Patient

117.96K

Total Spend

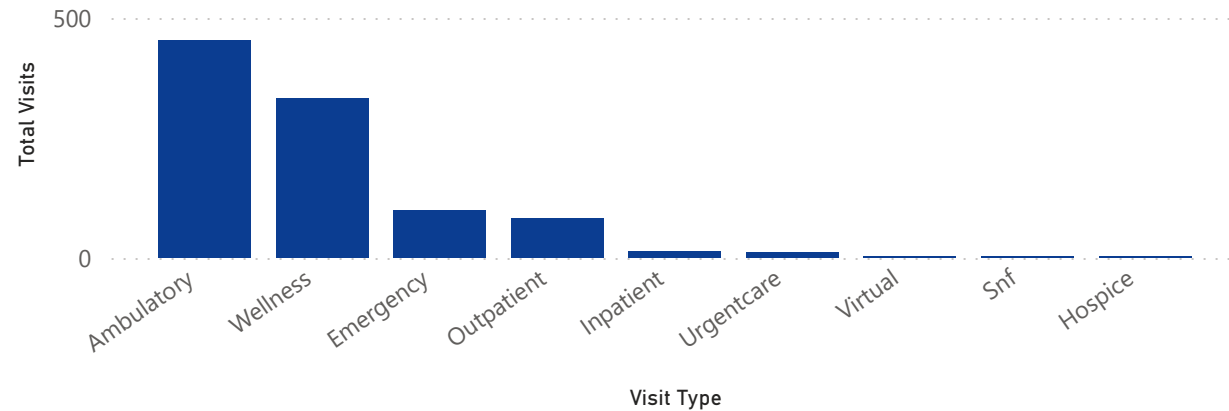
3.69K

Avg Cost/Patient

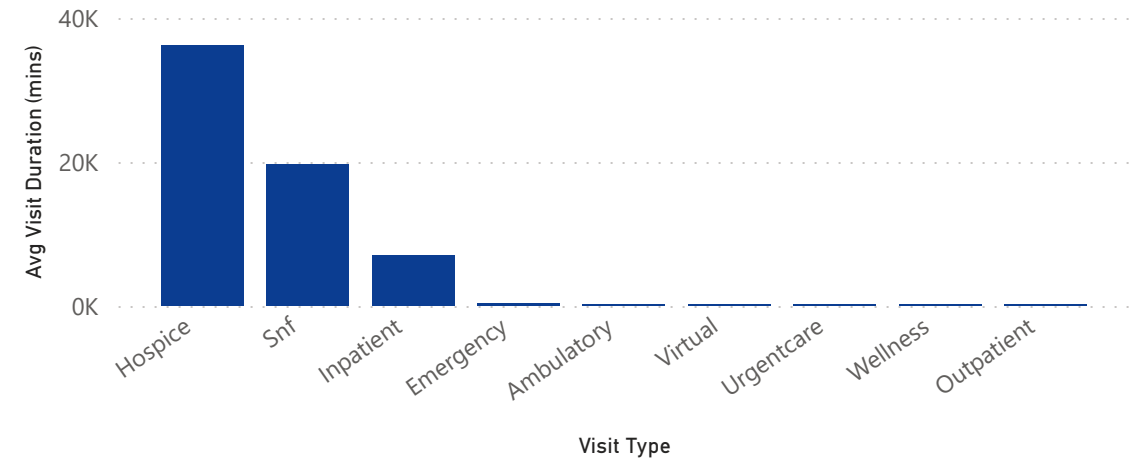
36

Median Age

Visit Distribution by Type



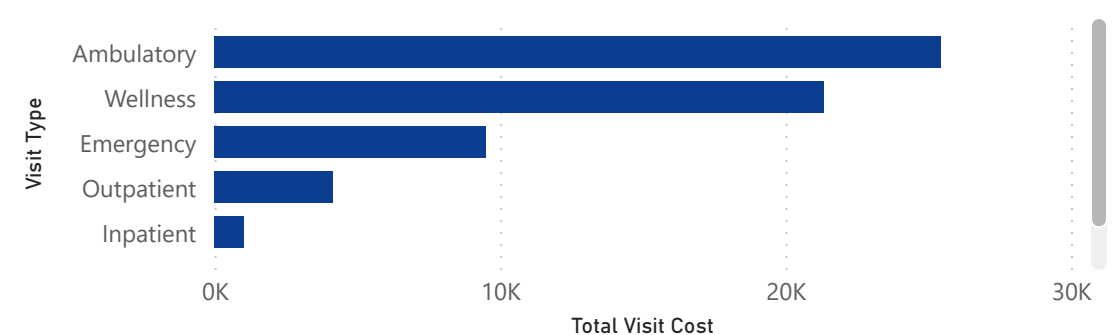
Avg Duration by Visit Type



Visits by Month

Visit Month	Total Visits	Avg Spend Amount
Jan	122	661.00
Dec	103	554.05
Apr	98	531.92
Mar	91	506.09
Feb	86	504.44
May	87	472.37
Total	1000	3,686.29

Visit Cost by Visit Type





Visit Type
All

Visit Year
All

Visit Mon...
All

Age_Gro...
All

Patient_Gender
All

Patient Marital Status
All

Patient City
All

117.96K

Total Revenue

1.55K

Revenue/Provider

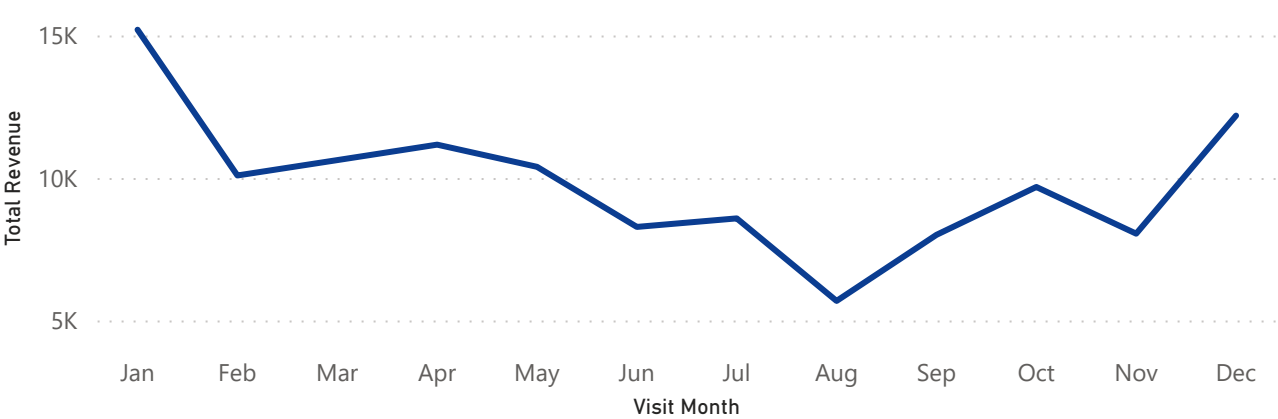
117.96

Revenue/Visit

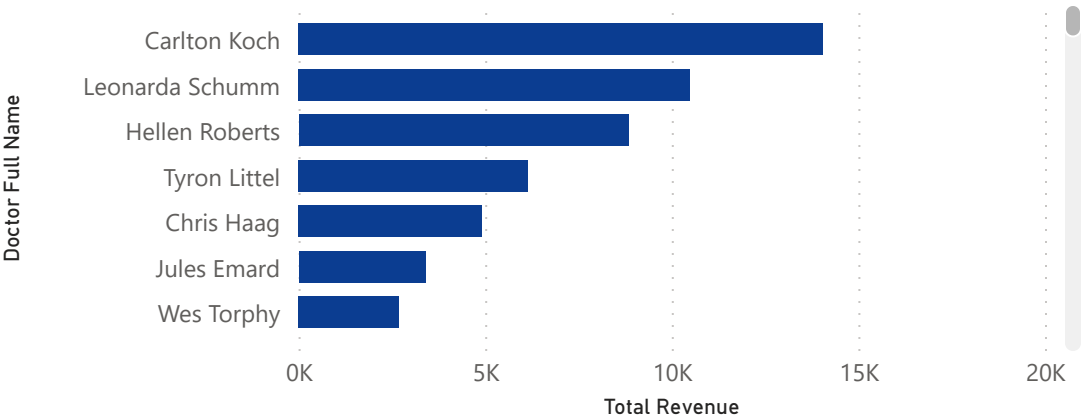
3.69K

Revenue/Patient

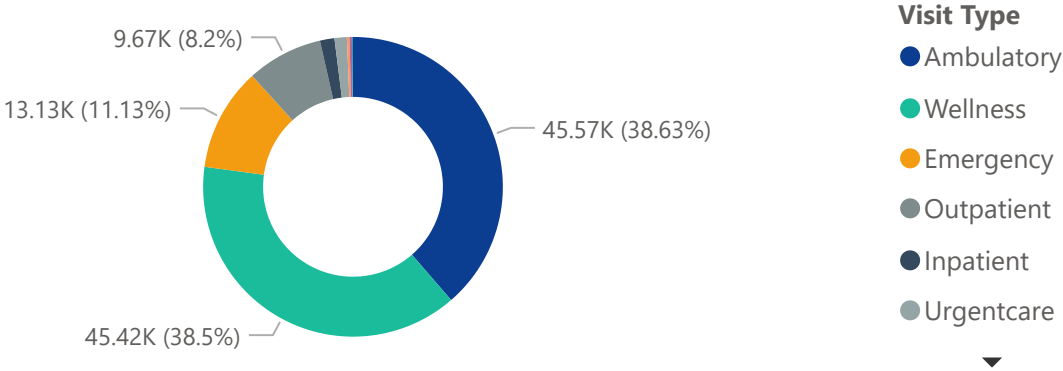
Monthly Revenue Trend



Revenue by Provider



Visits by Month



Top 5 Patients with Highest Spend

Patient Full Name	Total Revenue
Bailey Kutch	12,966.39
Claudio Baumbach	9,470.17
Constance Shanahan	8,134.61
Dani Braun	9,199.44
Tiffany Gutkowski	6,689.22
Total	46,459.83



Doctor Full Name

All

Visit Month

All

Visit Type

All

Patient Gender

All

Patient City

All

Visit Year

All

32

Patients Seen

1000

Total Visits

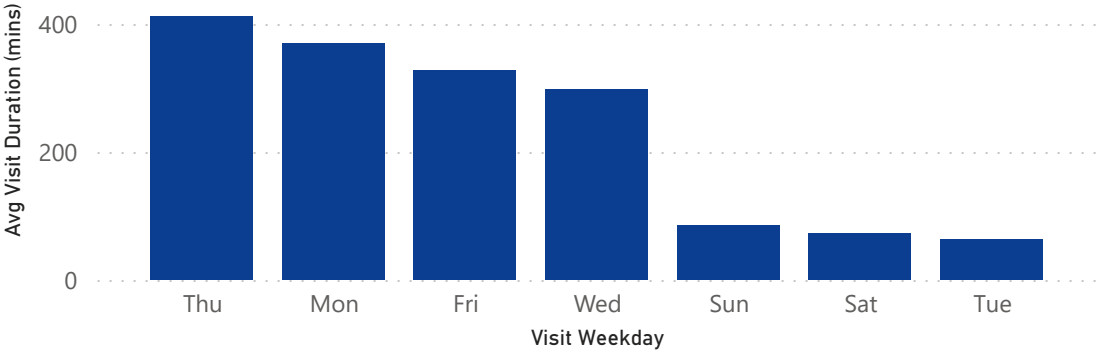
117.96K

Total Revenue

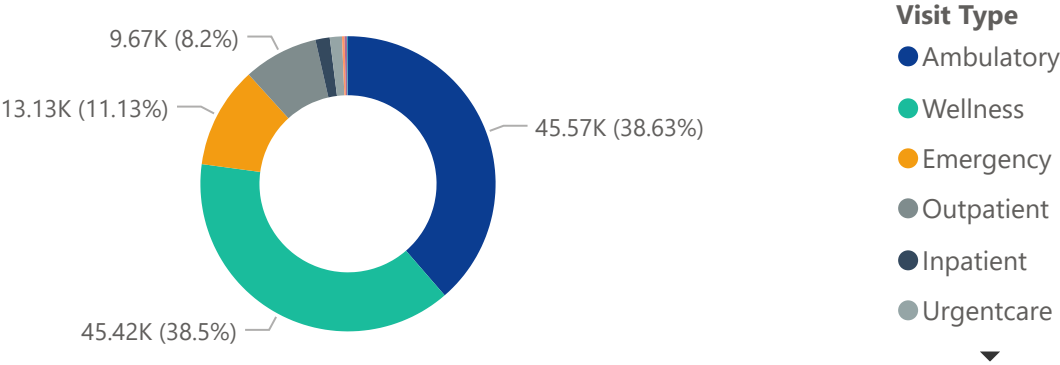
Visits Over Time



Avg Duration Trend



Revenue by Visit Type



Patients Seen by the Doctor

Doctor Full Name	Doctor Gender	Doctor Speciality	Doctor City	Patients Seen
Carlton Koch	M	General Practice	Tewksbury	4
Leonarda Schumm	F	General Practice	Framingham	4
Chris Haag	M	General Practice	Tewksbury	3
Damaris Funk	F	General Practice	Brockton	2
Eldridge Roob	M	General Practice	Brockton	2
Francisco Gusikowski	F	General Practice	Charlestown	2
Gabriel Reilly	F	General Practice	Fitchburg	2
Total				32