

# Sales Dashboard

## Region

Horn of Africa  
Levant  
Middle East  
North Africa

## Month

February  
March  
April  
May  
June  
July  
August  
September  
October  
November  
December



Total Sales  
**1 405 407**



Total Profit  
**298 121**



Profit %  
**21%**

## Top 5 Customers

1 **StarMall**  
328 292

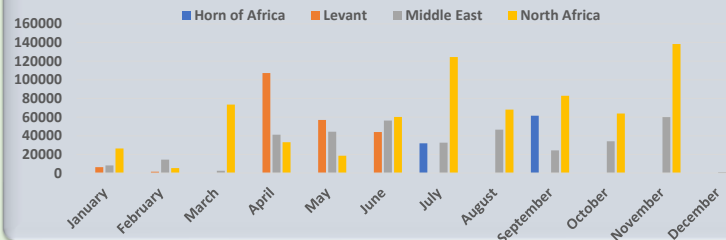
2 **Shopper's**  
292 293

3 **AliTech**  
269 315

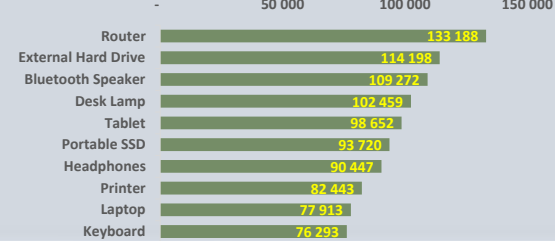
4 **TechMart**  
196 106

5 **CityEssent**  
92 096

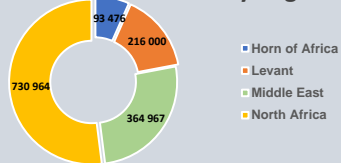
## Monthly Sales By Region



## Top 10 Sold Products



## Sales By Region



## Sales By Week



## Sales By Country

