

## Test run on 20 Dec 2020 05:54:60

### Summary

Test duration	20 sec
Scenarios created	10
Scenarios completed	10

### Scenario counts:

Load Test the API	10 (100%)
-------------------	-----------

### Codes

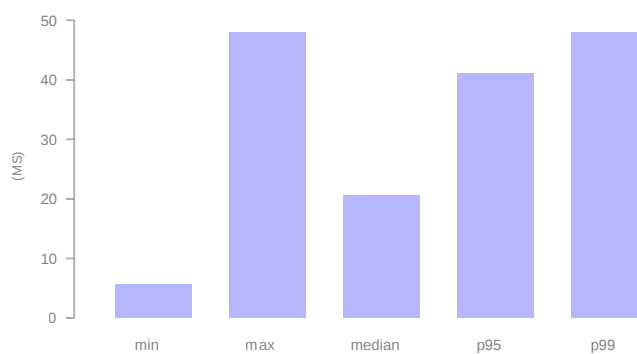
200 ( <a href="https://en.wikipedia.org/wiki/List_of_HTTP_status_codes#2xx_Success">https://en.wikipedia.org/wiki/List_of_HTTP_status_codes#2xx_Success</a> )	10
301 ( <a href="https://en.wikipedia.org/wiki/List_of_HTTP_status_codes#3xx_Redirection">https://en.wikipedia.org/wiki/List_of_HTTP_status_codes#3xx_Redirection</a> )	10

### Errors

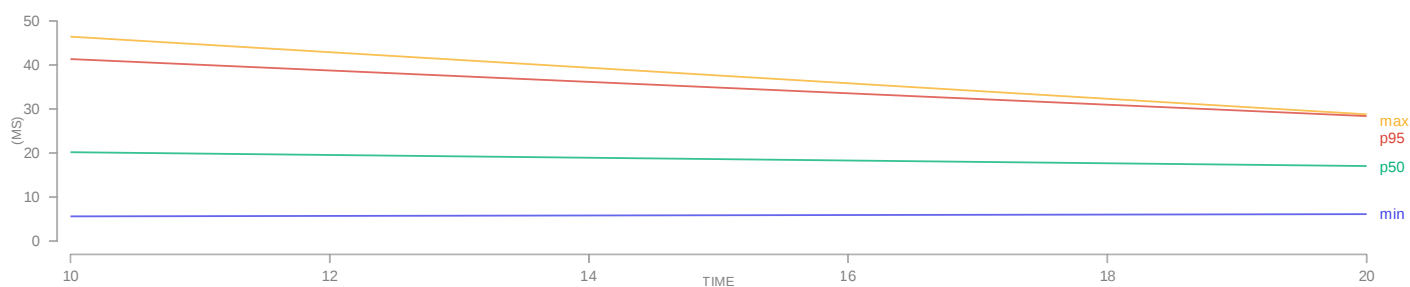
✓ Test completed without network or OS errors.

## Charts


### Overall Latency Distribution ⓘ



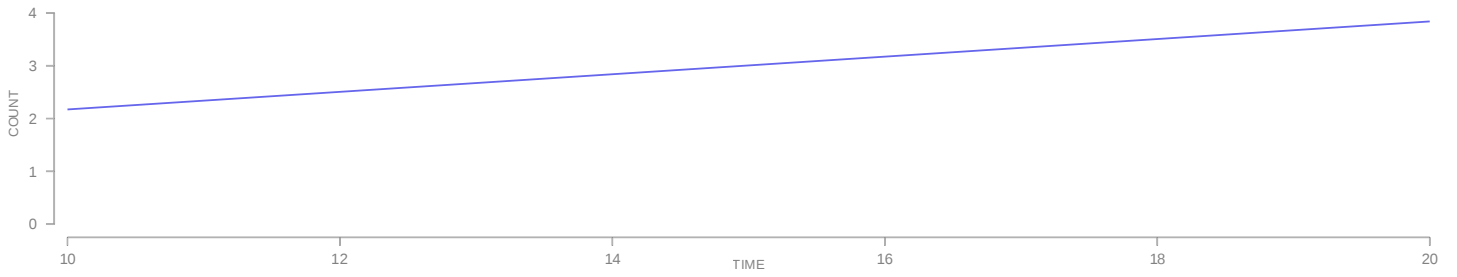
### Latency At Intervals ⓘ



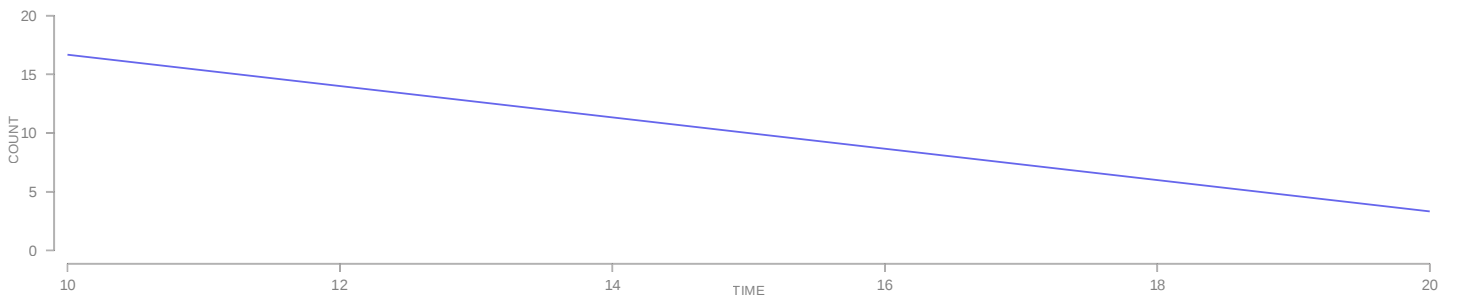
### Concurrent users ⓘ



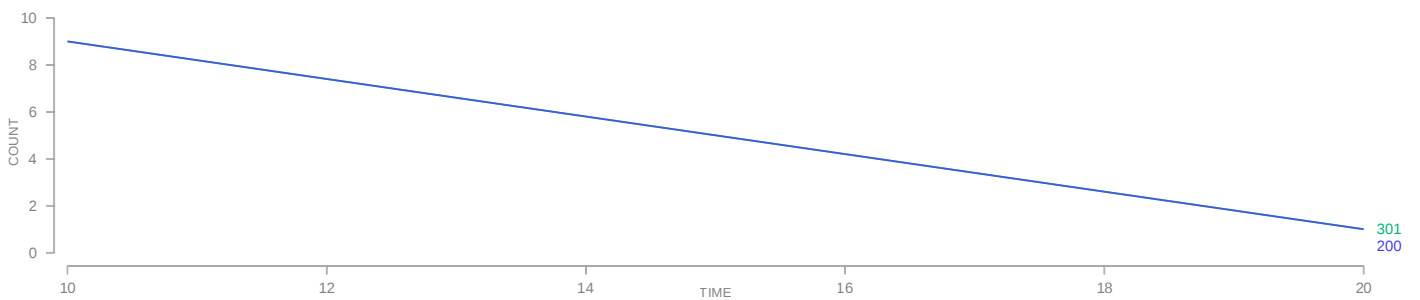
Mean RPS ?



RPS Count ?



HTTP codes ?



## Raw report data

This is the raw JSON stats output that the report was generated from.

```
1  {
2    "aggregate": {
3      "timestamp": "2020-12-20T05:54:58.600Z",
4      "scenariosCreated": 10,
5      "scenariosCompleted": 10,
6      "requestsCompleted": 20,
7      "latency": {
8        "min": 5.6,
9        "max": 48,
10       "median": 20.5,
11       "p95": 41.1,
12       "p99": 48
13     },
14     "rps": {
15       "count": 20,
16       "mean": 2.11
```

