

Real Estate Market Insights – Luxury Segment

Builder

All

3BHK

4BHK

5BHK+

Total Properties Sold

100K

Total Revenue Cr

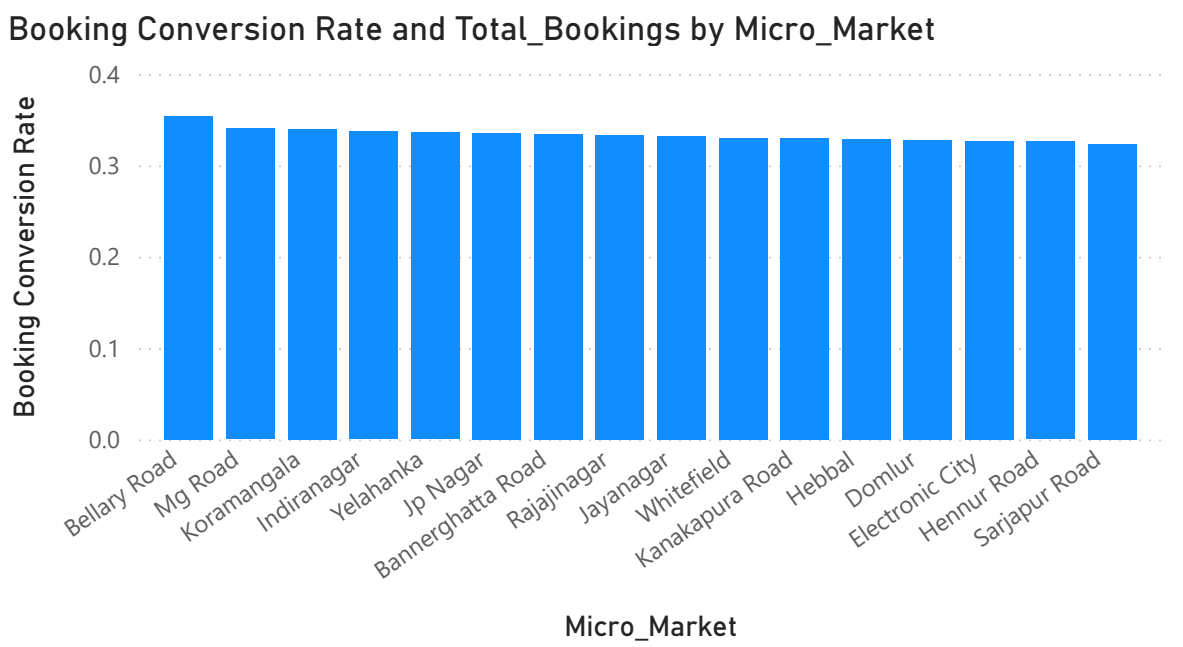
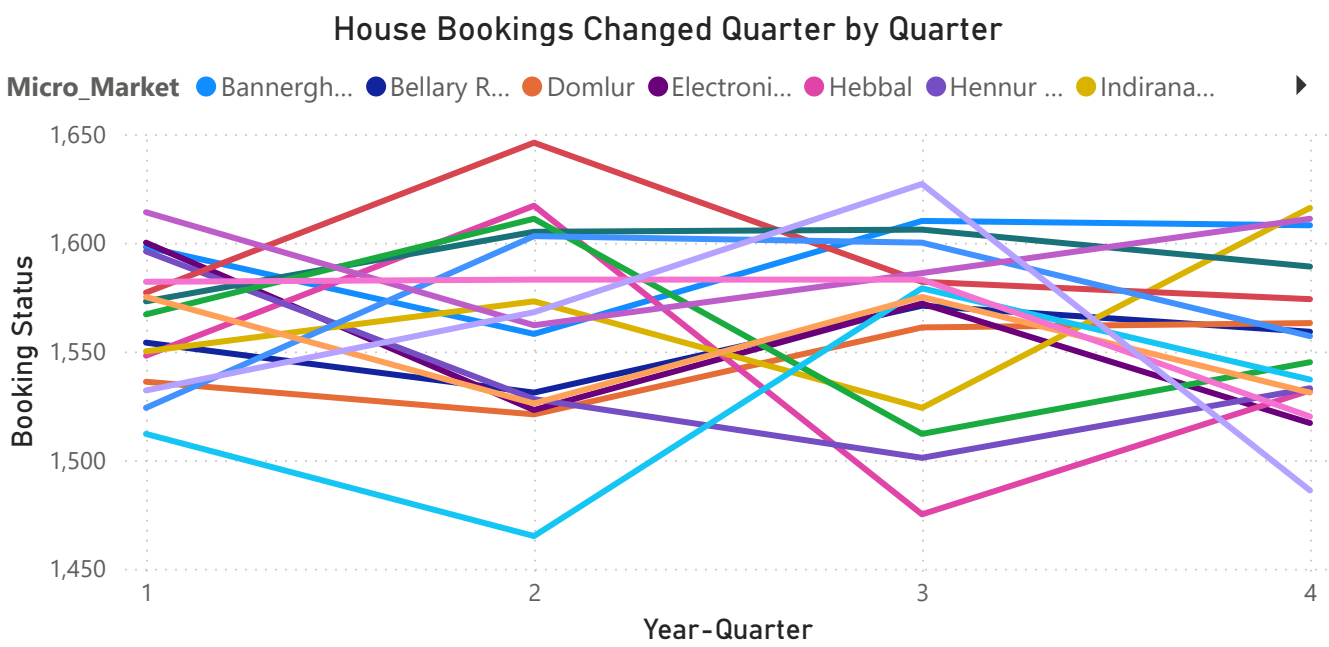
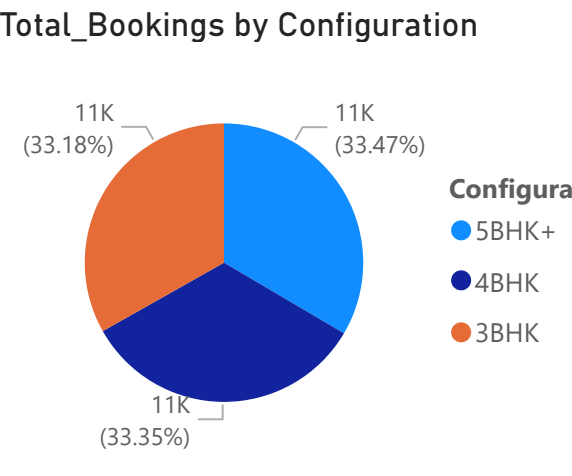
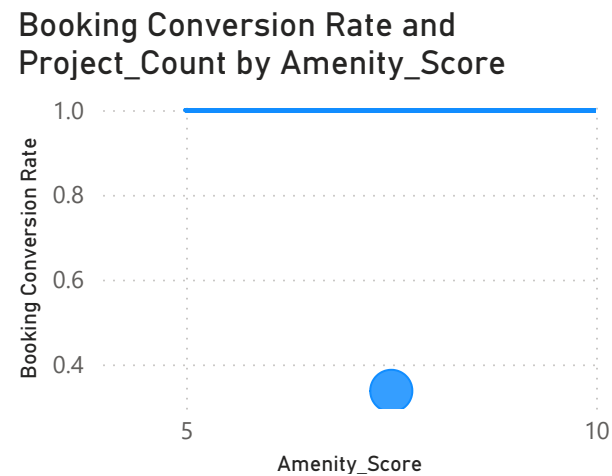
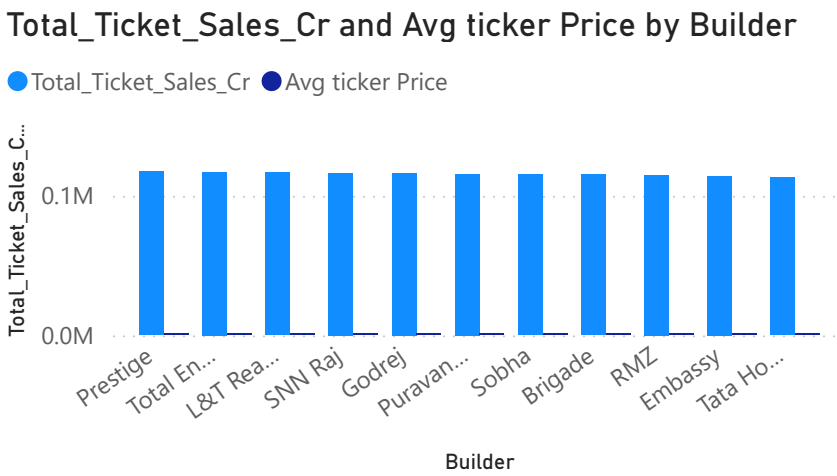
1.27M

Total Bookings

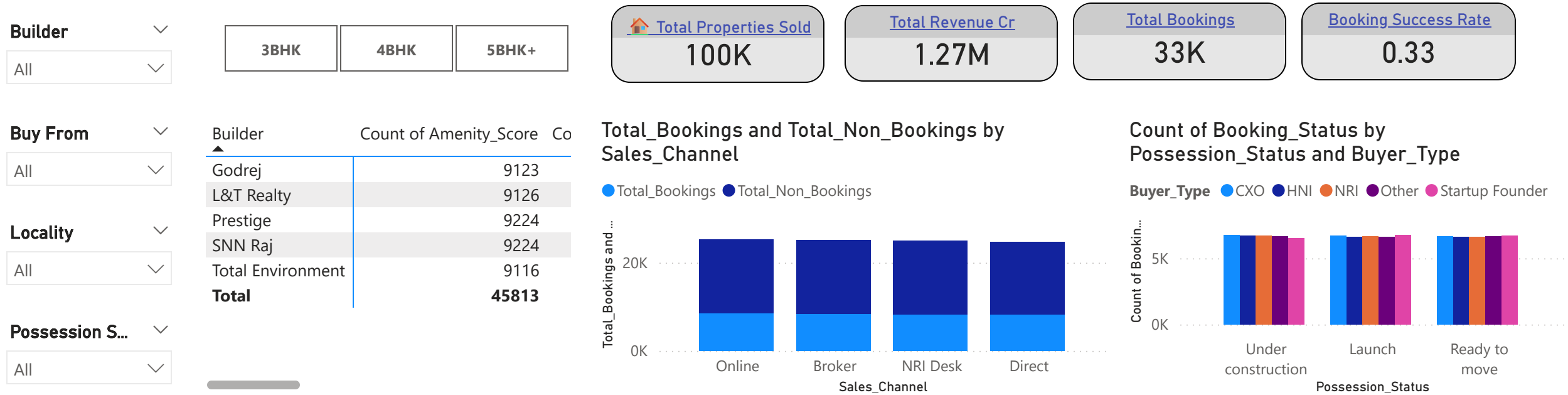
33K

Booking Success Rate

0.33



Real Estate Market Insights – Luxury Segment



Builder	1	2	3	4	Total
Total	3,17,236.37	3,19,439.86	3,18,171.28	3,17,125.77	12,71,973.28
Total Environment	28,950.82	29,168.74	28,707.96	30,001.88	1,16,829.41
Tata Housing	28,635.11	27,577.42	29,195.45	27,764.14	1,13,172.12
Sobha	29,377.25	28,143.75	29,053.73	28,712.06	1,15,286.79
SNN Raj	28,861.14	29,921.03	27,968.26	29,693.55	1,16,443.98
RMZ	28,906.95	28,728.40	28,736.85	28,310.43	1,14,682.64
Puravankara	28,336.36	28,481.50	29,272.76	29,490.45	1,15,581.07
Prestige	29,007.86	29,828.06	29,459.78	29,049.20	1,17,344.91
L&T Realty	29,285.14	29,156.68	29,444.58	28,772.94	1,16,659.34
Godrej	29,255.78	29,714.31	29,024.12	28,442.73	1,16,436.94
Embassy	27,476.08	28,827.22	28,125.00	27,066.06	1,11,494.36

