

SN Corp Dashboard

Order Date

01-01-2017

31-12-2020

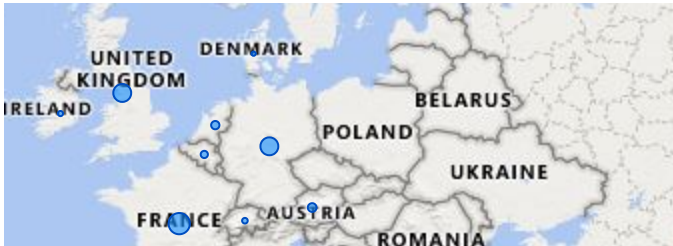
Ship Mode

☐ Economy

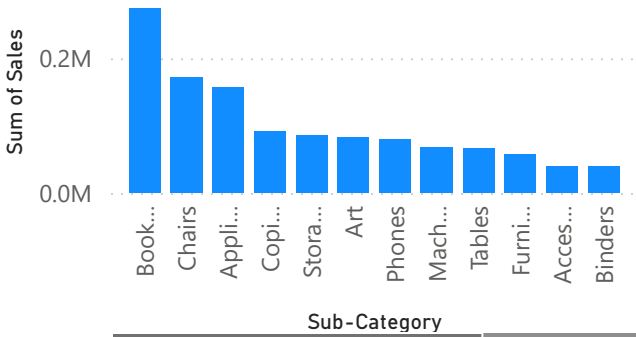
☐ Economy Plus

☐ Immediate

Sum of Sales by Country

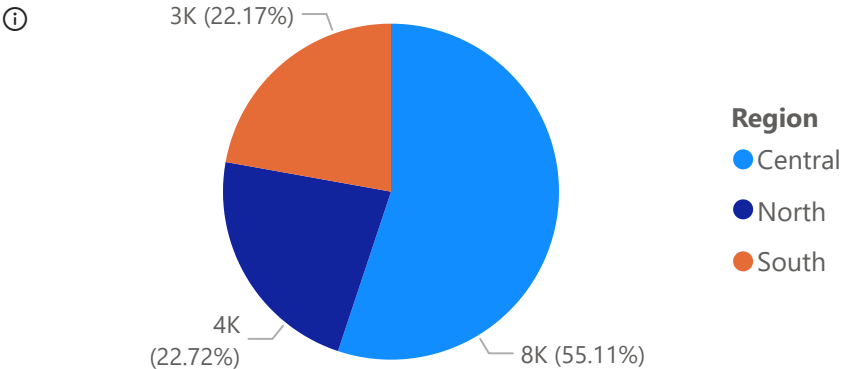


Sub-category sorted by total sale as clustered column chart



Customer Name	Sum of Sales	Sum of Cost	Sum of Profit
Aaron Bootman	1635	818	817
Aaron Cunningham	820	150	670
Aaron Davey	1862	1119	743
Aaron Macrossan	81	56	25
Abbie Perry	619	128	491
Abby Colebe	676	500	176
Abby Mei	1924	393	1531
Abby Muramats	1010	381	629
Abigail Humffray	744	461	283
Ada Dalton	773	565	208
Adam Bentley	3458	1807	1651
Total	1267564	640597	626967

Sum of Quantity by Region



1.3M

Sum of Sales

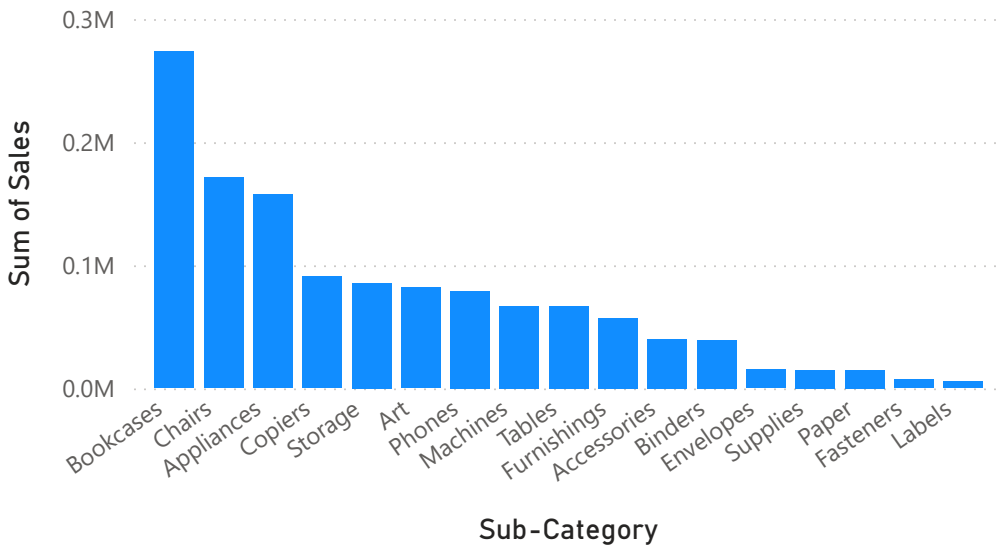
627.0K

Sum of Profit

627.0K

Sum of Profit

Sum of Sales, Sum of Profit and Sum of Quantity by Sub-Category



Count of Order ID by Year and Quarter

