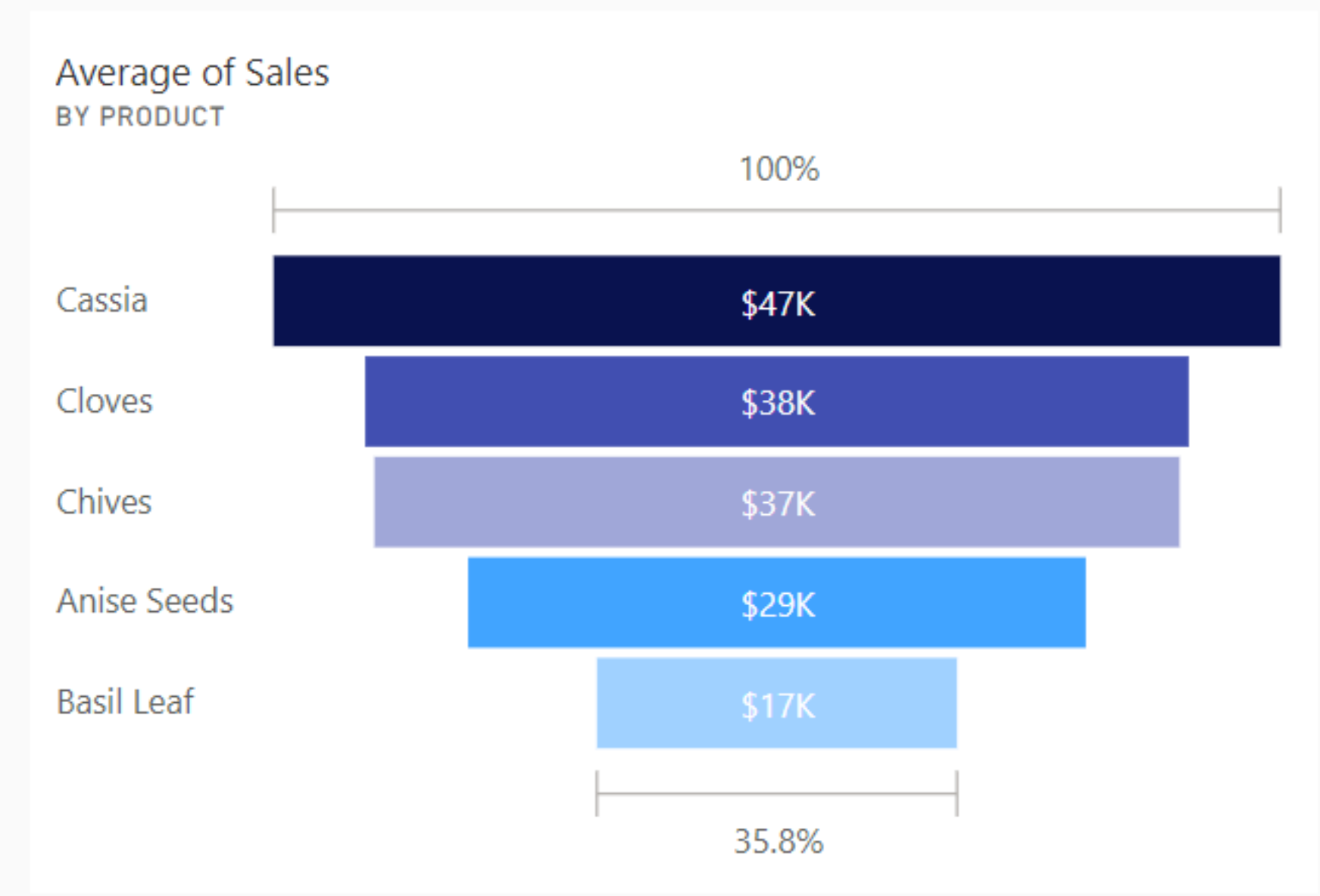


Ask a question about your data



Spice Sales Dashboard
SEOJUN KIM

Sum of Sales

\$539K

Max of Sales

BY PRODUCT, QUARTER

Product	Qtr1	Qtr2	Qtr3	Qtr4	Total
Anise Seeds	\$12,776	\$12,600	\$12,900	\$13,400	\$13,400
Basil Leaf	\$15,435	\$17,345	\$18,200	\$16,982	\$18,200
Cassia	\$50,764	\$52,089	\$53,921	\$54,824	\$54,824
Total	\$50,764	\$52,089	\$53,921	\$54,824	\$54,824



Home

Workspaces

My workspace

Untitled report

Spice Sales Dashboard

Herb Sales Report...

va

Sales BTM ASG10

Power BI

FileExportShareChat in TeamsExplore this dataGet insightsSubscribe to reportSet alertEditCopilot

Product	Quarter	Sum of Sales	Region
Anise Seeds	Qtr1	\$26,000	Central
Anise Seeds	Qtr2	\$33,112	Central
Anise Seeds	Qtr3	\$28,874	Central
Anise Seeds	Qtr4	\$27,220	Central
Basil Leaf	Qtr1	\$13,800	Central
Basil Leaf	Qtr2	\$15,080	Central
Basil Leaf	Qtr3	\$12,821	Central
Basil Leaf	Qtr4	\$16,363	Central
Cassia	Qtr1	\$45,000	Central
Cassia	Qtr2	\$43,983	Central
Cassia	Qtr3	\$46,343	Central
Cassia	Qtr4	\$45,892	Central
Chives	Qtr1	\$18,300	Central
Chives	Qtr2	\$25,034	Central
Chives	Qtr3	\$28,679	Central
Chives	Qtr4	\$25,655	Central
Cloves	Qtr1	\$20,343	Central
Cloves	Qtr2	\$24,000	Central
Cloves	Qtr3	\$23,034	Central
Cloves	Qtr4	\$19,765	Central
Total		\$539,298	

\$539K

Sum of Sales

Sum of Sales by Product and Quarter

Product

Anise Seeds

Basil Leaf

Cassia

Chives

Cloves

Sum of Sales by Product

Cassia

Anise Seeds

Chives

Cloves

Basil Leaf

Filters

Search

Filters on this page

Region

is Central

Home

Workspaces

My workspace

Untitled report

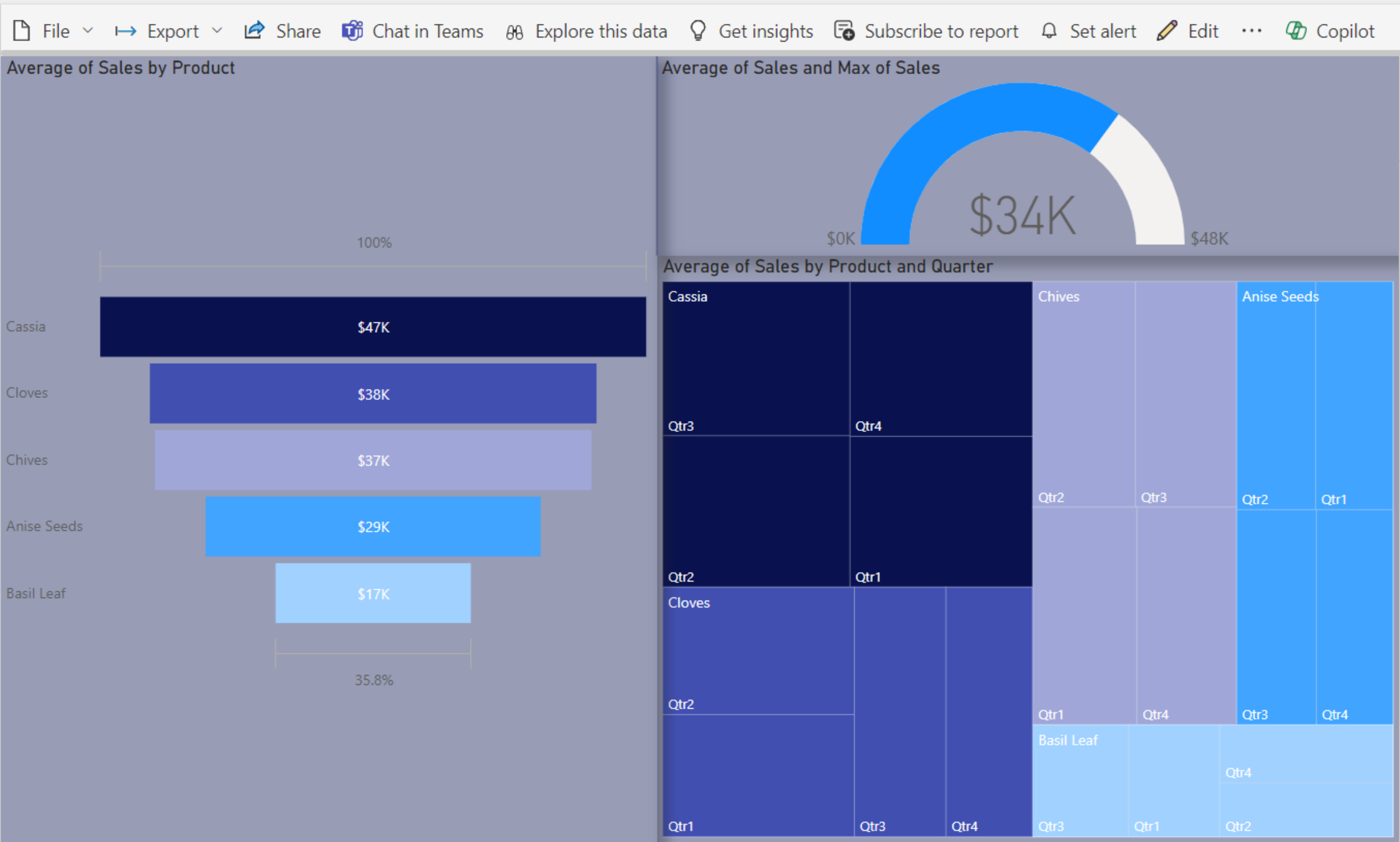
Spice Sales Dashboard

Herb Sales Report...

va

Sales BTM ASG10

Power BI



Home

Workspaces

My workspace

Untitled report

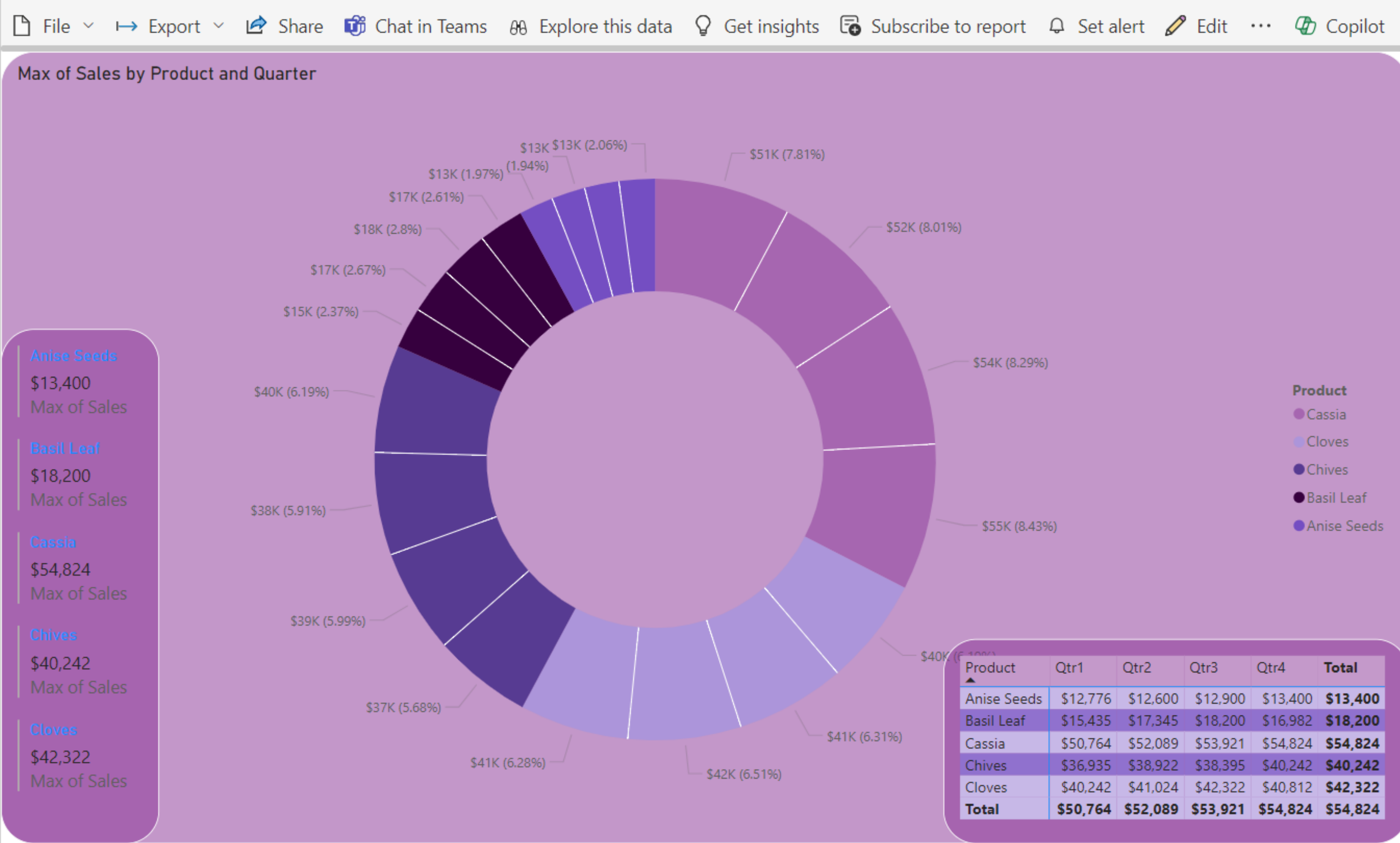
Spice Sales Dashboard

Herb Sales Report...

va

Sales BTM ASG10

Power BI



Filters

Search

Filters on this page

Region

is South

84%