

Master

Test Cases

User registration 5

C38: Successful registration with valid data

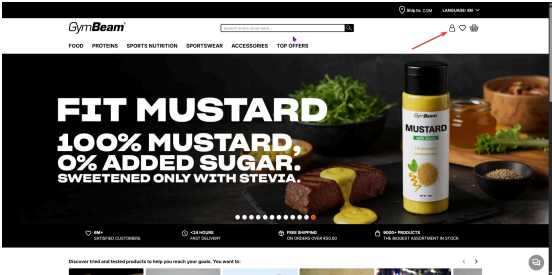
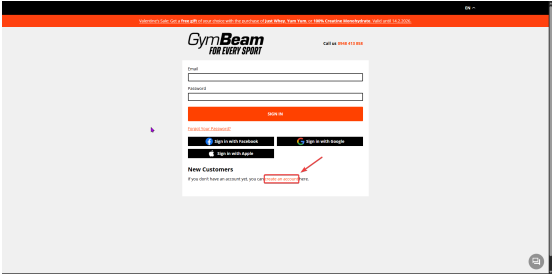
Type	Priority	Estimate	References
Functional	High	None	None
Automation Type	Is Automated		
None	No		
Test Case Labels			

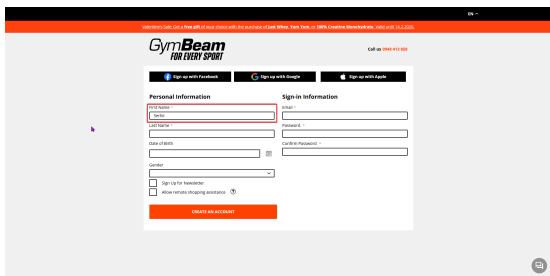
Preconditions

User is on the website.

Website - <https://gymbeam.com/>

Steps

1	Click on icon that looks like a person in the upper right corner.	The login page opens.
		
2	Click on "create an account".	The registration page opens.
		
3	Enter a valid First Name.  First Name: Serhii	No error message.

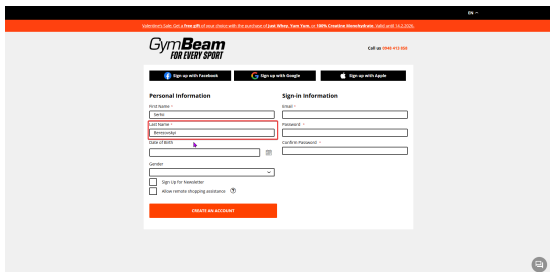


The screenshot shows the GymBeam registration page. The 'Personal Information' section has fields for First Name, Last Name, Email Address, Password, and Confirm Password. The 'Last Name' field is highlighted with a red border. Below these fields are checkboxes for 'Sign Up for Newsletter' and 'Allow remote shipping assistance', and a 'CREATE AN ACCOUNT' button.

4 Enter a valid Last Name.

No error message.

Last Name: Berezovslyi

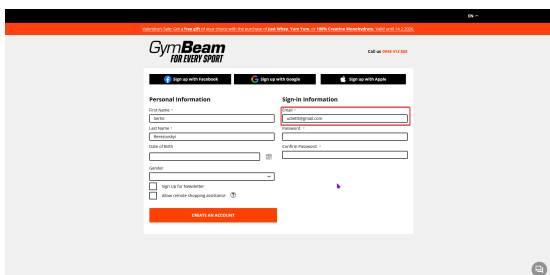


The screenshot shows the GymBeam registration page. The 'Last Name' field is highlighted with a red border. The 'Email Address' field is also highlighted with a red border. The 'Password' and 'Confirm Password' fields are also highlighted with red borders. The 'CREATE AN ACCOUNT' button is visible at the bottom.

5 Enter a valid email address.

No error message.

Email: udiett@gmail.com

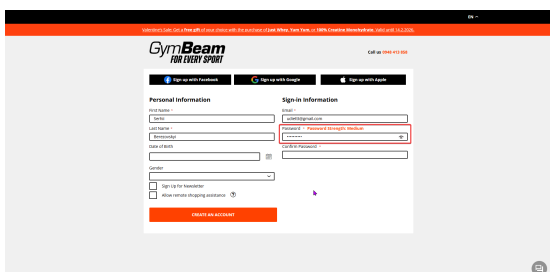


The screenshot shows the GymBeam registration page. The 'Email Address' field is highlighted with a red border. The 'Last Name' field is also highlighted with a red border. The 'Password' and 'Confirm Password' fields are also highlighted with red borders. The 'CREATE AN ACCOUNT' button is visible at the bottom.

6 Enter a valid password.

Password is correct, no error message.

Password: Kksksz12345

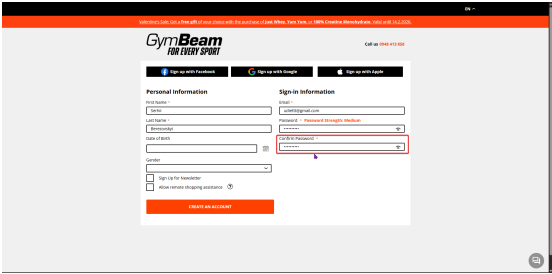


The screenshot shows the GymBeam registration page. The 'Password' and 'Confirm Password' fields are highlighted with red borders. The 'Last Name' field is also highlighted with a red border. The 'Email Address' field is also highlighted with a red border. The 'CREATE AN ACCOUNT' button is visible at the bottom.

7

Confirm password.

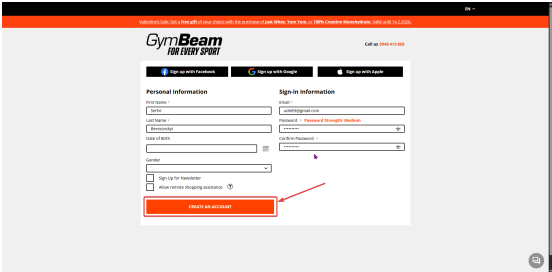
Password: Kkskz12345



Password is correct, no error message.

8

Click "create an account" button.



User account is created successfully. User is logged in or redirected to the login page.

C39: Registration with empty required fields

Type	Priority	Estimate	References
Other	Medium	None	None
Automation Type	Is Automated		
None	No		
Test Case Labels			

Preconditions

User is on the website.

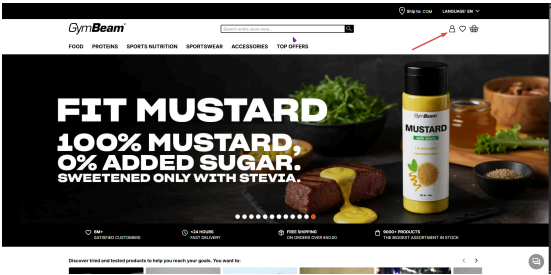
Website - <https://gymbeam.com/>

Steps

1

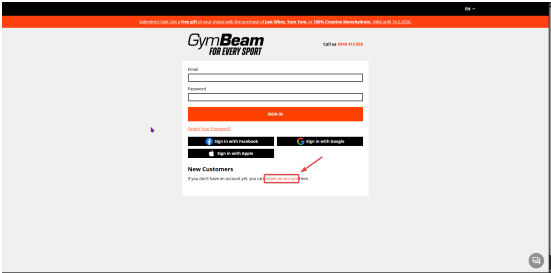
Click on icon that looks like a person in the upper right corner.

The login page opens.



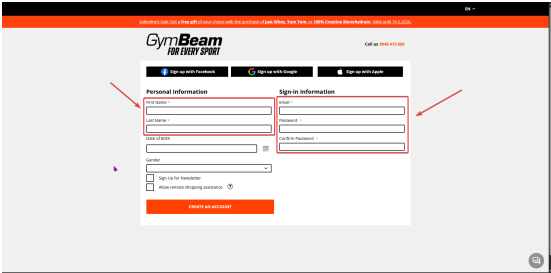
2 Click on "create an account" button.

The registration page opens.



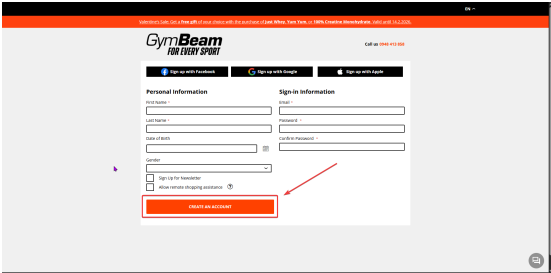
3 Leave all required fields empty.

All required fields are empty.



4 Click "create an account" button.

Registration is not completed. Validation messages are displayed for required fields.



C40: Registration with invalid email format

Type	Priority	Estimate	References
Functional	High	None	None
Automation Type	Is Automated		
None	No		

## Test Case Labels

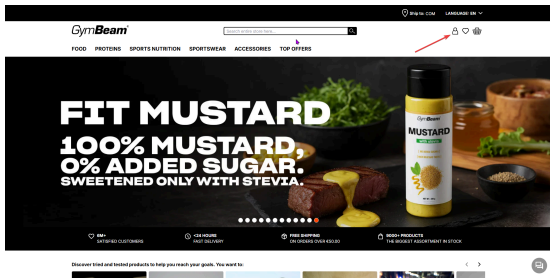
## Preconditions

User is on the website.

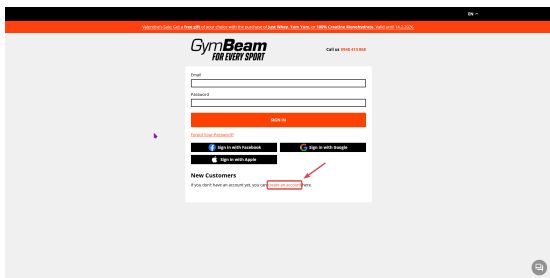
Website - <https://gymbeam.com/>

## Steps

- 1 Click on icon that looks like a person in the upper right corner. The login page opens.

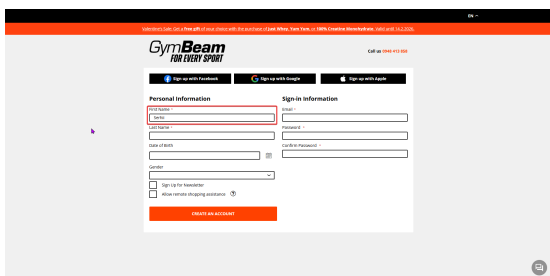


- 2 Click on "create an account" button. The registration page opens.



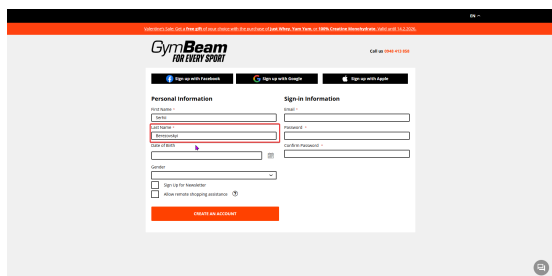
- 3 Enter a valid First Name. No error message.

First Name: Serhii



- 4 Enter a valid Last Name. No error message.

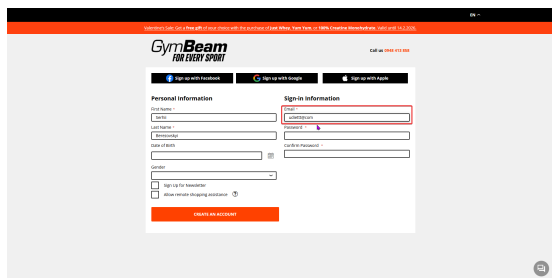
Last Name: Berezovslyi



5 Enter invalid email address.

An error message is displayed.

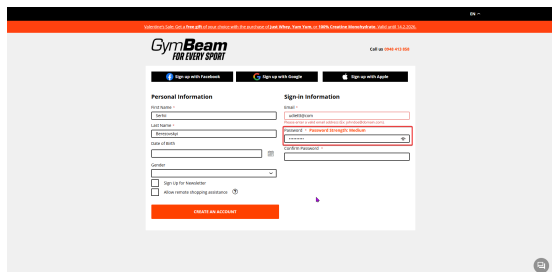
Email: udiettt@com



6 Enter a valid password.

Error message is not displayed.

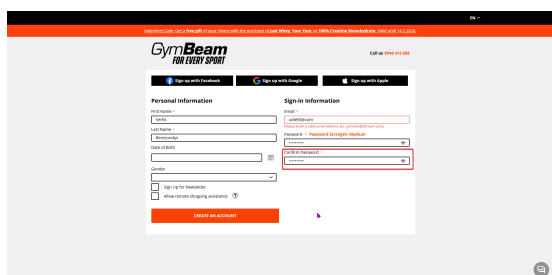
Password: Kkszs12345



7 Confirm password.

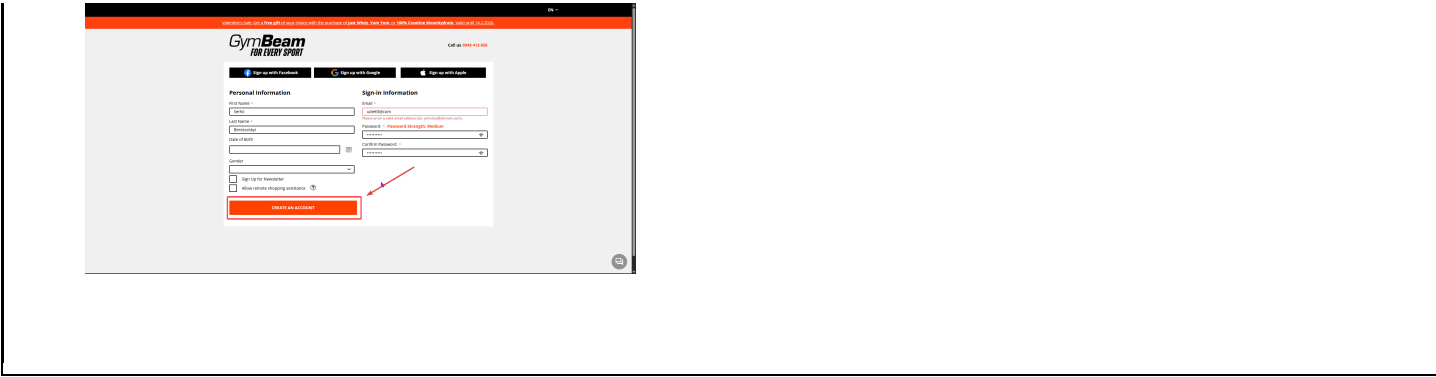
Succed confirmation of password.

Password: Kkszs12345



8 Click "create an account" button.

Registration is not completed. Error message about invalid email format is displayed.



C41: Registration with already registered email

Type	Priority	Estimate	References
Functional	High	None	None
Automation Type	Is Automated		
None	No		
Test Case Labels			

Preconditions

User is on the website.

Website - <https://gymbeam.com/>

Steps

1

Click on icon that looks like a person in the upper right corner.

The login page opens.

2

Click on "create an account" button.

The registration page opens.

3 Enter a valid First Name.

No error message.

First Name: Serhii

4 Enter a valid Last Name.

No error message.

Last Name: Berezovslyi

5 Enter an email that is already registered.

No error message.

Email: udietttt@gmail.com

6 Enter a valid password.

Password is correct, no error message.

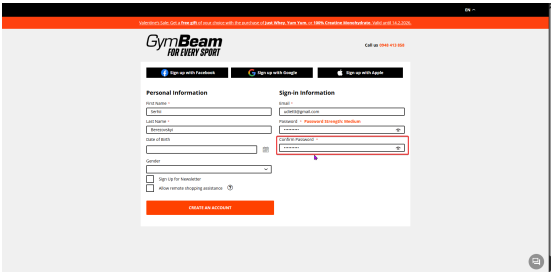
Password: Kksksz12345

7 Confirm password.

Password is correct, no error message.

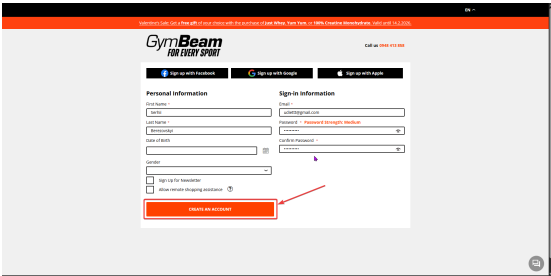
Password: Kksksz12345





8 Click "create an account" button.

Registration is not completed. Error message indicating email already exists is displayed.



C42: Password and Confirm Password mismatch

Type	Priority	Estimate	References
Functional	High	None	None
Automation Type	Is Automated		
None	No		
Test Case Labels			

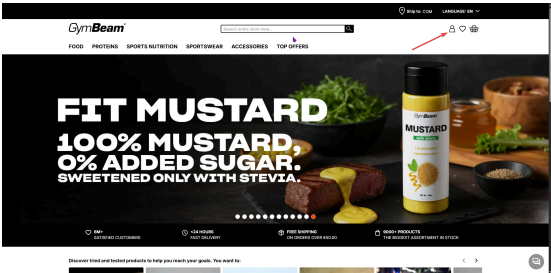
Preconditions

User is on the website.

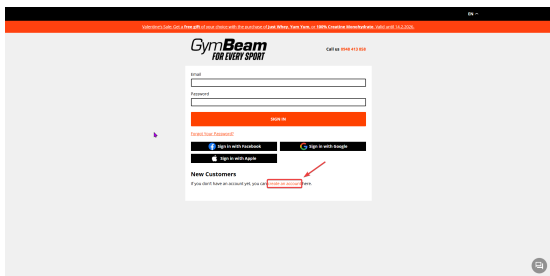
Website - <https://gymbeam.com/>

Steps

1 Click on icon that looks like a person in the upper right corner. The login page opens.



2 Click on "create an account". The registration page opens.

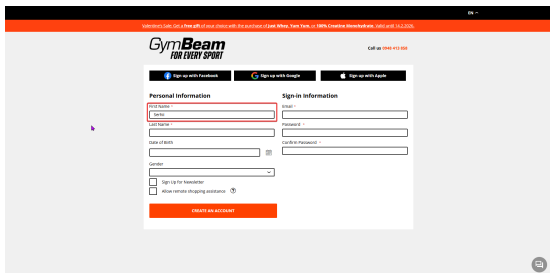


3

Enter a valid First Name.

No error message.

First Name: Serhii

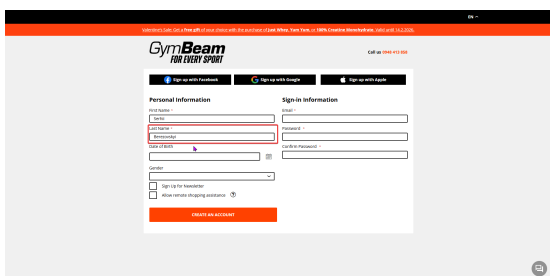


4

Enter a valid Last Name.

No error message.

Last Name: Berezovslyi

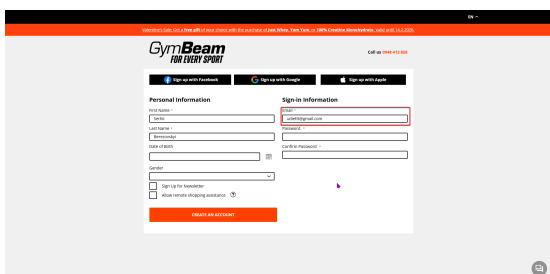


5

Enter a valid email address.

No error message.

Email: udiетtt@gmail.com



6

Enter a valid password.

Password is correct, no error message.

Password: Kksksz12345

**GymBeam**  
FOR EVERY SPORT

Personal Information

First Name:

Last Name:

Username:

Date of Birth:

Gender:

☐ Sign up for Newsletter

☐ Allow remote shipping assistance

**CREATE AN ACCOUNT**

Sign-in Information

Email:

Password:  Password Strength: Weak

Confirm Password:  Password Strength: Weak

**CREATE AN ACCOUNT**

7

Enter invalid confirmation password.

Password mismatch error message is displayed.

Password: Kksksz12346

**GymBeam**  
FOR EVERY SPORT

Personal Information

First Name:

Last Name:

Username:

Date of Birth:

Gender:

☐ Sign up for Newsletter

☐ Allow remote shipping assistance

**CREATE AN ACCOUNT**

Sign-in Information

Email:

Password:  Password Strength: Weak

Confirm Password:  Password Strength: Weak

**CREATE AN ACCOUNT**

8

Registration is not completed. Password mismatch error message is displayed.

**GymBeam**  
FOR EVERY SPORT

Personal Information

First Name:

Last Name:

Username:

Date of Birth:

Gender:

☐ Sign up for Newsletter

☐ Allow remote shipping assistance

**CREATE AN ACCOUNT**

Sign-in Information

Email:

Password:  Password Strength: Weak

Confirm Password:  Password Strength: Weak

**CREATE AN ACCOUNT**

Click "create an account" button.