

Maven Pizza Data Report

17/11/2022

1. The table below illustrates the Amount of pizzas ordered and their Prices per Week in Maven Pizza:

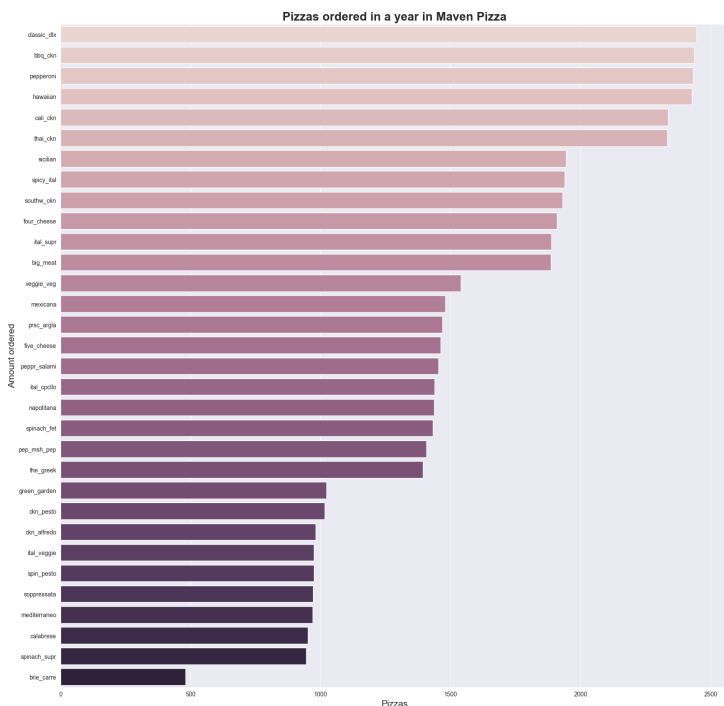
Week	Amount_ordered	Price
0	491	8210.85
1	974	15942.25
2	926	15157.30
3	989	16050.65
4	883	14778.75
5	1035	17033.00
6	1001	16521.40
7	968	15924.95
8	976	16098.30
9	778	12940.95
10	1076	17842.85
11	987	16098.85
12	898	14754.50
13	1046	17256.00
14	1020	16844.40
15	1007	16815.80
16	965	15937.15
17	893	14787.15
18	958	15670.85
19	1086	17751.35
20	921	15341.50
21	947	15710.55
22	977	16204.75
23	911	15015.45
24	945	15717.25
25	954	15785.30
26	1004	16557.45
27	1064	17547.50
28	977	16238.50
29	991	16341.35
30	909	14912.70
31	923	15065.95
32	1024	16641.30
33	977	15972.70
34	906	15002.00
35	848	14001.60
36	1033	17021.95
37	1007	16477.65
38	644	10628.85
39	1052	17571.60
40	798	13195.55
41	966	15838.05
42	851	14132.40
43	799	13142.60
44	996	16494.55
45	961	15788.70
46	946	15635.40
47	1168	19335.10
48	918	15024.35
49	964	15863.85
50	960	15810.45
51	777	12835.80
52	630	10440.35



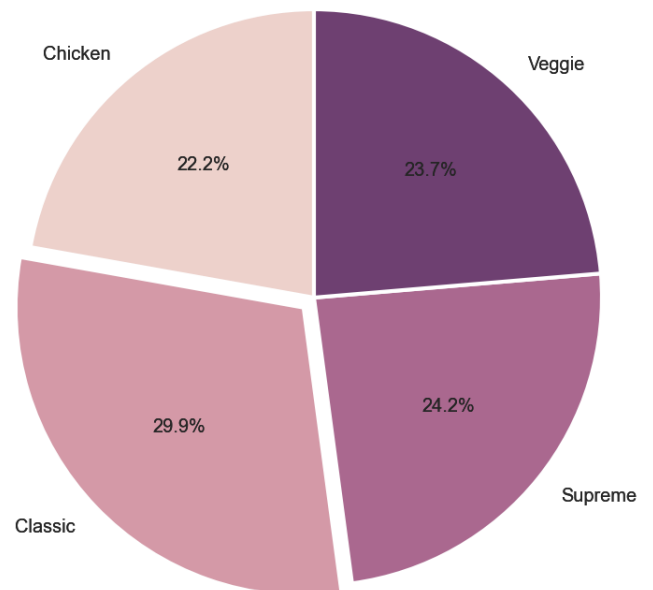
Maven Pizza Data Report

17/11/2022

2. The visualisations below show the Total Amount of pizzas ordered Annually and by Type:

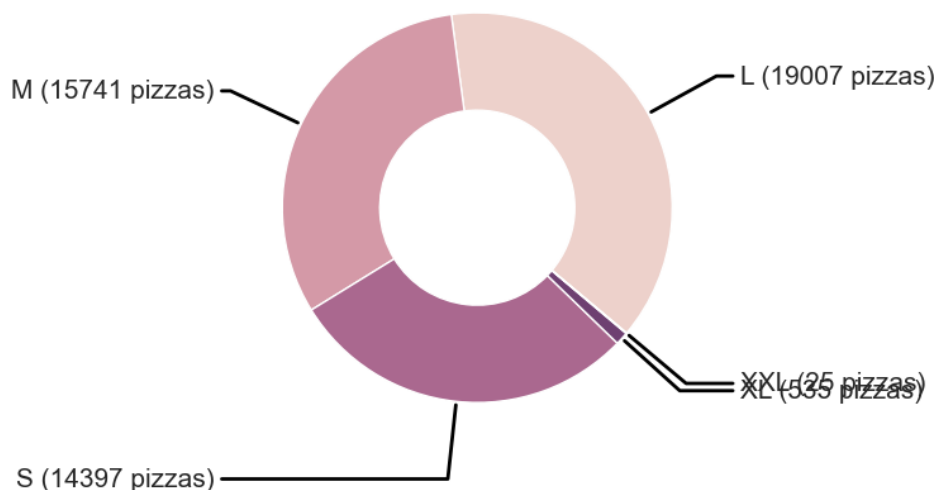


Amount of pizzas ordered in a year by Category



3. The pie below shows the Amount of pizzas ordered Annually by their Sizes:

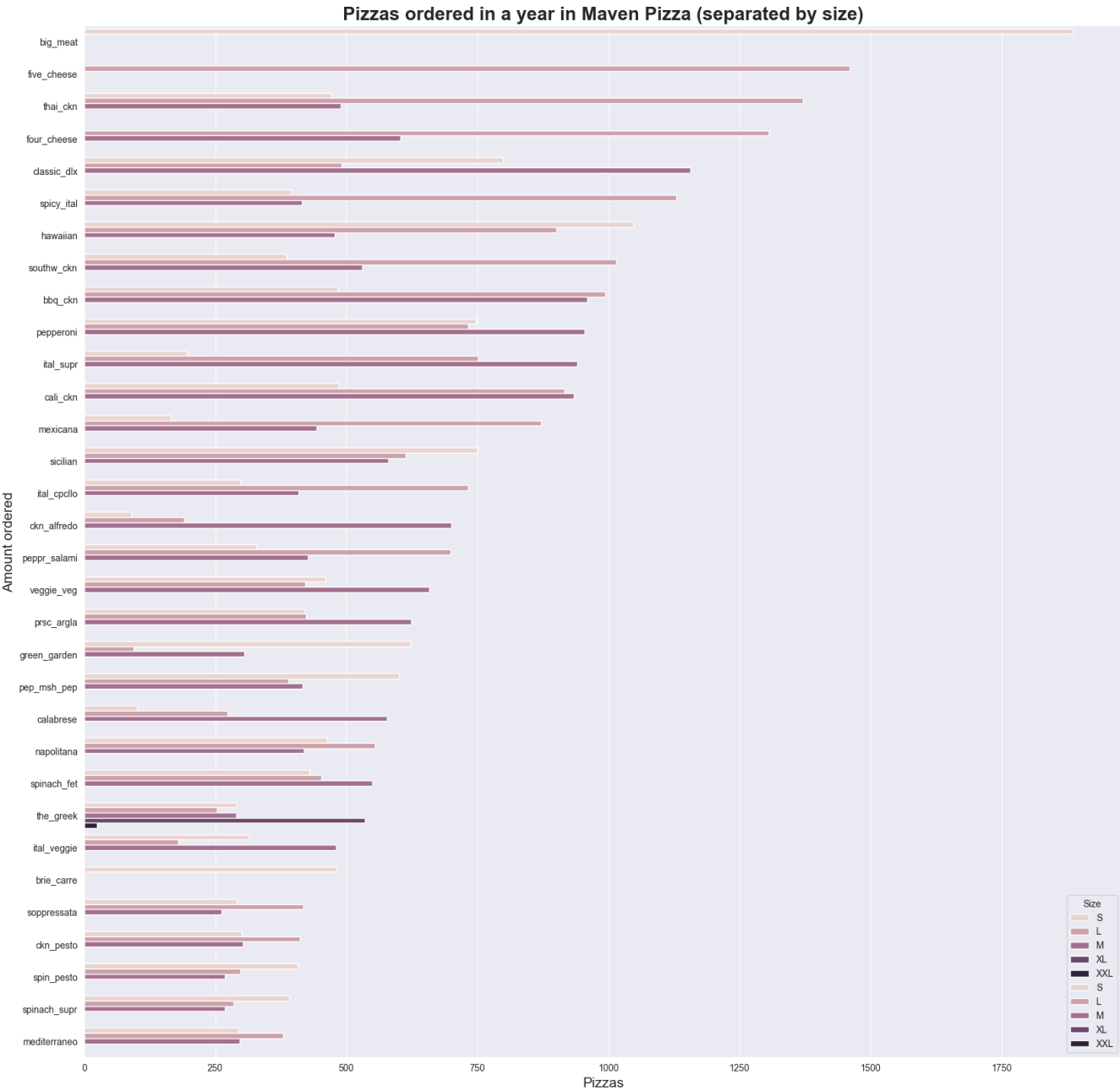
Amount of pizzas ordered in a year by Size



Maven Pizza Data Report

17/11/2022

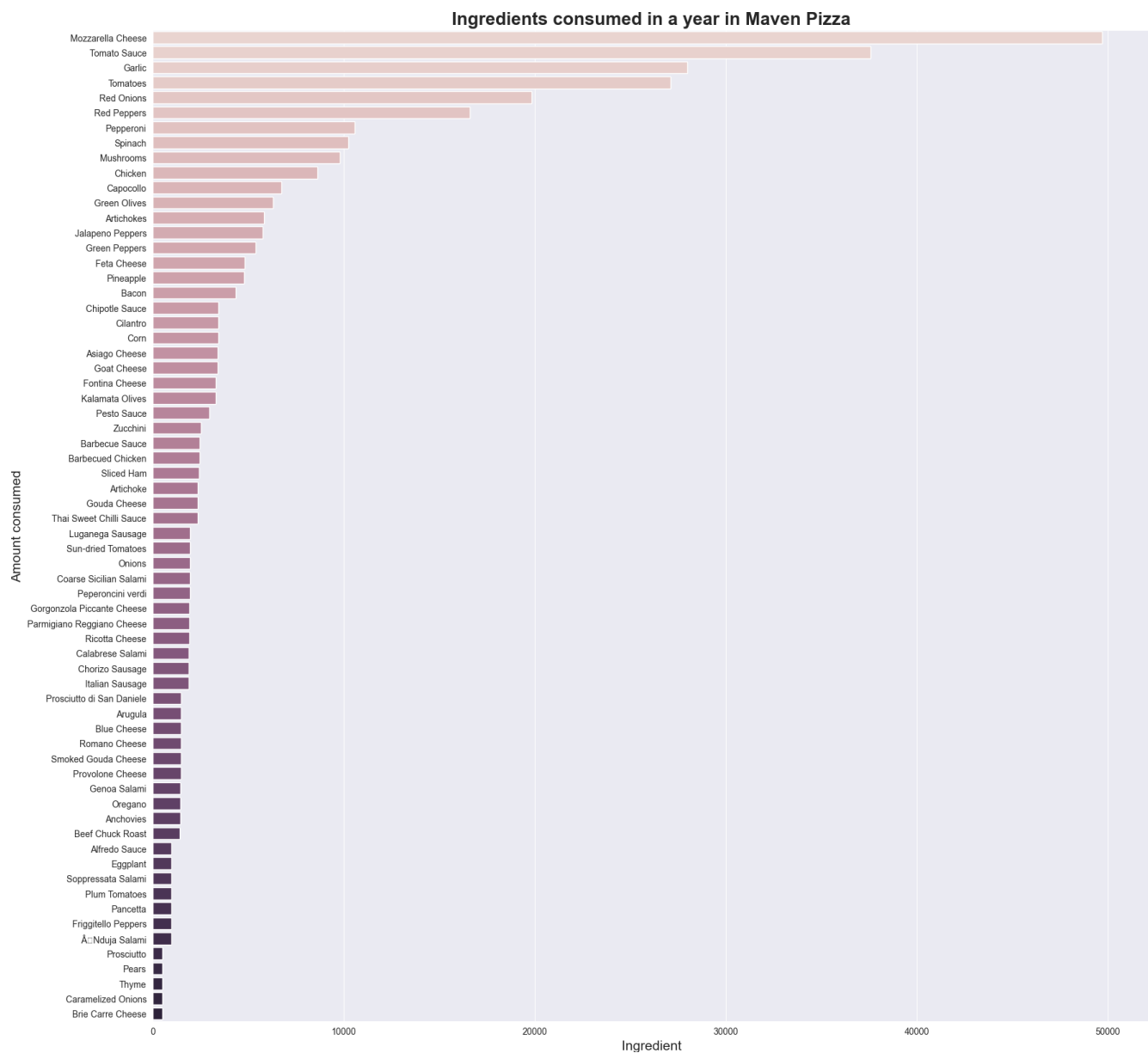
4. The barplot below show the Total Amount of pizzas ordered Annually with their Sizes:



Maven Pizza Data Report

17/11/2022

5. The barplot below show the Total Amount of Ingredients consumed Annually:



Maven Pizza Data Report

17/11/2022

6. With the given values we can vaguely predict the following amounts for any week:

	Amount
Alfredo Sauce	18.0
Anchovies	27.0
Artichoke	45.0
Artichokes	109.0
Arugula	29.0
Asiago Cheese	63.0
Bacon	82.0
Barbecue Sauce	47.0
Barbecued Chicken	47.0
Beef Chuck Roast	26.0
Blue Cheese	27.0
Brie Carre Cheese	9.0
Calabrese Salami	35.0
Capocollo	129.0
Caramelized Onions	9.0
Chicken	166.0
Chipotle Sauce	62.0
Chorizo Sausage	36.0
Cilantro	62.0
Coarse Sicilian Salami	36.0
Corn	62.0
Eggplant	20.0
Feta Cheese	93.0
Fontina Cheese	63.0
Friggitello Peppers	17.0
Garlic	546.0
Genoa Salami	28.0
Goat Cheese	63.0
Gorgonzola Piccante Cheese	37.0
Gouda Cheese	45.0
Green Olives	118.0
Green Peppers	103.0
Italian Sausage	36.0

	Amount
Jalapeno Peppers	112.0
Kalamata Olives	63.0
Luganega Sausage	36.0
Mozzarella Cheese	964.0
Mushrooms	190.0
Onions	36.0
Oregano	27.0
Pancetta	17.0
Parmigiano Reggiano Cheese	37.0
Pears	9.0
Peperoncini verdi	37.0
Pepperoni	205.0
Pesto Sauce	57.0
Pineapple	89.0
Plum Tomatoes	18.0
Prosciutto	9.0
Prosciutto di San Daniele	29.0
Provolone Cheese	27.0
Red Onions	382.0
Red Peppers	311.0
Ricotta Cheese	37.0
Romano Cheese	27.0
Sliced Ham	47.0
Smoked Gouda Cheese	27.0
Soppressata Salami	18.0
Spinach	197.0
Sun-dried Tomatoes	36.0
Thai Sweet Chili Sauce	44.0
Thyme	9.0
Tomato Sauce	728.0
Tomatoes	525.0
Zucchini	47.0
Anduja Salami	17.0