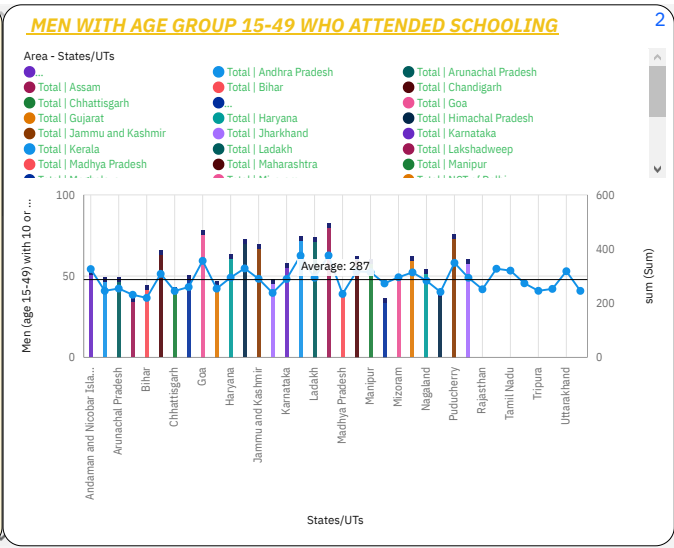




- States/UTs Lakshadweep has the highest values of both Men (age 15-49) with 10 or more years of schooling (%) and average.
- The total number of results for States/UTs, across all States/UTs, is 36.
- Over all values of States/UTs, the sum of Men (age 15-49) with 10 or more years of schooling (%) is nearly two thousand
- The summed values of Men (age 15-49) with 10 or more years of schooling (%) range from 29.4 to 80.9.
- sum ranges from 219.4, when States/UTs is Bihar, to 376.3, when States/UTs is Lakshadweep.



Filter(s) applied to the visualization(s) on the previous page:

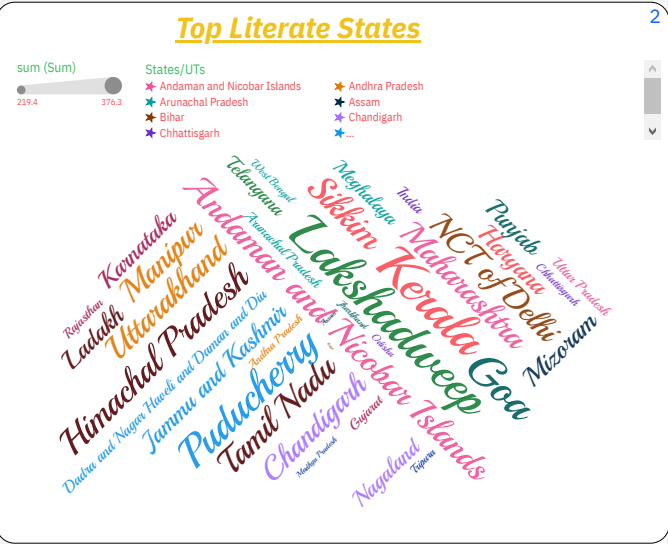
Widget 1

Area Includes: Total
States/UTs Excludes: India

Widget 2

Area Includes: Total
States/UTs Excludes: India

- States/UTs Lakshadweep has the highest values of both average and Men (age 15-49) (%).
- States/UTs Lakshadweep has the highest values of both sum and average.
- States/UTs strongly affects average (100%).
- Over all values of States/UTs, the average of average is 57.26
- Over all values of States/UTs, the sum of sum is nearly eleven thousand.
- The average values of average range from 43.88 to 75.26.



Filter(s) applied to the visualization(s) on the previous page:

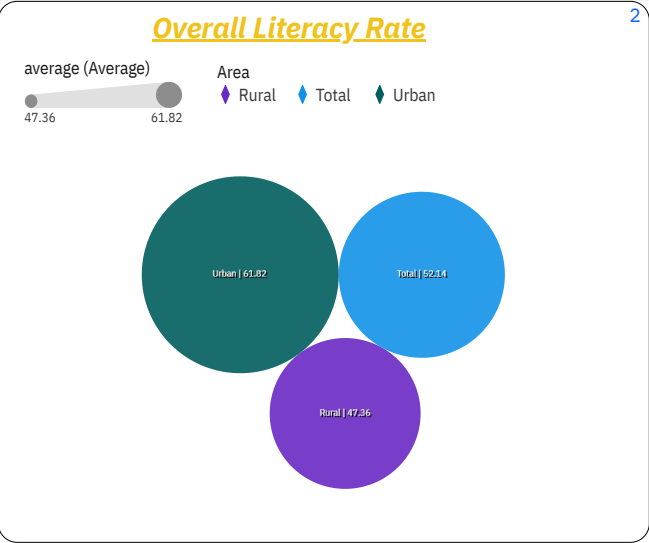
Widget 1

Area Includes: Total
States/UTs Includes: India
Area Includes: Total

Widget 2

Area Includes: Total
Area Includes: Total

- Area Urban has the highest values of both average and Men (age 15-49) (%).
- Area strongly affects average (100%).
- Over all areas and areas, the average of average is 53.77.
- The average values of average range from 47.36 to 61.82.



Filter(s) applied to the visualization(s) on the previous page:

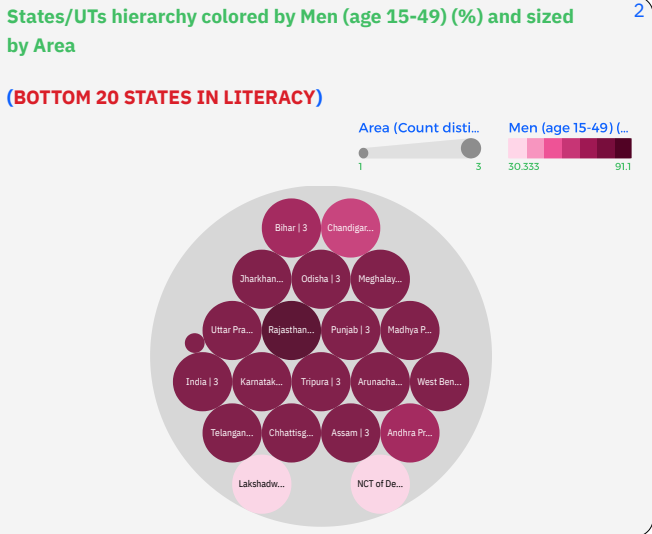
Widget 1

Area Includes: Total

Widget 2

States/UTs Includes: India

- Men (age 15-49) (%) and average diverged the most when States/UTs is Rajasthan, and when Men (age 15-49) (%) was 38.65 higher than the average.
- States/UTs NCT of Delhi has the highest Count distinct Area but is ranked #21 in Average Men (age 15-49) (%).
- States/UTs Rajasthan has the highest Average Men (age 15-49) (%) but is ranked #8 in Average average.
- Add insight to favorites
- States/UTs Punjab has the highest Average average but is ranked #2 in Average Men (age 15-49) (%).
- The overall number of results for Area is 61.



Filter(s) applied to the visualization(s) on the previous page:

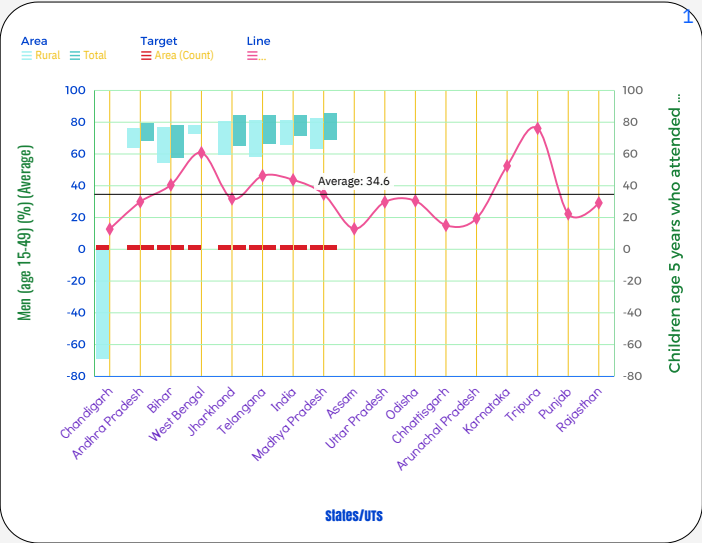
Widget 1

Area Includes: Total

Widget 2

Men (age 15-49) (%) Bottom 20

- States/UTs Bihar has the highest average Men (age 15-49) (%) due to Area Urban.
- Area Urban has the highest values of both Men (age 15-49) (%) and average.
- Men (age 15-49) (%) and average diverged the most when States/UTs is Rajasthan, and when Men (age 15-49) (%) was 38.65 higher than the average.
- Men (age 15-49) (%) is unusually low when States/UTs is Chandigarh.



Filter(s) applied to the visualization(s) on the previous page:

Widget 1

Men (age 15-49) (%) Bottom 20

Women (age 15-49) (%) Bottom 25