

# Credit Card Transaction Report

Q4

Q3

Q2

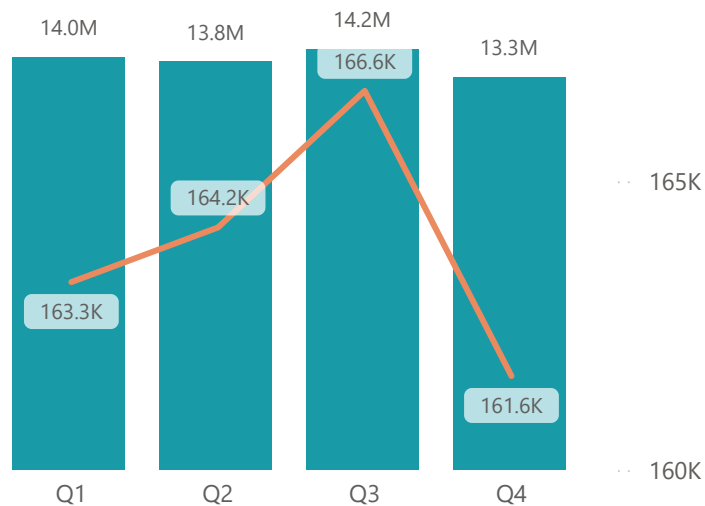
Q1

week\_start\_date

All

## QTR Revenue and total trans count

Sum of Revenue Sum of total\_trans\_vol



| card_category | Sum of Revenue | Sum of total_trans_amt | Sum of interest_earned |
|---------------|----------------|------------------------|------------------------|
| Blue          | 46139398       | 36957875               | 64,95,887.74           |
| Gold          | 2454072        | 2024078                | 3,73,784.16            |
| Platinum      | 1135608        | 953314                 | 1,61,629.05            |
| Silver        | 5586332        | 4586746                | 8,12,081.28            |
| Total         | 55315410       | 44522013               | 78,43,382.23           |

F

M

Silver

Blue

Gold

Platinum

Med

Low

High

Revenue

55M

Transaction Amount

45M

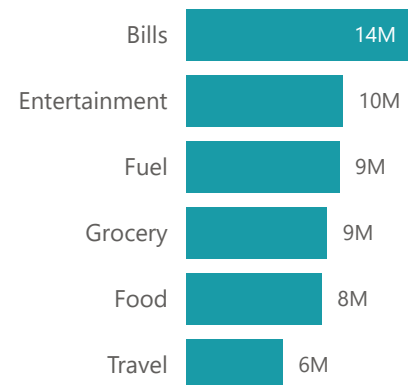
Interest

8M

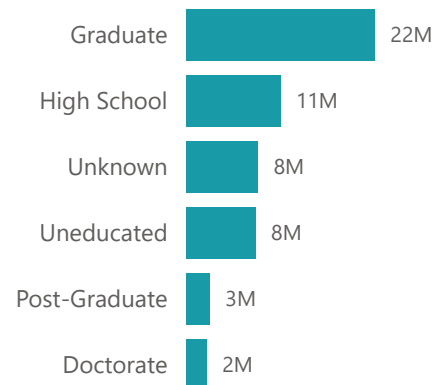
Transaction Count

656K

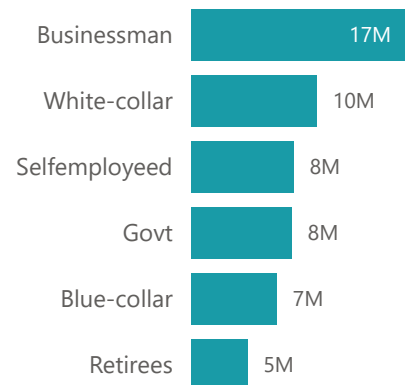
## Revenue by expenditure type



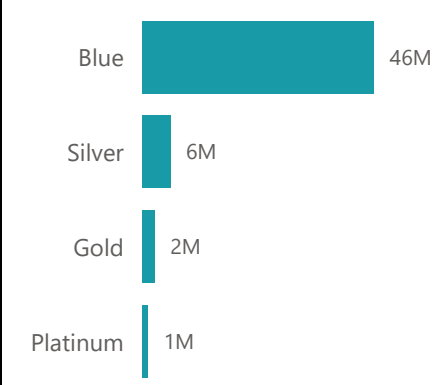
## Revenue by education level



## Revenue by Customer Job



## Revenue by Card Category



## Revenue by Use Chip

