



BG Sales Analysis

SUMMARY

TOTAL ANNUAL SALES
113M

COUNT OF SALES
104

COUNT OF ShopID
104

COUNT OF CITY
104

COUNT OF TERRITORY
104

COUNT OF SELLING
AREA
104

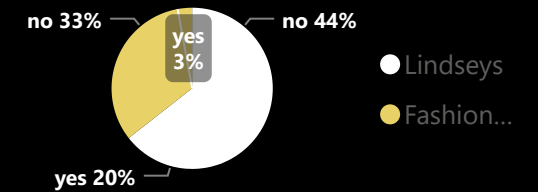
Total Sales

75M

Top 4 Annual Sales by Outlet Shops



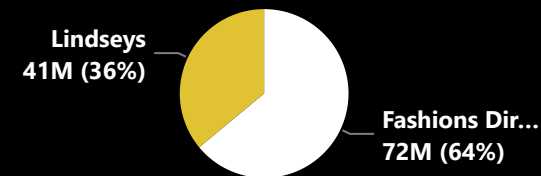
Retail Chain by Competitiveness




Top 4 Sales by Outlet Shops




Annual Sales by Retail Chain



Top 4 Territory by Outlet Shop



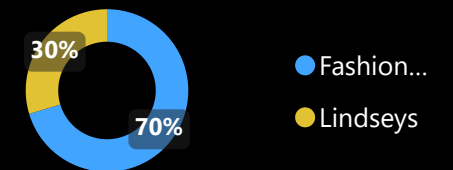
Top 4 Most Sold by City



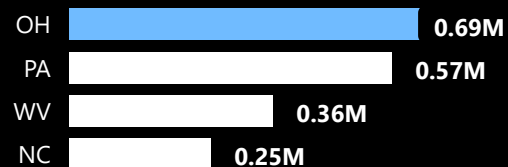
Sum of Sales by City



Retail Chain Selling Area



Top 4 Territory by Capacity



Annual Sales by Territory



Count of Shops by City

