

2 МЛН

Общая сумма продаж

0,16

Средняя скидка

286 ТЫС.

Общая сумма прибыли

8

Коэффициент прибыли

38 ТЫС.

Количество проданных товаров

57,17

Прибыль на заказ

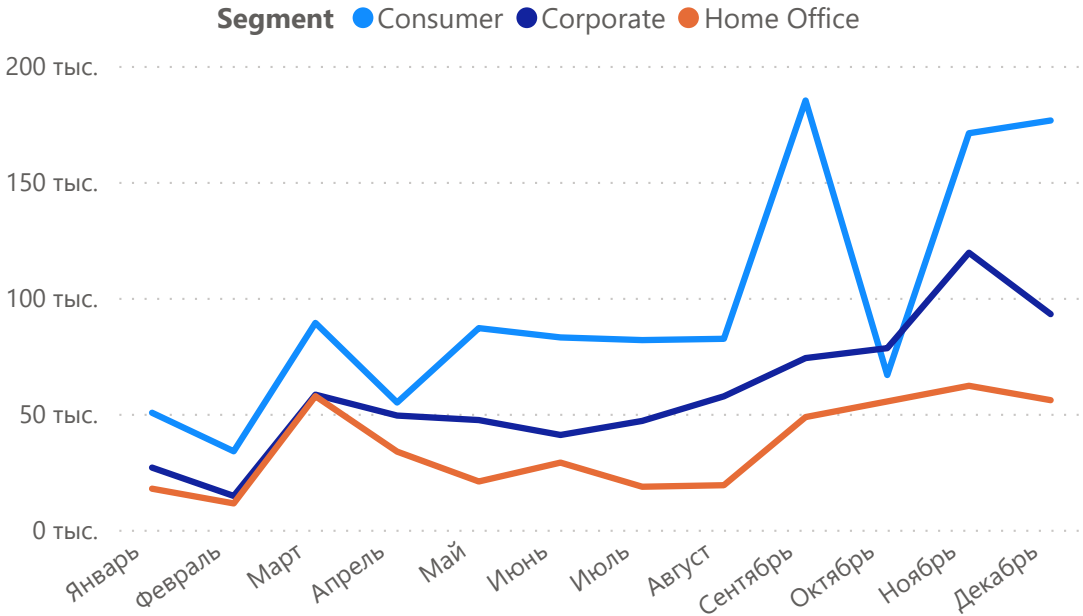
2,90 ТЫС.

Продажи на клиента



Визуальные элементы схемы и картограммы отключены.
Чтобы включить их, перейдите в раздел "Файл" >
"Параметры и настройки" > "Параметры" > "Глобальный" >
"Безопасность". [См. подробности](#)

Месячные продажи в разрезе сегментов



Sub-Category Product Name	Accessories		Appliances		Art		Binders		Books
	Сумма Profit	Сумма Sales	Сумма Profit	Сумма Sales	Сумма Profit	Сумма Sales	Сумма Profit	Сумма Sales	
"While you Were Out" Message Book, One Form per Page									
#10- 4 1/8" x 9 1/2" Recycled Envelopes									
#10- 4 1/8" x 9 1/2" Security-Tint Envelopes									
#10 Gummed Flap White Envelopes, 100/Box									
#10 Self-Seal White Envelopes									
#10 White Business Envelopes,4 1/8 x 9 1/2									
#10-4 1/8" x 9 1/2" Premium Diagonal Seam Envelopes									
#6 3/4 Gummed Flap White Envelopes									
1.7 Cubic Foot Compact "Cube" Office Refrigerators			578	2706					
1/4 Fold Party Design Invitations & White Envelopes, 24 8-1/2" X 11" Cards, 25 Env./Pack									
12 Colored Short Pencils					3	18			
12-1/2 Diameter Round Wall Clock									
14-7/8 x 11 Blue Bar Computer Printout Paper									
Всего	41932	167401	18132	107538	6530	27137	30200	203428	

Сумма Sales

Customer Name

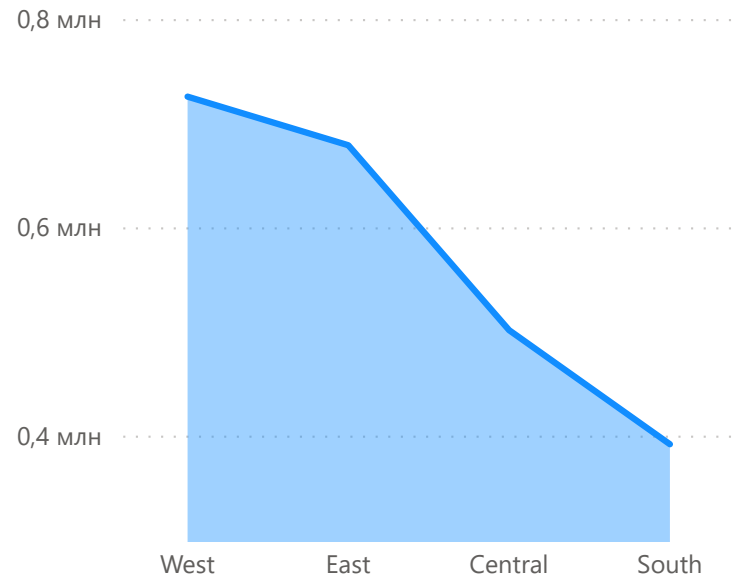
Customer Name	Cumulative Sales (тыс.)
Sean Miller	25
Tamara Ch...	19
Raymond ...	15
Tom Ashbr...	14.5
Adrian Bar...	14.5
Ken Lonsd...	14
Sanjit Chand	14
Hunter Lo...	13
Sanjit Engle	12
Christophe...	12
Todd Sumr...	11.5
Greg Tran	11.5
Becky Mar...	11.5
Seth Vernon	11
Caroline Ju...	10.5
Clay Ludtke	10.5
Maria Etez...	10
Karen Ferg...	10
Bill Shonely	10
Edward Ho...	9.5
John Lee	9
Grant Thor...	9
Helen Was...	8.5
Tom Boeck...	8.5
Peter Fuller	8.5
Christophe...	8.5
Justin Deg...	8.5

[illegible]

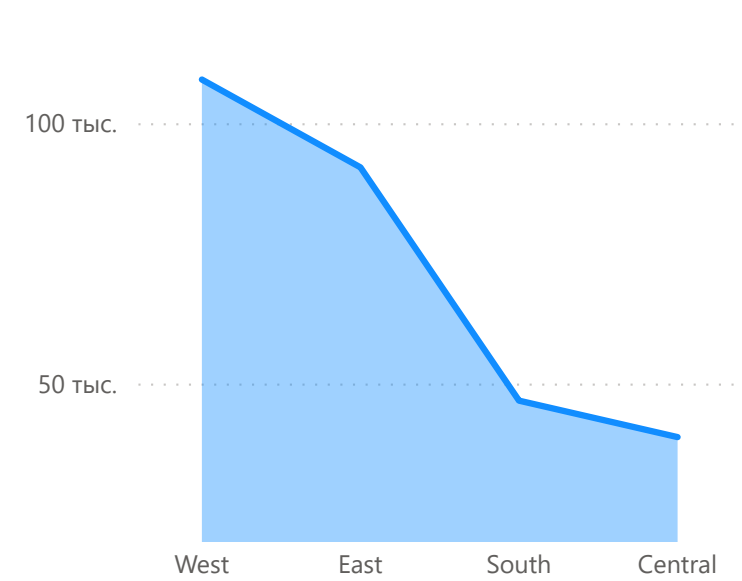
A horizontal stacked bar chart titled 'Region' with a legend showing four categories: Central (blue), East (dark blue), South (orange), and West (purple). The y-axis lists three shipping statuses: 'Shipped Early', 'Shipped Late', and 'Shipped On Time'. The x-axis represents percentages from 0% to 100%, with vertical grid lines at 0%, 50%, and 100%. Each bar is divided into four segments representing the regions. The 'Shipped Early' bar shows Central at approximately 25%, East at 25%, South at 15%, and West at 35%. The 'Shipped Late' bar shows Central at approximately 25%, East at 30%, South at 10%, and West at 35%. The 'Shipped On Time' bar shows Central at approximately 20%, East at 30%, South at 20%, and West at 30%.

Shipping Status	Central	East	South	West
Shipped Early	25%	25%	15%	35%
Shipped Late	25%	30%	10%	35%
Shipped On Time	20%	30%	20%	30%

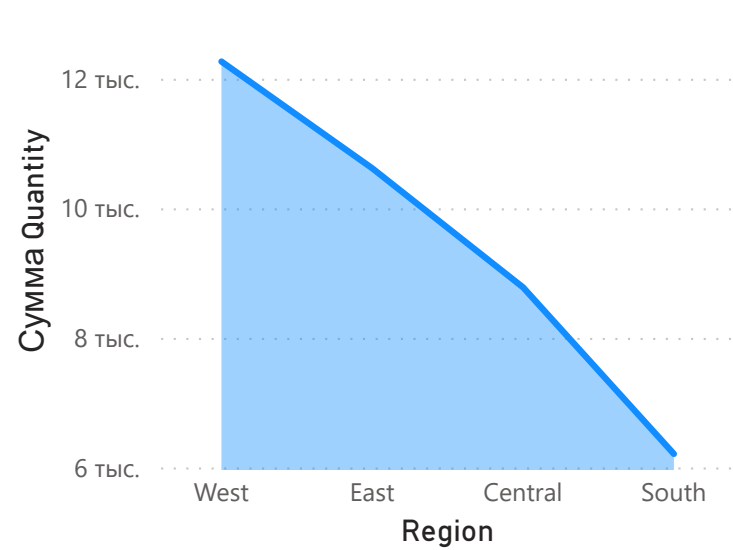
Продажи по регионам



Прибыль по регионам



Количество оданных товаров по регионам



Козф прибыли по регионам

