

# Sales Comparison By Region

Download PDF

Sales

## Primary Region

First Order Date : 03-01-2014

Total Sales : \$501,239.9

Average sales per order : \$215.77

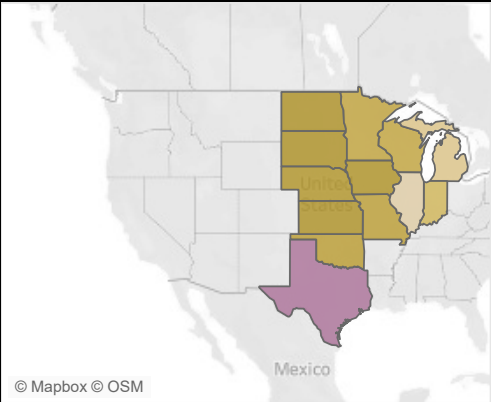
629

Total customer : 1,310

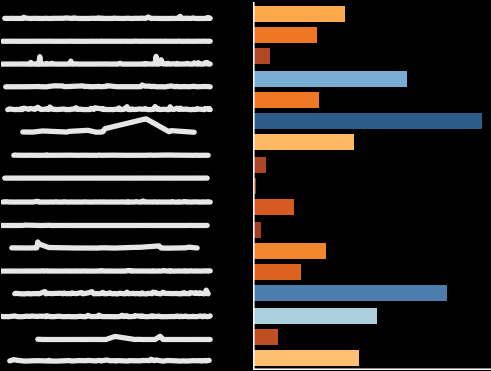
Total Product : 1,175

Total Order :

Central



Sub-Category	Sales	Min..	Max..
Accessories	####	\$1.98	####
Appliances	####	\$0.44	####
Art	####	\$1.34	####
Binders	####	\$0.56	####
Bookcases	####	####	####
Chairs	####	####	####
Copiers	####	####	####
Envelopes	####	\$1.63	####
Fasteners	####	\$1.81	####
Furnishings	####	\$1.89	####
Labels	####	\$2.09	####
Machines	####	####	####
Paper	####	\$3.53	####
Phones	####	\$5.50	####
Storage	####	\$8.72	####
Supplies	####	\$1.74	####
Tables	####	####	####



## Secondary Region

First Order Date : 05-01-2014

Total Sales : \$678,781.2

Average sales per order : \$238.34

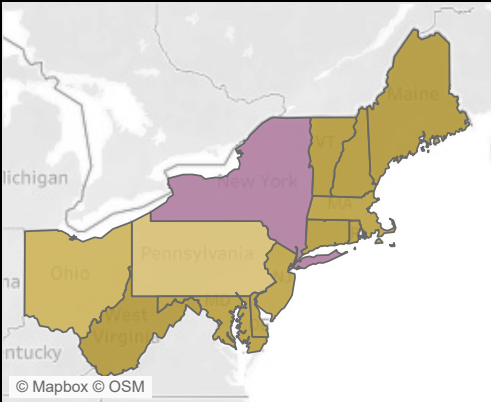
674

Total customer : 1,422

Total Product : 1,401

Total Order :

East



Sub-Category	Sales	Min..	Max..
Accessories	####	\$2.97	####
Appliances	####	\$2.22	####
Art	####	\$1.50	####
Binders	####	\$0.85	####
Bookcases	####	####	####
Chairs	####	####	####
Copiers	####	####	####
Envelopes	####	\$2.04	####
Fasteners	####	\$1.24	####
Furnishings	####	\$2.96	####
Labels	####	\$3.15	####
Machines	####	####	####
Paper	####	\$3.38	####
Phones	####	\$2.97	####
Storage	####	\$8.38	####
Supplies	####	\$3.49	####
Tables	####	####	####

