

Healthcare Patient Readmission Dashboard

Total Patients
5000

Percent Readmitted Patients
17%

Average of LengthOfStay
4.62

Gender

Female

Male

Age

0-9

20-29

30-39

40-49

50-59

60-69

70-79

80+

PrimaryDiagnosis

COPD

Diabetes

Heart Failure

Hypertension

Other

Pneumonia

Renal Failure

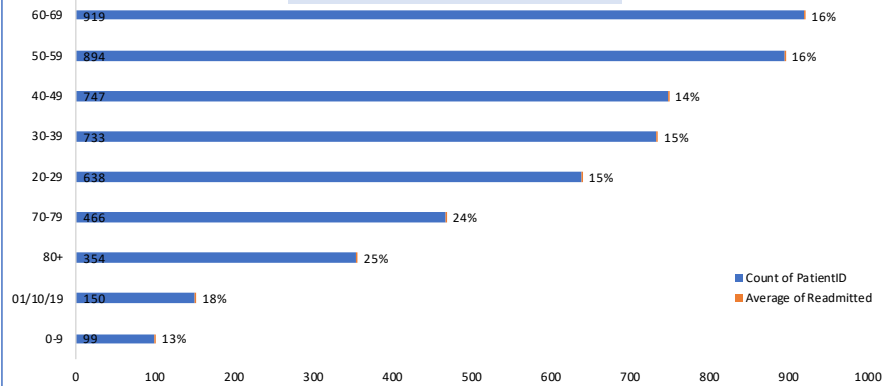
DischargeDisposition

Home

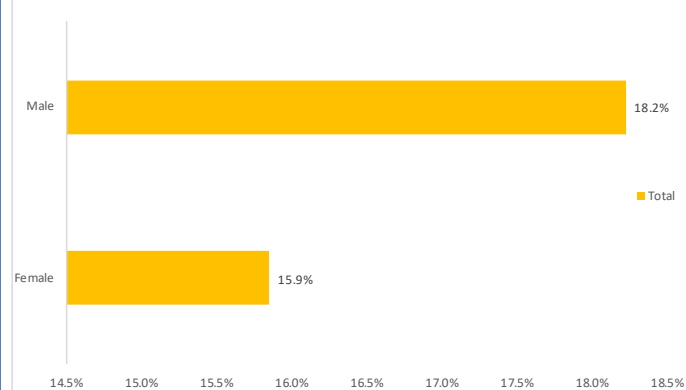
Nursing Facility

Transfer

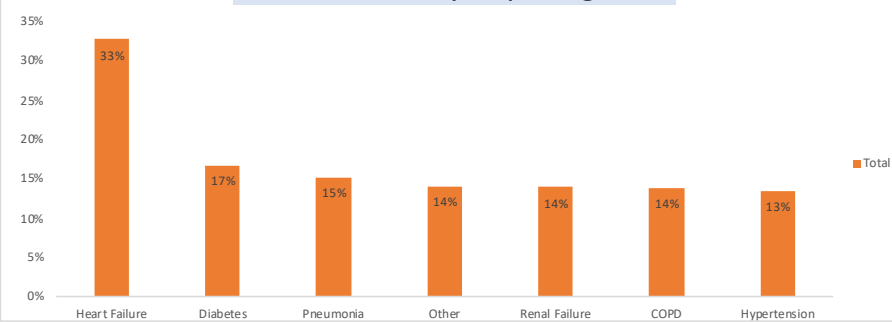
Readmission by Age Group



Readmission Rate by Gender



Readmission by Top Diagnosis



Length of Stay (LOS) Comparison

