

Credit Card Transaction Report

Revenue
57M

Total Interest
8M

Total Amount
46M

Total Count
667K

Card Category Revenue Sum of Interest Earned Sum of Annual Fees

Blue	47188612	6614173	37840749
Gold	2533682	384755	2091362
Platinum	1135608	161629	953314
Silver	5659109	821923	4647596
Total	56517011	7982480	45533021



week_start_date

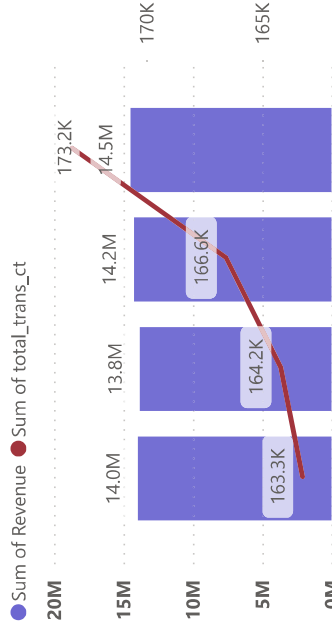
All

F M

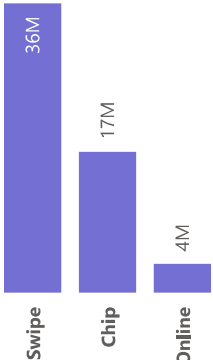
Low Med High

Gold Silver Blue Platinum

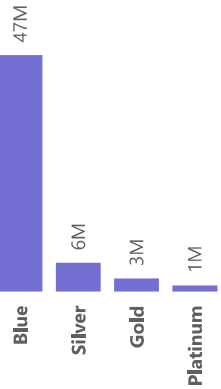
QTR Revenue and Total Transaction Count



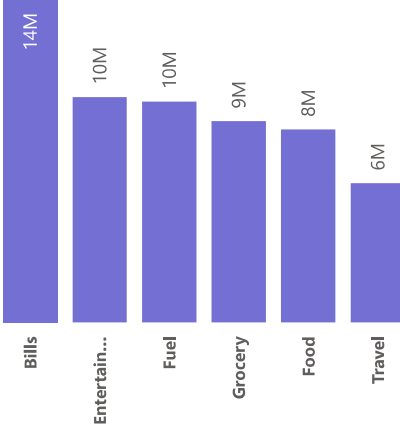
Revenue By Chips Use



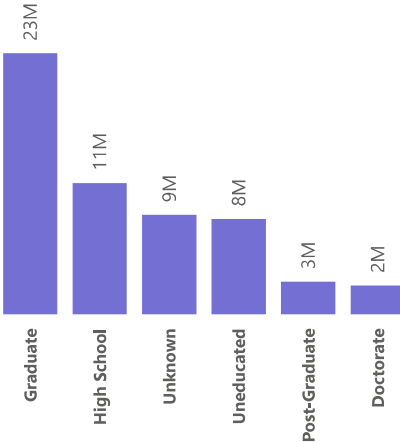
Revenue By Card Category



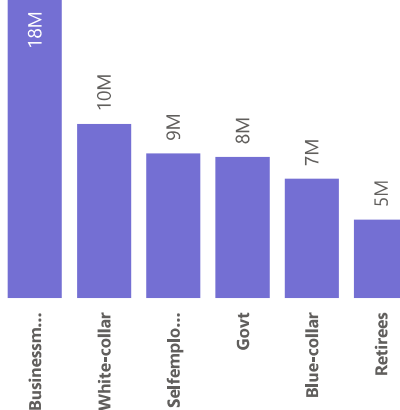
Revenue By Expenditure Type



Revenue By Education Type



Revenue By Job Type



Credit Card Customer Report

Revenue
57M

Total Interest
8M

Total Amount
588M

CSS
3.19

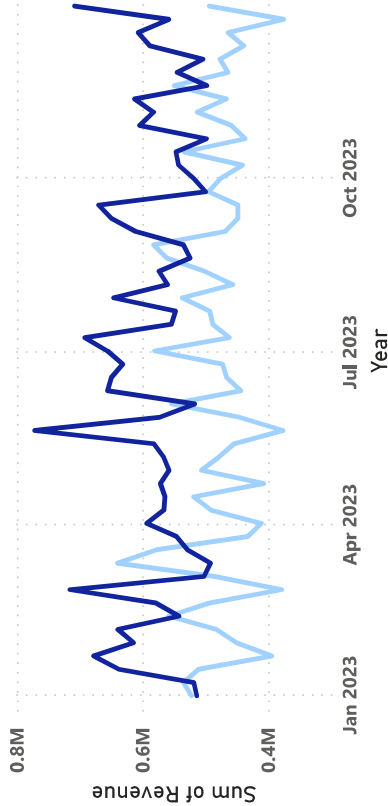
Q4 Q3 Q2 Q1

week_start_date
All

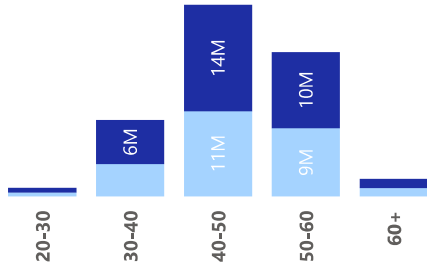
M 31M
F 26M

Gold Silver Blue Platinum
Swipe Online Chip

Revenue By Week

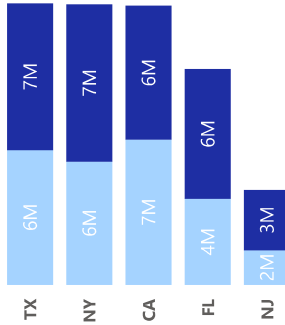


Revenue By Age Group

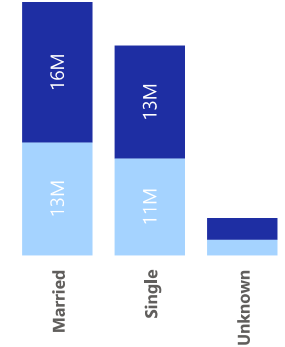


Cust_Job	Sum_of_Rev	Sum_of_int_earned	Sum_of_inc
Blue-collar	7040606	967751	73516911
Businessman	17697472	2584604	190350431
Govt	8335534	1182231	90834727
Retirees	4617448	641692	49619308
Selfemployee	8542826	1141510	77659931
White-collar	10283124	1464691	105618475
Total	56517011	7982480	587599783

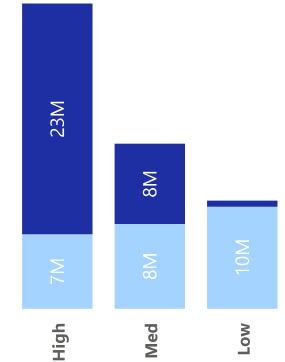
Top % States



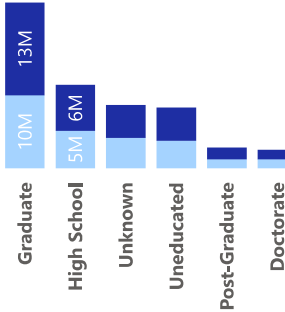
Revenue By Marital-Status



Revenue By Income Group



Revenue By Education



Revenue By Dependent

