



Corporate Business Intelligence Analytics Dashboard



Associates D...

Bachelor's D...

Doctoral De...

High School

Master's Deg...

Total Income

\$2.72M

Employee Count

398

Attrition Count

58

Attrition Ratio

14.57%

Active Employees

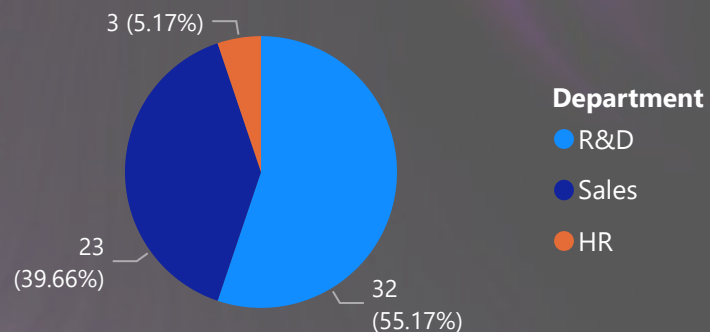
340

Average Age

39.28

Department wise Attrition

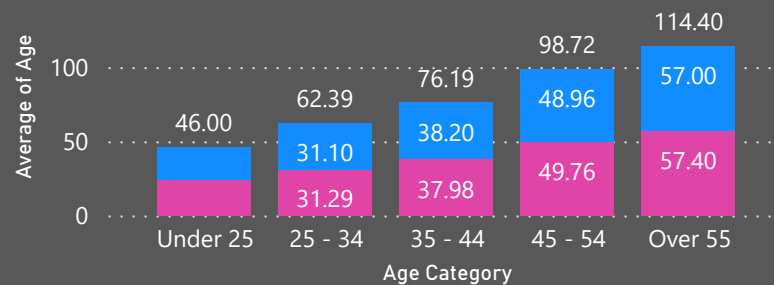
Sum of Attrition Count by Department



Average of Age

by CF_age band and Gender

Gender Female Male

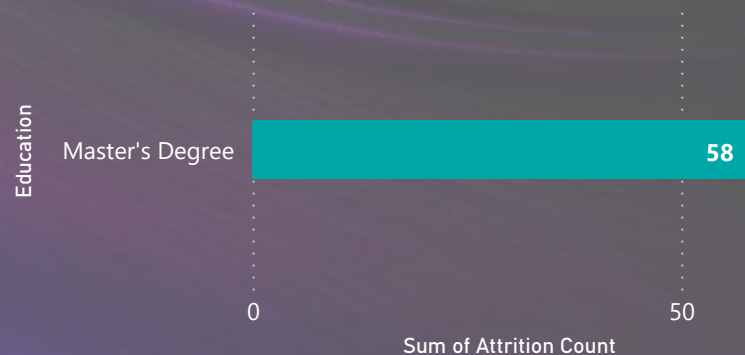


Job satisfaction

Job Role	1	2	3	4	Total
Healthcare Representative	5	8	18	13	
Human Resources	1	3	5	1	
Laboratory Technician	13	9	22	14	
Manager	8	8	6	7	
Manufacturing Director	8	5	14	11	
Research Director	2	5	10	6	
Research Scientist	14	13	20	32	
Total	74	67	127	130	3

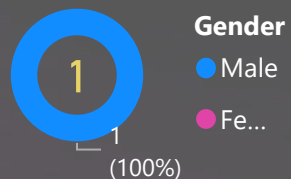
Attrition Count by Education

Sum of Attrition Count by Education

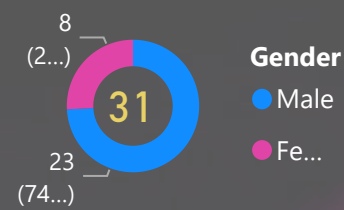


Attritions Rate by Gender for Different Age Groups

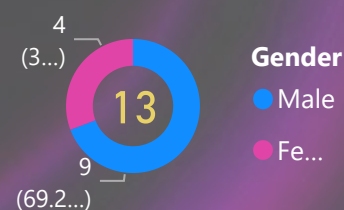
Under 25



25 - 34



35 - 44



Over 45

