



Credit Card Transaction Report



week_start_date

All

Average of client_num by qtr

Q4

Q3

Q2

Q1

Revenue

55.3M

Interest Earned

7.8M

Amount

45M

Count

656K

Average of client_num by gender

F

M

Average of client_num by card_category

Silver

Blue

Gold

Platinum

Average of client_num by Income_Group

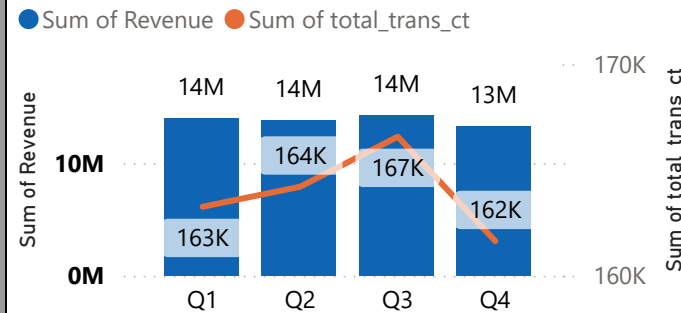
Medium

Low

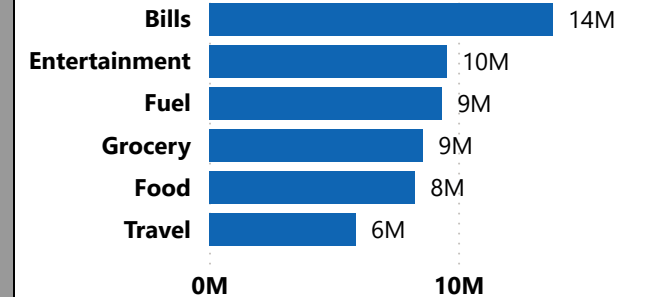
High

card_category	Sum of Revenue	Sum of total_trans_amt	Sum of interest_earned
Blue	4,61,39,397.74	36957875	64,95,887.74
Gold	24,54,072.16	2024078	3,73,784.16
Platinum	11,35,608.05	953314	1,61,629.05
Silver	55,86,332.28	4586746	8,12,081.28
Total	5,53,15,410.23	44522013	78,43,382.23

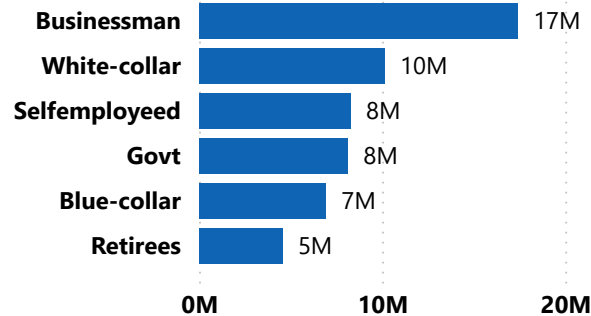
QTR Revenue and Total Transaction



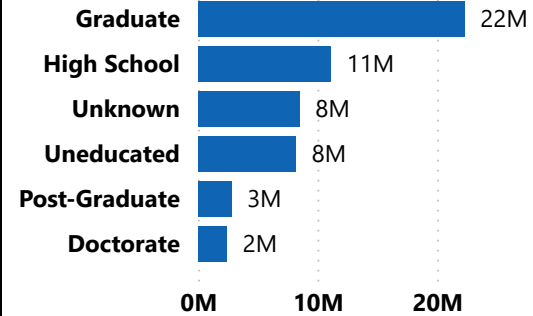
Revenue By Expenditure



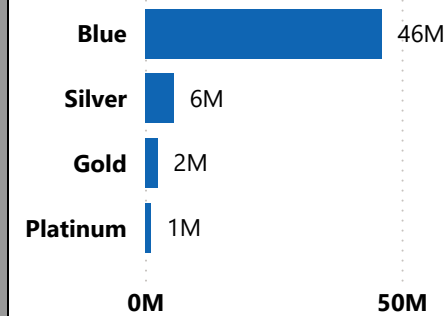
Revenue By Jobs



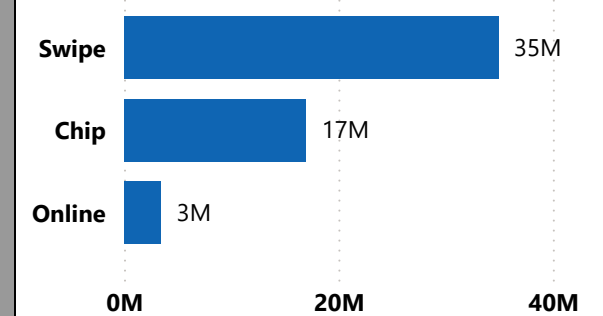
Revenue By Education



Revenue By Crad Category



Revenue By Payment Type



Credit Card Customer Report



week_start_date

All

Average of client_num by qtr

Q4

Q3

Q2

Q1

Average of client_num by gender

F

M

Average of client_num by card_category

Silver

Blue

Gold

Platinum

Average of client_num by Income_Group

Medium

Low

High

Revenue

55.3M

Interest Earned

7.8M

Amount

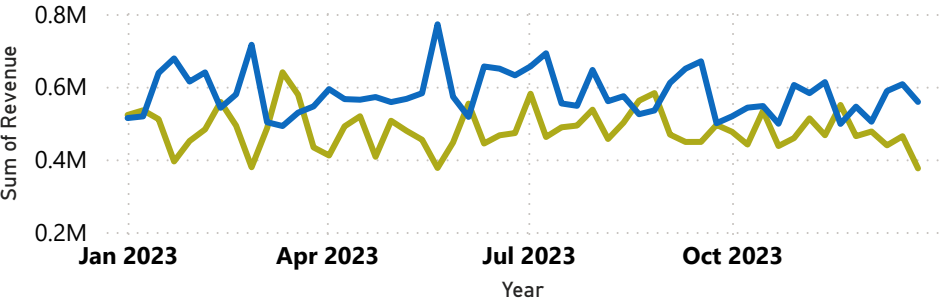
576M

CSS

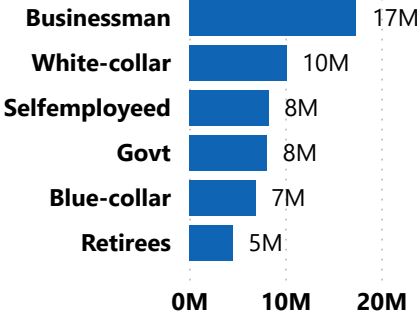
3.19

Revenue By Week

gender ● F ● M

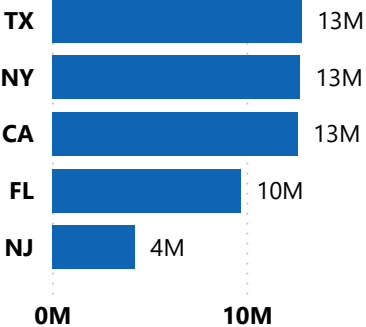


Revenue By Jobs

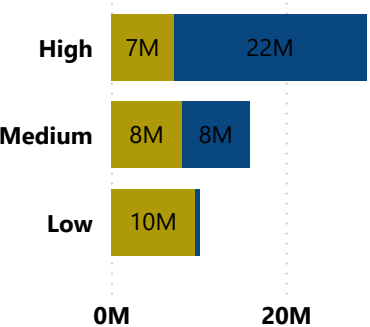


customer_job	Sum of Revenue	Sum of interest_earned	Sum of income
White-collar	1,01,14,655.93	14,41,073.93	103930055
Selfemployed	82,61,757.81	11,19,741.81	75313288
Retirees	45,35,184.24	6,30,359.24	48675030
Govt	81,11,701.37	11,60,016.37	88773989
Businessman	1,73,87,832.31	25,39,390.31	186959919
Total	5,53,15,410.23	78,43,382.23	575914439

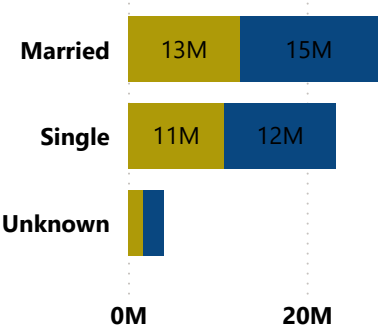
Revenue By Top States



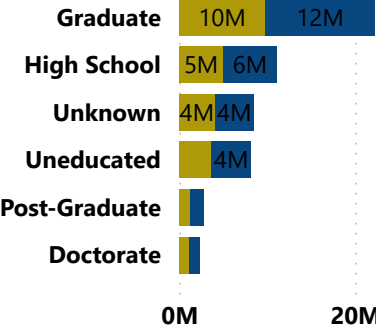
Revenue By Income Group



Revenue By Marital Status



Revenue By Education



Revenue By Age Group

