



DOMINO'S PIZZA SALES REPORT

pizza_category

All

Best/Worst Sellers

HOME

BUSIEST DAYS AND TIME

DAYS

ORDERS ARE HIGHEST ON **WEEKENDS** AND IN THE EVENING

MONTHLY ORDERS ARE MAXIMUM IN THE MONTHS OF **JULY** AND **JANUARY**

BUSIEST DAYS AND TIME

DAYS

ORDERS ARE HIGHEST ON **WEEKENDS** AND IN THE EVENING

MONTHLY ORDERS ARE MAXIMUM IN THE MONTHS OF **JULY** AND **JANUARY**

21350

total_order

817.86K

total_revenue

2.32

avg pizza per order

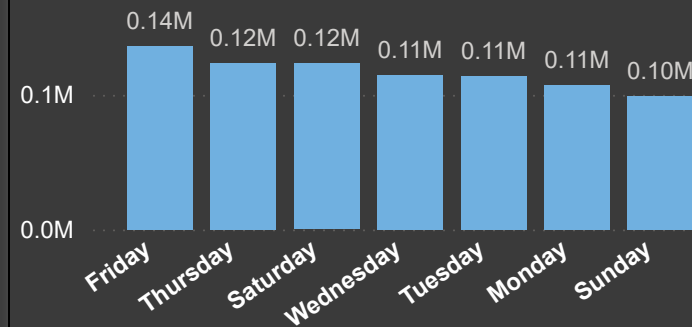
38.31

avg_order

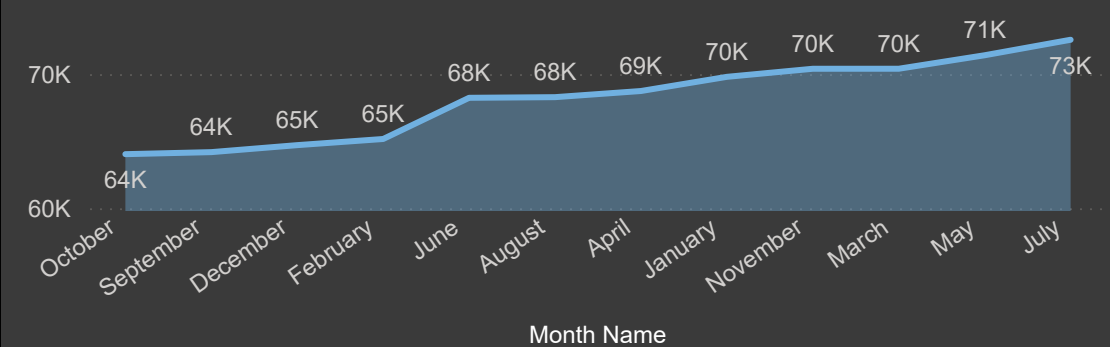
49574

total_quantity

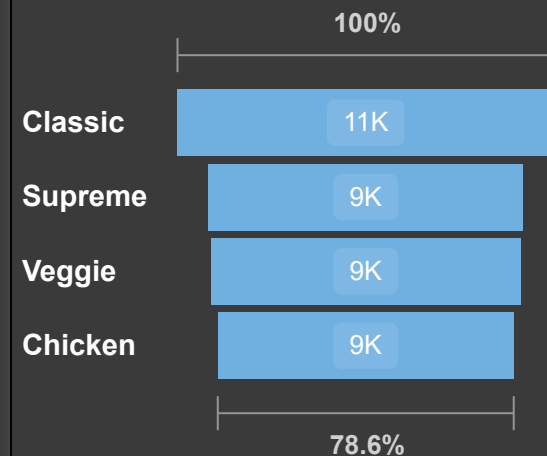
Daily Trends Of Revenue



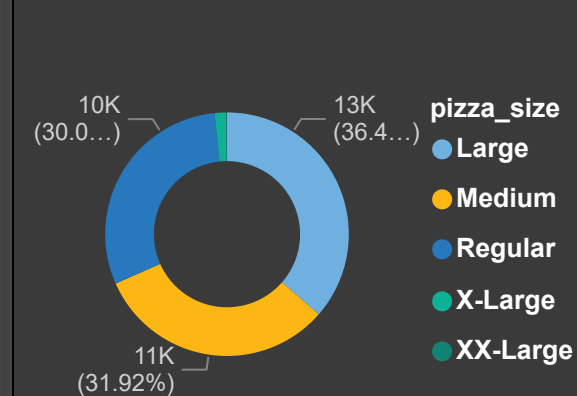
Monthly Trends Of Revenue



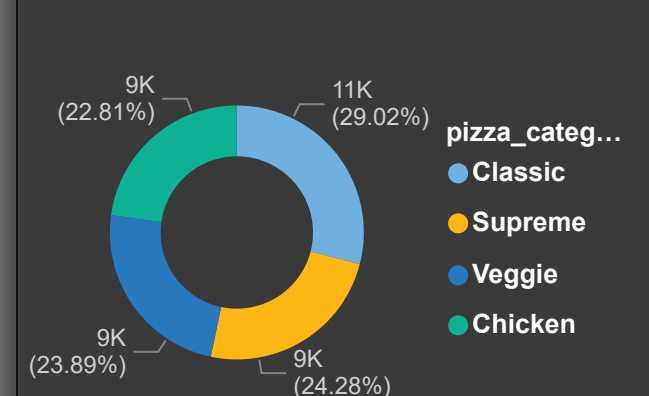
Total Order By Pizza Category



% Of Order By Pizza Size



% Of Order By Pizza Category





PIZZA SALES REPORT

pizza_size

All

Best/Worst Sellers

HOME

BEST SELLERS

REVENUE

The Thai Chicken
Pizza Contributes To
The **Maximum** Revenue

QUANTITY

The Classic Deluxe
Pizza Contributes
Highest To Quantity

SALES PERFORMANCE

CATEGORY

Classic Category
Contributes to **Maximum**
Sales & Orders

SIZE

Large Size Pizza Contributes
Highest To Maximum sales

21350

total_order

817.86K

total_revenue

2.32

avg pizza per order

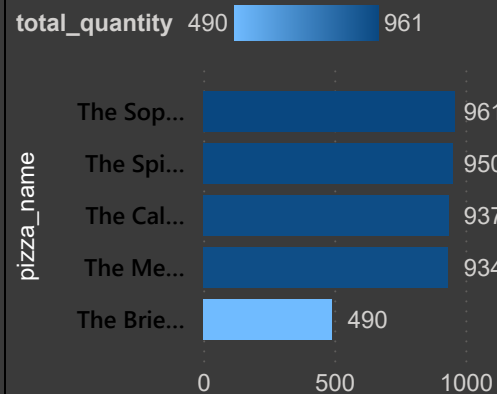
38.31

avg_order

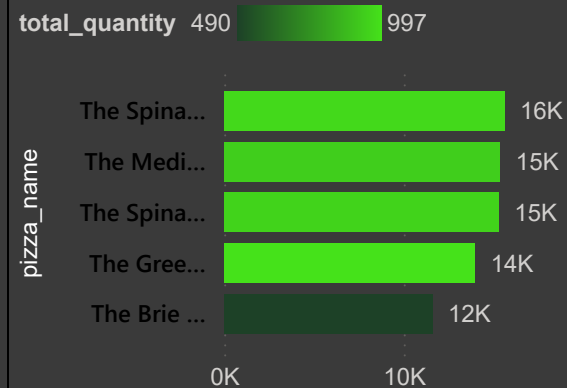
49574

total_quantity

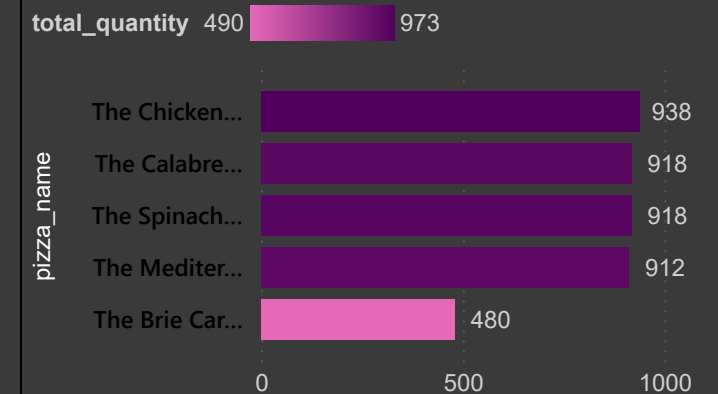
Bottom 5 Pizza By Quantity



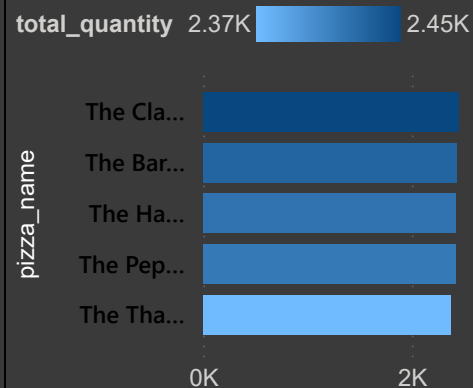
Bottom 5 Pizza By Revenue



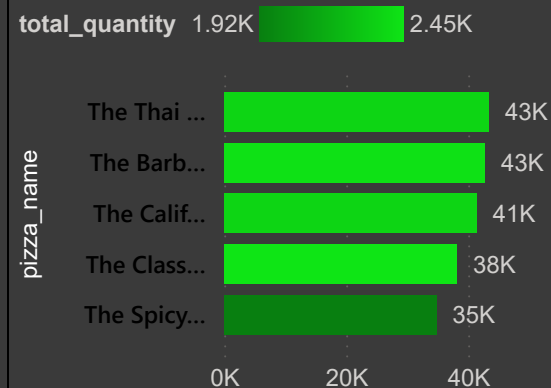
Bottom 5 Pizza By Order



Top 5 Pizza By Quantity



Top 5 Pizza By Revenue



Top 5 Pizza By Orders

