



Overall



Vehicle Type



Revenue



Cancellation



Ratings

Vehicle Type	Total Booking Value	Success Booking Value	Avg. Distance Travelled	Total Distance Travelled
 Prime Sedan	1.67M	1.06M	15.27	44.97K
 Prime SUV	1.58M	962.25K	15.19	44.73K
 Prime Plus	1.54M	934.88K	14.87	41.46K
 Mini	1.57M	973.65K	15.72	45.06K
 Auto	1.59M	992.78K	6.21	18.12K
 Bike	1.58M	985.07K	16.16	47.64K
 E-Bike	1.62M	994.76K	15.68	46.99K



Overall



Vehicle Type



Revenue

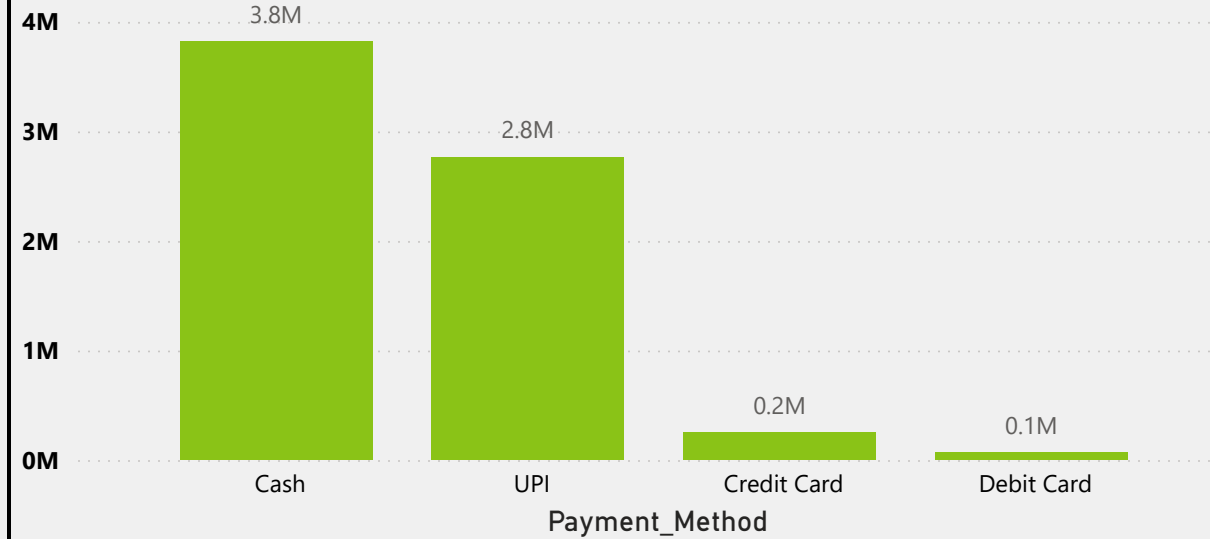


Cancellation



Ratings

Revenue By Payment Method



Date

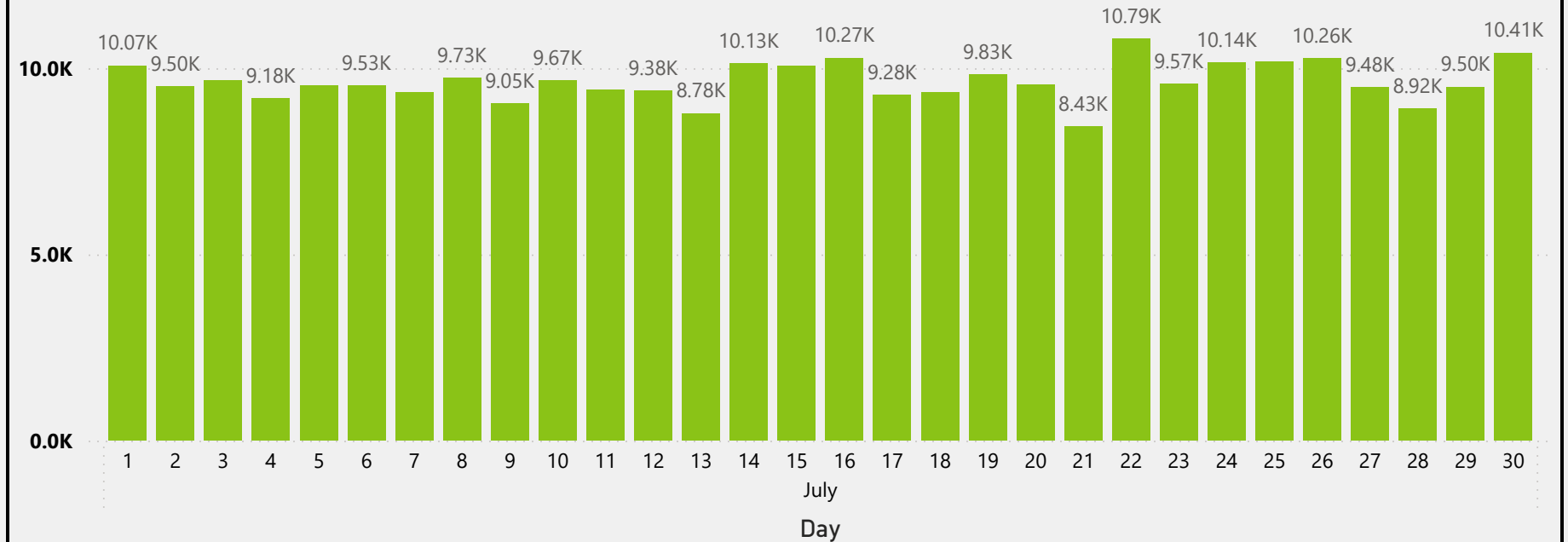
01-07-2024

30-07-2024

Top 5 Customers

Customer_ID	Sum of Booking_Value
CID185837	3313
CID307511	3242
CID353074	3269
CID749265	3429
CID836942	3757
Total	17010

Sum of Ride_Distance by Month and Day





Overall



Vehicle Type



Revenue



Cancellation



Ratings

Date

01-07-2024 30-07-2024

Successful Booking

12.65K

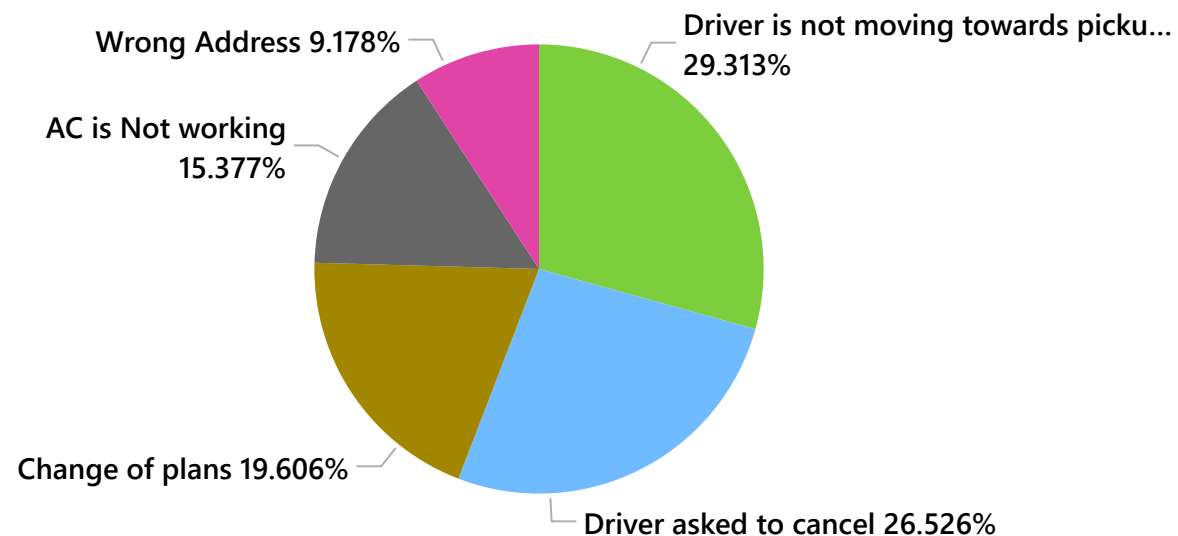
Cancelled Booking

5735

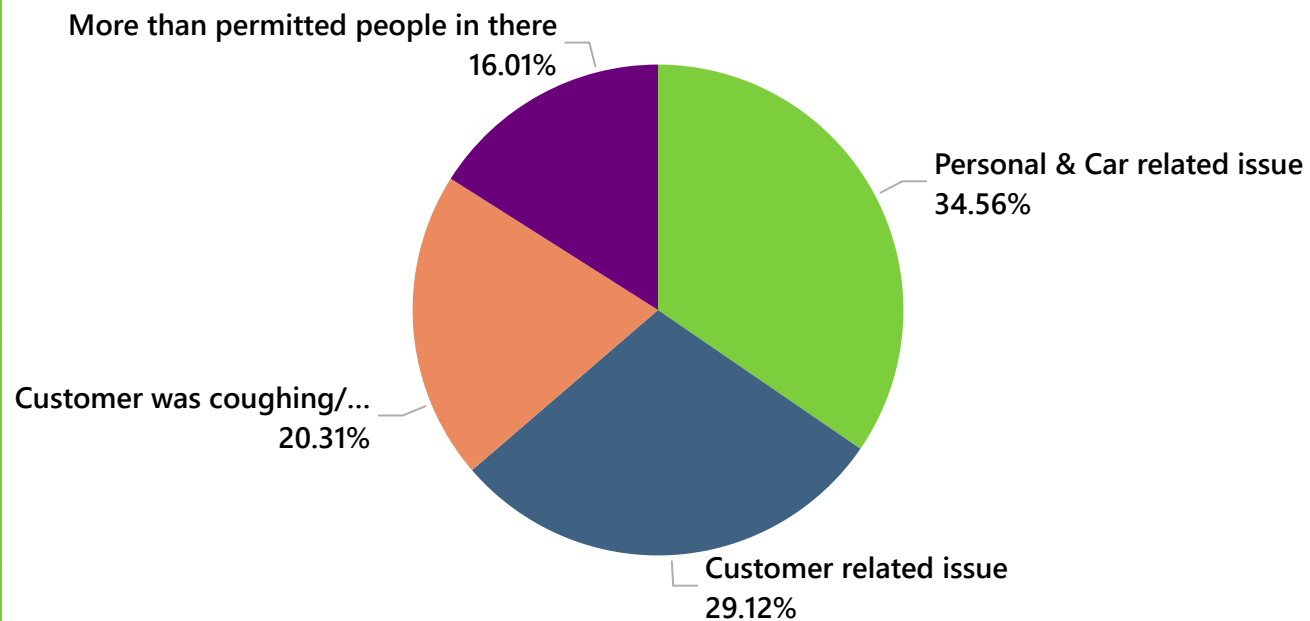
Total Bookings

20.41K

Cancelled Rides By Customers



Cancelled Rides By Driver





Overall



Vehicle Type



Revenue



Cancellation



Ratings

Drivers Ratings

Prime Sedan	Prime SUV	Prime Plus	Mini	Auto	Bike	E-Bike
3.99	3.98	4.00	4.02	4.00	3.98	3.98

Customers Ratings

Prime Sedan	Prime SUV	Prime Plus	Mini	Auto	Bike	E-Bike
4.00	3.98	4.01	4.00	3.99	4.00	4.00