

Credit Card Transaction Report

Revenue

55M

Trans Amount

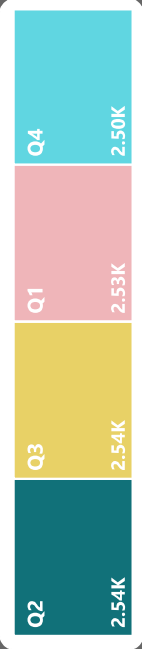
45M

Interest Earned

7.8M


Trans Count

656K

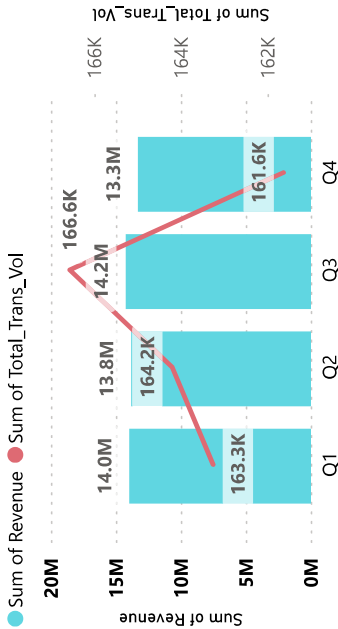


Week_Start_Date

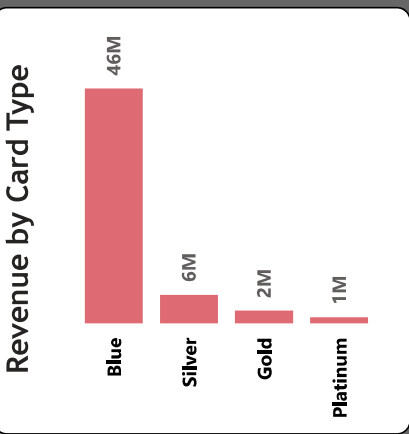
All



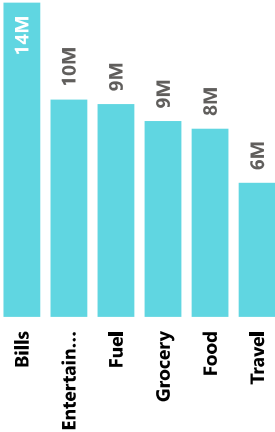
QTR Revenue and Total Transaction count



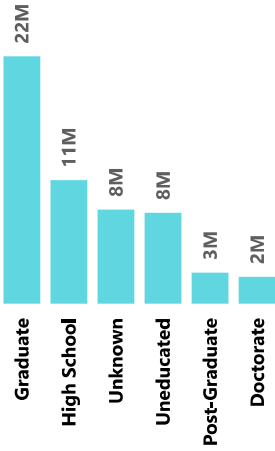
Card_Category	Sum of Revenue	Sum of Total_Trans_Amt	Sum of Interest_Earned
Blue	46139521	36957875	6496011
Silver	5586343	4586746	812092
Gold	2454073	2024078	373785
Platinum	1135608	953314	161629
Total	55315545	44522013	7843517



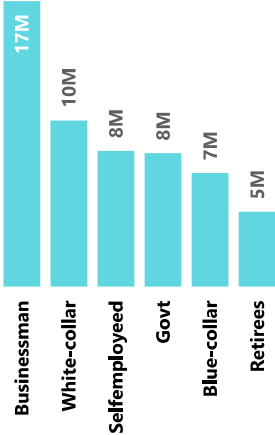
Revenue by Exp Type



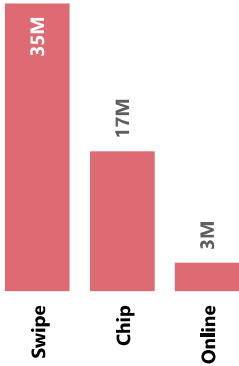
Revenue by Education Level



Revenue by Customer Job



Revenue by Use Chip



Credit Card Customer Report

Revenue

55M

Trans Amount


45M

Income

576M

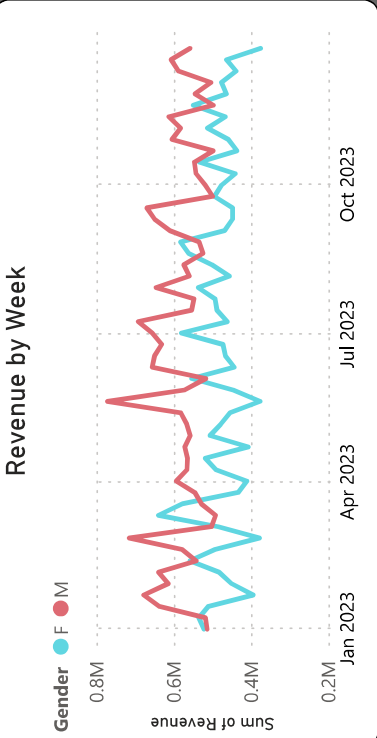
Customer satisfaction score

3.2

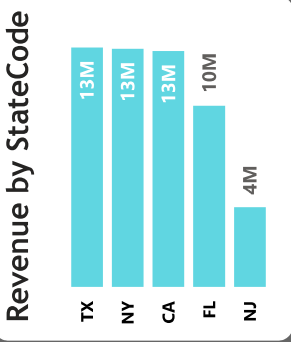


Week_Start_Date

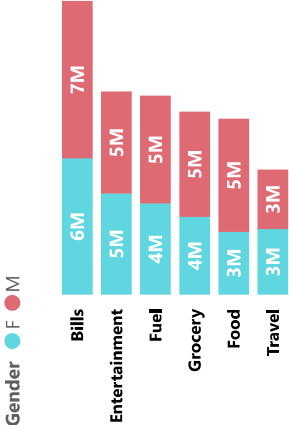
All



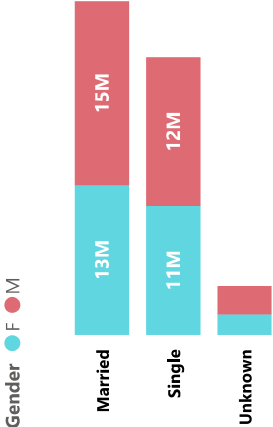
Customer_Job	Sum of Revenue	Sum of Income	Sum of Interest_Earned
Blue-collar	6904307	72262158	952829
Businessman	17387850	186959919	2539408
Govt	8111727	88773989	1160042
Retirees	4535195	48675030	630370
Self-employed	8261781	75313288	1118765
Total	55315545	575914439	7843517



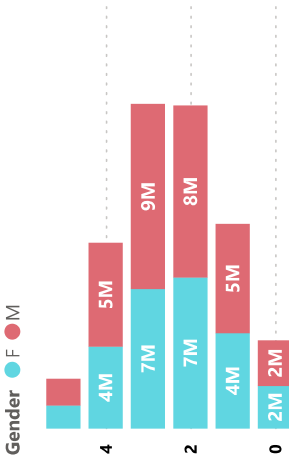
Revenue by Exp Type



Revenue by Marital Status



Revenue by Dependent Count



Revenue by Education Level

