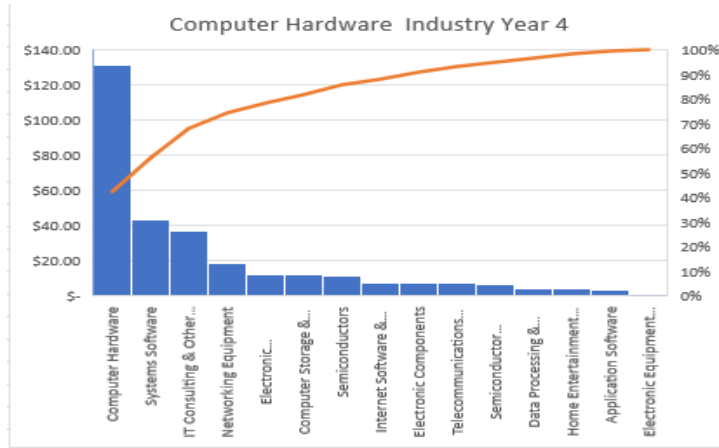
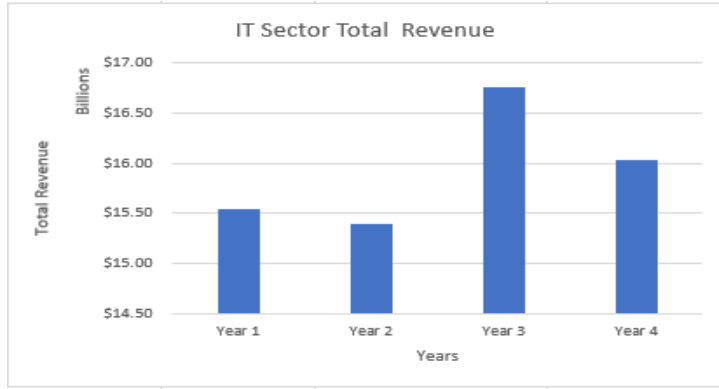


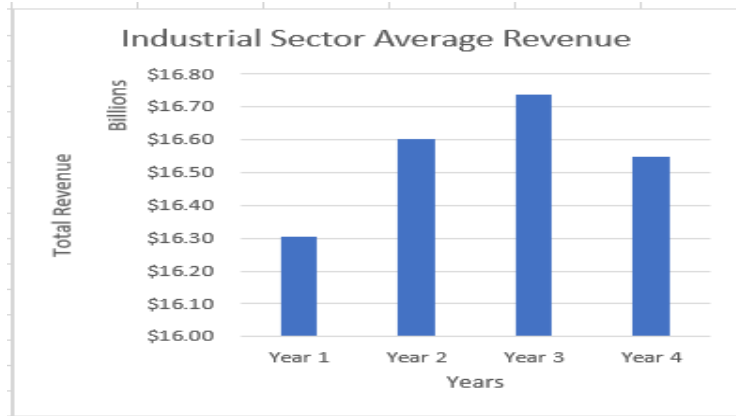
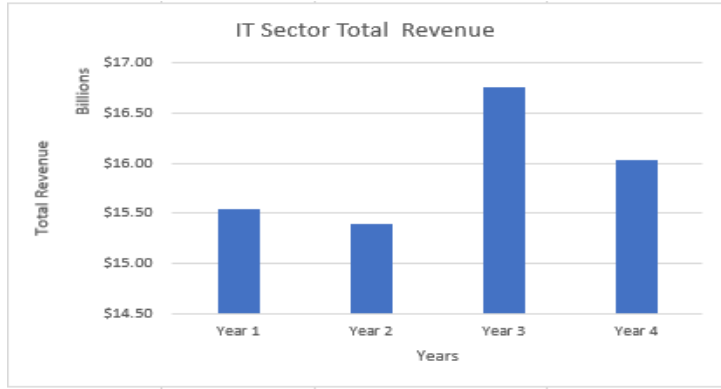
Which industry under It sector have high total revenue in Year 4 ?



Bar chart of IT sector average revenue shows the mean total revenue for all Information Technology industry specifically year 4 with right skewed distribution means that the mean is higher than median.

The mean total revenue of year 4 for companies categorized under Computer Hardware industry (\$133,963,625,000.00) was high compared to mean total revenue for all Information Technology industry (\$16,035,034,618.18). It seems that companies in the Computer Hardware industry have a higher total revenue than all industries categorized under IT Sector. However, the median of (\$133,963,625,000.00)

Which industry under It sector have high total revenue in Year 4 ?



Bar chart show the mean of total revenue for IT and Industrial sector companies specifically year 4 the mean for Industrial (\$ 16,549,915,758.06) is higher than IT (\$16,035,034,618.18) slightly deference. Also , median for Industrial (\$9,930,692,000.00) higher than IT (\$5,568,700,000.00). However , Standard deviation of IT sector is (\$32,915,809,921.49) and industrial (\$17,799,055,006.36) deviation is low compared to number of companies which have 62 sub industry and IT 55.

Revenue of IT sector isn't stable as Industrial due to technology trends which has a great impact on revenue.