

Bank of Thrones

ATM Transactions Report



Time Period from January to December 2022

BANK OF THRONES

Home

Overview

Demography

BANK OF THRONES

BANK OF THRONES



1919 5551 5158 1947

JANE YOUR

190519

FRONET 110000

HBO

BANK OF THRONES



6246 609 076

LANCE YOUR

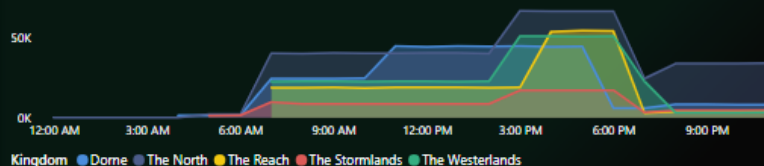
ENORT 1100



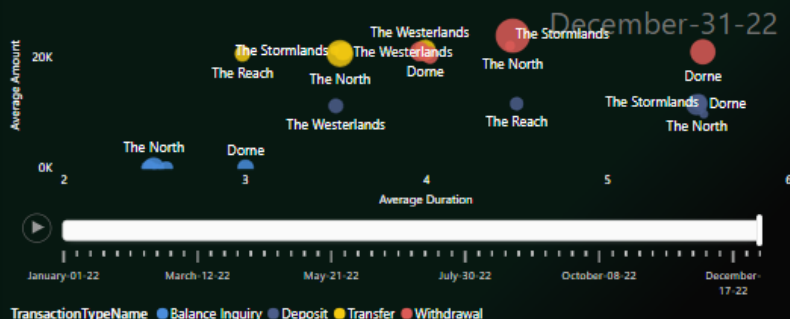


ATM TRANSACTIONS REPORT


What is the Transaction Count Trend by Hour & Location?



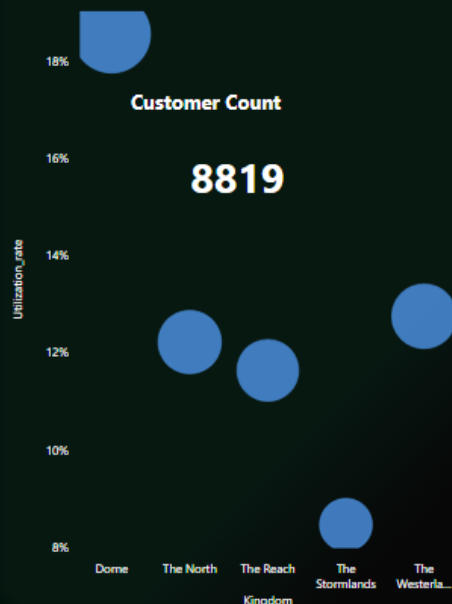
Average Duration vs Average Transaction Amount (Play Chart)



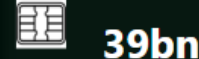
average_amount by Kingdom and TransactionTypeName




What is the Utilization Rate by Kingdom?



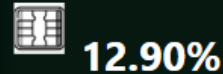
Total Amount



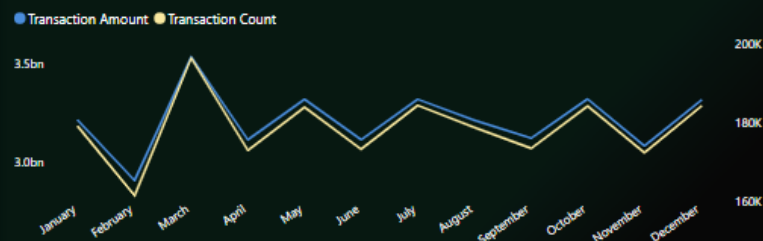
Total Transactions



Utilization Rate



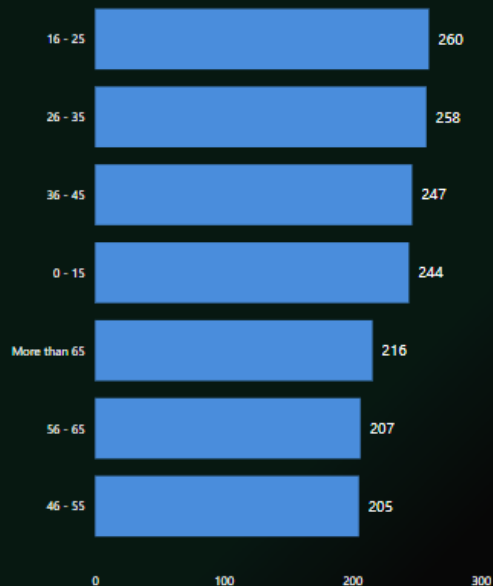
What is the Trend of Transaction Amount and Transaction Count?



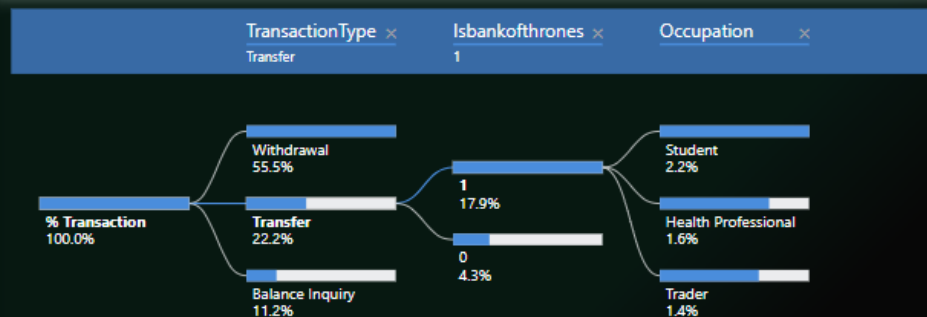
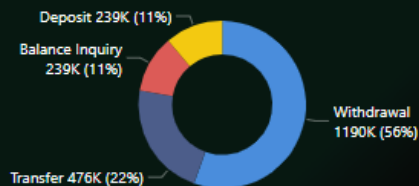


DEMOGRAPHICS

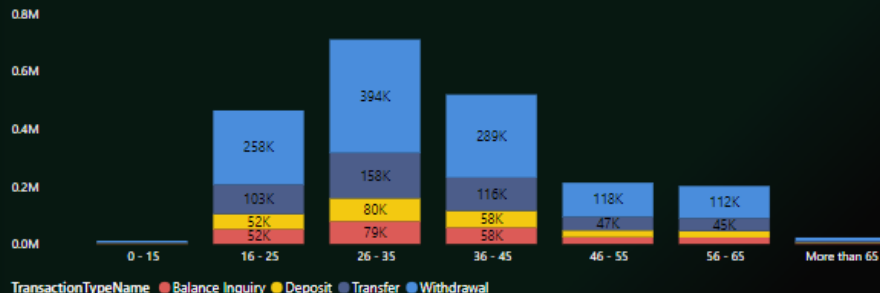
What is the Transaction Frequency by Age Group?



What is the Transaction Count by Type?



What is the Transaction Count by Age Group & Type?



What is the Average Duration(mins) by Kingdom & Transaction Type?



38,555,885,000

Total amount processed by Wisabi ATMs in 2022

2,143,838

Number of Transactions Processed

8819

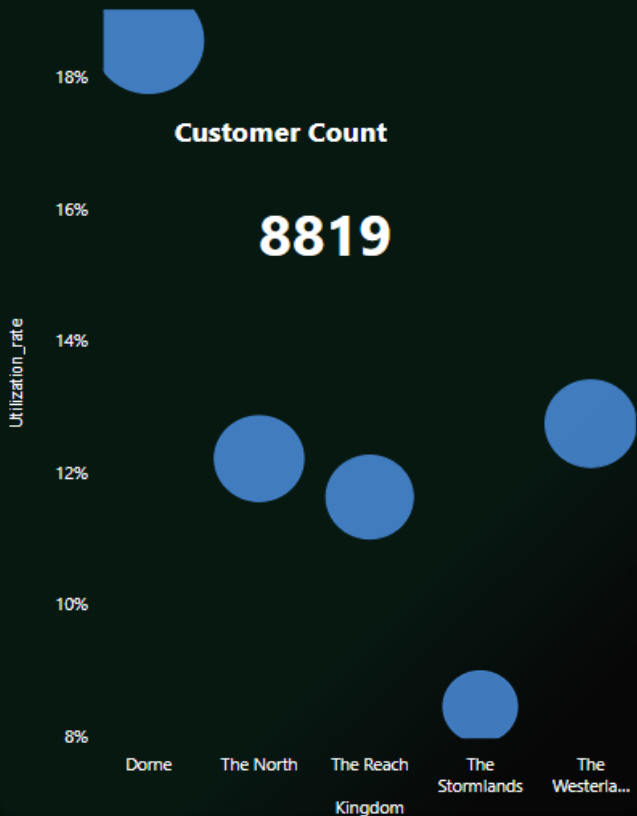
Unique persons who carried out at least one transaction

12.9%

Utilization Rate

Utilization Rate

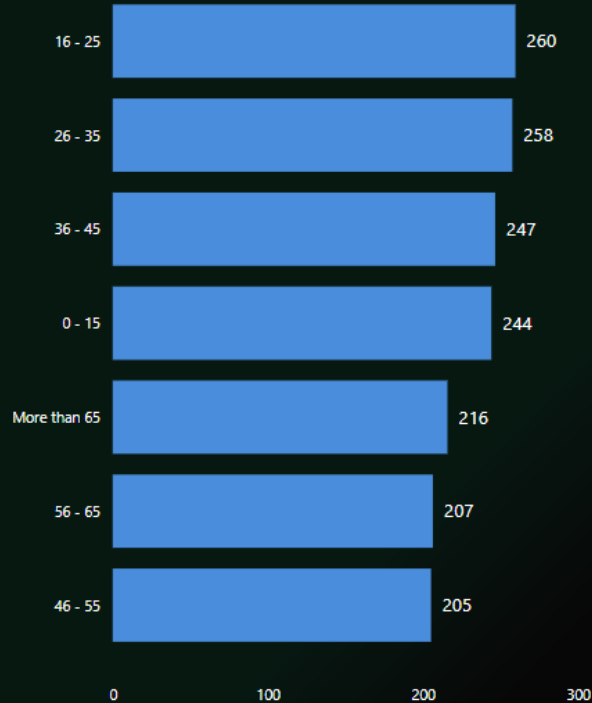
What is the Utilization Rate by Kingdom?



- ❖ ATMs in Dorne have the highest Utilization Rate (18.6%)
- ❖ The Westerlands & The North have Utilization Rates greater than 12% (12.7% & 12.2%, respectively), while that for The Reach is 11.6%
- ❖ The Stormlands has the lowest Utilization Rate (8.5%)

Transaction Frequency

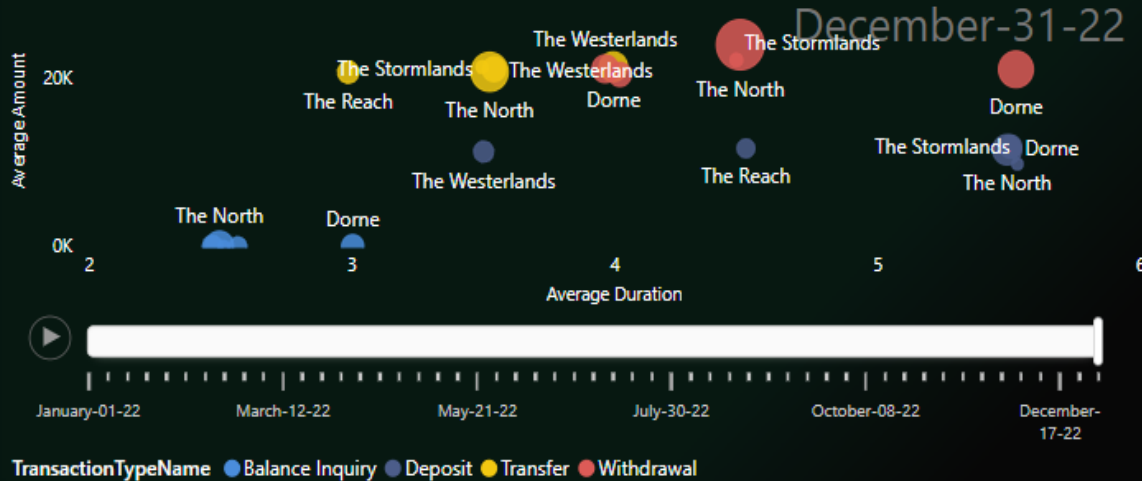
What is the Transaction Frequency by Age Group?



- ❖ Customers between 15-25 years have the highest transaction frequency (260).
- ❖ Interestingly, customers above 65 years have a higher transaction frequency (216) than the 56 - 65 & 46 - 55 age groups (207 & 205 respectively).

Average Amount vs Average Duration

Average Duration vs Average Transaction Amount (Play Chart)

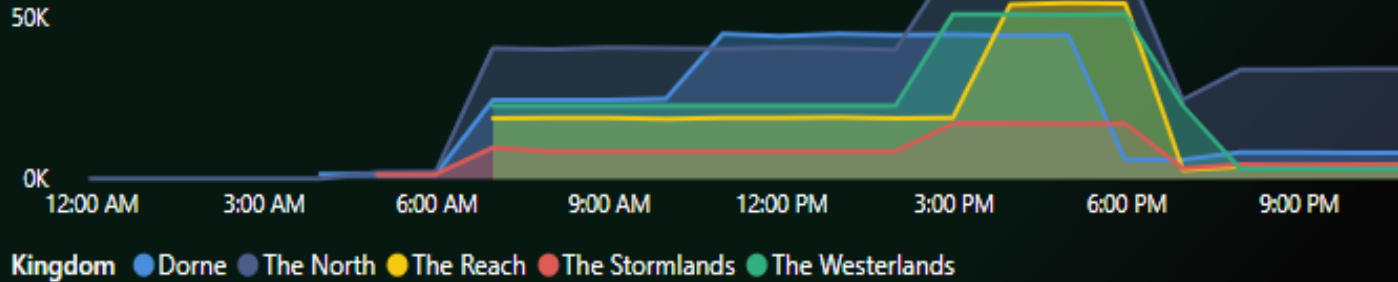


- ❖ On Average, while the transaction amount is comparatively similar, Withdrawals in Dorne have the longest transaction duration (>5 mins) when compared with other states.
- ❖ Dorne, The North, and the Stormlands have longer transaction duration for Deposits (>5 mins) while The Westerlands has the lowest transaction duration for deposits (<4 mins)

- ❖ Dorne also has the longest transaction duration for Balance Inquiries and Transfers
- ❖ Withdrawals have the highest transaction amount on average, as expected. Withdrawals and deposits have longer transaction durations on average while balance inquiries have the least transaction duration.

Daily Transactions Trend


What is the Transaction Count Trend by Hour & Location?



- ❖ ATM Transactions in The North increase gradually from 6 am and peaks between 3 and 7 pm.
- ❖ Similar behavior is seen across other states however transactions peak earlier in Dorne (around 11 am) and this is sustained till about 5 pm after which activity sharply declines.
- ❖ Compared to other states, The North has significant transactions activity after 7 pm.

Average Transaction Amount

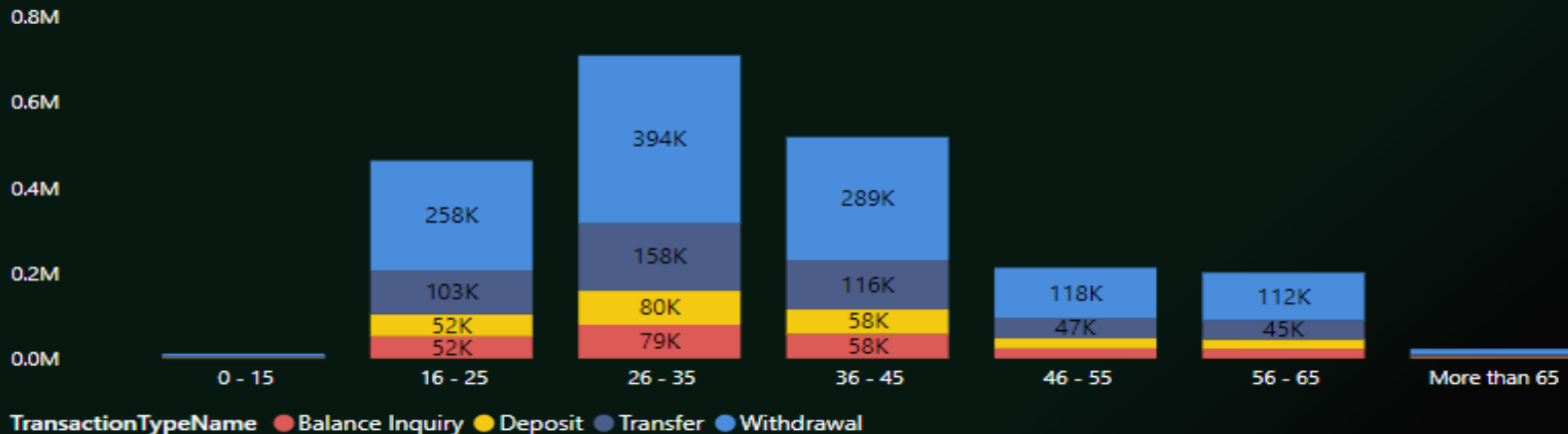
average_amount by Kingdom and TransactionTypeName



- ❖ On Average, Withdrawals have the highest transaction amounts across all states, next is Transfers, with Deposits have the lowest.
- ❖ Across all locations, The Stormlands has comparatively lower Deposit amounts on Average

Transaction Count


What is the Transaction Count by Age Group & Type?



- ❖ Across all Age Groups, Withdrawals is the common transaction type (>50%), followed by Transfers (>20%)
- ❖ Interestingly, Deposits & Transfers account for a significant amount of transactions (>10% each) across all Age Groups

Average Transaction Duration

What is the Average Duration(mins) by Kingdom & Transaction Type?

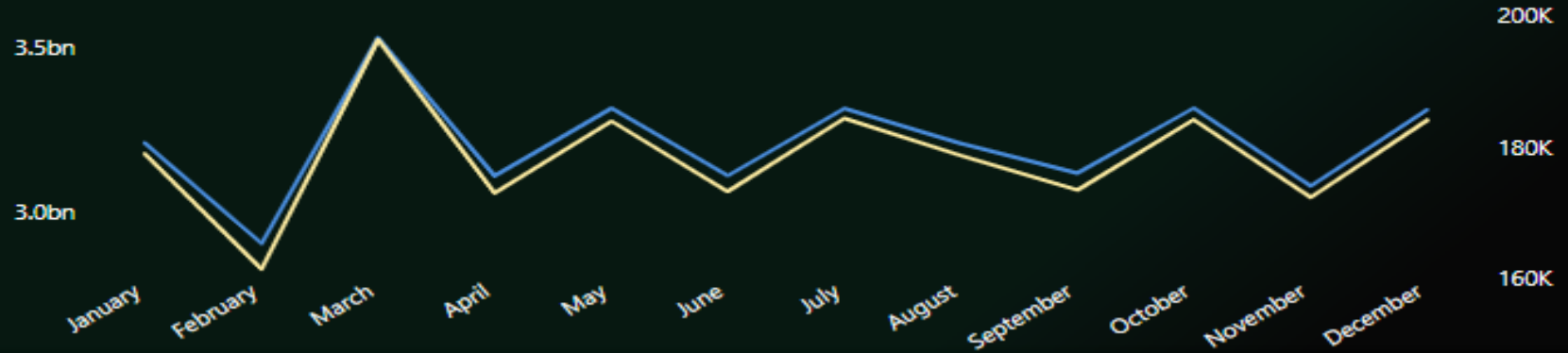


- ❖ Across all locations, Withdrawals has the longest duration on average.
- ❖ Dorne's average Withdrawal, Transfer, and Balance Inquiry durations are comparatively higher than other locations.
- ❖ The Westerlands & The Reachs have lower average transaction duration for Deposits, Transfers, & Withdrawals when compared to other locations.

Trend of Transaction Amount & Count

What is the Trend of Transaction Amount and Transaction Count?

● Transaction Amount ● Transaction Count



- ❖ We had the highest number of transactions and transaction amount in March
- ❖ Other months with high transaction activity include January, May, July, October, and December
- ❖ We had the lowest number of transactions and transaction amount in February

Recommendations

The utilization rate in The Stormlands is comparatively low. Possible solutions to remedy this include:

- i. Make sure that the ATMs are visible and accessible to customers. This could involve relocating the ATMs to more prominent locations, installing signage, or improving lighting and landscaping around the ATMs.
- ii. Offer incentives to customers such as waived transaction fees or cashback rewards.
- iii. Use various marketing channels to promote the availability and convenience of the ATM to customers, such as through social media, email newsletters, or in-branch promotions.
- iv. Consider offering additional services at the ATM, such as the ability to deposit checks or make cash withdrawals in different denominations.
- v. Conduct surveys or use customer analytics to understand the preferences and habits of customers who use the ATM and tailor the ATM's services and features to better meet their needs.

Recommendations

Average Transaction Duration in Dorne is longer when compared to other locations.

Possible solutions to remedy this include:

- i. Increase the number of ATMs available in the branch, as this can reduce wait times and congestion at each individual ATM.
- ii. Consider upgrading the ATMs to newer models with faster transaction times and more advanced features. This can improve the overall experience for customers using the ATM and may encourage them to use it more often.
- iii. Ensure that the ATMs are regularly serviced and maintained to prevent downtime and minimize technical issues that can contribute to longer transaction times.
- iv. Analyze transaction data to identify bottlenecks or issues that may be contributing to longer transaction times. This could involve looking at patterns of usage, common user errors, or technical issues that may be slowing down the process.
- v. Provide customers with education on how to use the ATM more efficiently, such as by highlighting common errors to avoid or offering guidance on how to complete transactions more quickly.

Recommendations

A significant proportion of transactions (>20%) are either Balance Enquiries or Transfers. Possible solutions to remedy this include:

- i. Provide customers with education on alternative banking channels such as phone banking or online banking, highlighting the benefits of these channels and how to use them effectively. This could involve providing brochures or other materials in the branch, as well as online resources and tutorials.
- ii. Consider offering incentives to customers who use alternative banking channels, such as waiving transaction fees or offering cashback rewards. This can encourage customers to try these channels and may help to shift usage away from the ATM.
- iii. Ensure that the phone banking process is simple and straightforward for customers to use, with clear instructions and minimal waiting times.
- iv. Continue to monitor customer behavior and analyze usage data to identify areas where usage of alternative banking channels can be improved.
- v. Offer personalized support to customers who may be hesitant to use alternative banking channels, such as providing one-on-one assistance or guidance on how to get started with phone banking or online banking. This can help to build trust and confidence in these channels and may help to shift usage away from the ATM.

Recommendations

Transactions Activity:

- ❖ ATMs have significantly reduced activity in the early and late hours of the day (Before 5 am & After 8 pm). The Westerlands is the only exception as there is still noticeable activity after 8 pm.
- ❖ Scheduled maintenance should coincide with these periods of reduced activity.
- ❖ Additionally, ATMs should have maximum availability, especially during the peak activity periods for each bank branch.