

# Mobile Phone Sales Dashboard



Mobile Model  
All

Brand  
All

Payment Method  
All

Dashboard

QTD (Quarter to Date)

Same Period last Year

January

February

March

April

May

June

July

August

September

October

November

December

Total\_Sales\_Amount

308M



Total Quantity

8K



Average\_Price

41K



Transactions

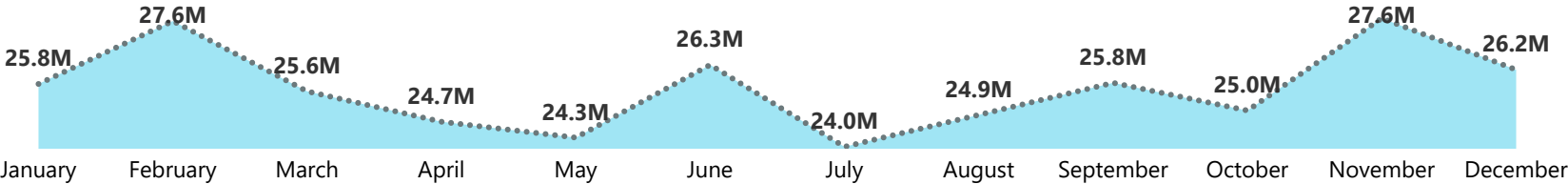
2K



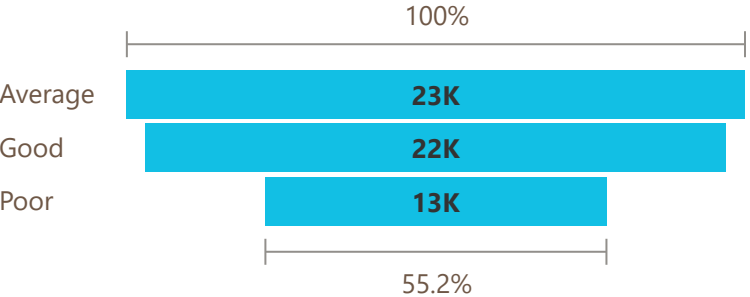
Total\_Sales\_Amount by City



Total\_Sales\_Amount by Month

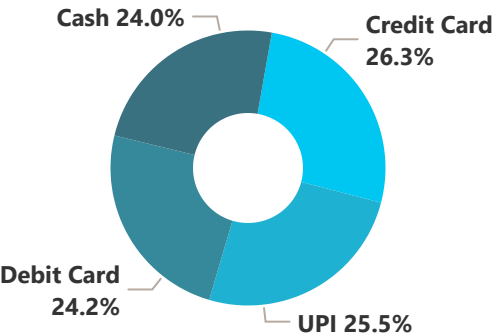


Customer Age by Rating Status

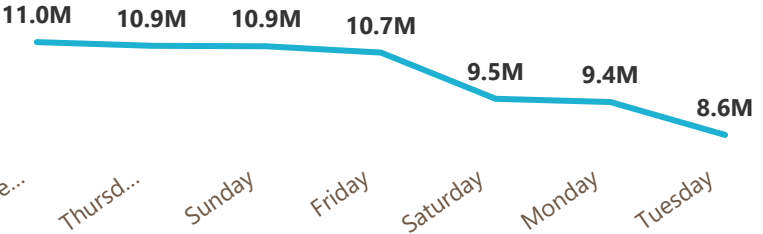


Brand	Total_Sales_Amount	Transactions	Total Quantity
Apple	66962508	302	1590
OnePlus	63593801	316	1569
Samsung	60721036	300	1490
Vivo	60943596	310	1521
Xiaomi	55570506	286	1452
Total	307791448	1514	7622

Transactions by Payment Method



Top 3 Mobile Model by Sales





# Mobile Phone Sales Dashboard



Mobile Model

All

Brand

All

Month

All

QTD

Total\_Sales\_Amount

308M



Total Quantity

8K



Average\_Price

41K

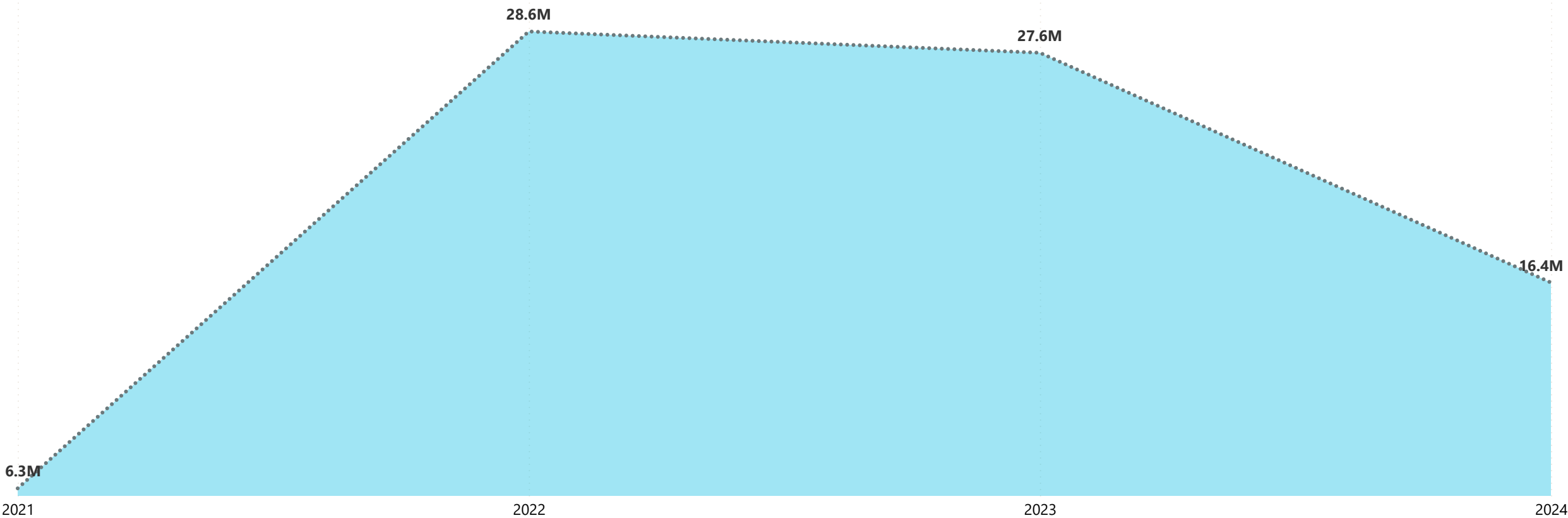


Transactions

2K



QTD by Year





# Mobile Phone Sales Dashboard



Mobile Model  
All

Brand  
All

Year  
All

QTD


Total\_Sales\_Amount

308M



Total Quantity

8K



Average\_Price

41K



Transactions

2K



Year	Quarter	Month	Day	YTD	QTD
2021	Qtr 1	January	11	1,380,848.43	1,380,848.43
2021	Qtr 1	January	12	1,704,759.67	1,704,759.67
2021	Qtr 1	January	13	1,704,759.67	1,704,759.67
2021	Qtr 1	January	14	1,704,759.67	1,704,759.67
2021	Qtr 1	January	15	1,704,759.67	1,704,759.67
2021	Qtr 1	January	16	1,704,759.67	1,704,759.67
2021	Qtr 1	January	17	1,704,759.67	1,704,759.67
2021	Qtr 1	January	18	1,704,759.67	1,704,759.67
2021	Qtr 1	January	19	1,704,759.67	1,704,759.67
2021	Qtr 1	January	20	1,704,759.67	1,704,759.67
2021	Qtr 1	January	21	1,704,759.67	1,704,759.67
2021	Qtr 1	January	22	1,704,759.67	1,704,759.67
2021	Qtr 1	January	23	1,704,759.67	1,704,759.67
2021	Qtr 1	January	24	1,704,759.67	1,704,759.67
2021	Qtr 1	January	25	1,704,759.67	1,704,759.67
2021	Qtr 1	January	26	1,704,759.67	1,704,759.67
2021	Qtr 1	January	27	1,704,759.67	1,704,759.67
2021	Qtr 1	January	28	1,704,759.67	1,704,759.67
2021	Qtr 1	January	29	1,704,759.67	1,704,759.67
2021	Qtr 1	January	30	1,704,759.67	1,704,759.67
2021	Qtr 1	January	31	1,704,759.67	1,704,759.67
2021	Qtr 1	February	1	1,704,759.67	1,704,759.67
Total				80,555,943.97	16,355,114.37

YTD and QTD by Year

