

SEP MONTH QC VARIANCE DASHBOARD

Summary

Source Data

Qc vs Delivered

Delivered vs Backlogs

Date wise Analysis

Decomposition Tree & QA

379K

Total QC

379K

Total QC

66
Total Customer

66
Total Customer

367K
Total Delivered

367K
Total Delivered

16
Process

16
Process


89K
Backlog


89K
Backlog

Jobs

All

Date ▼

01-09-2022 

30-09-2022 

| | |
|----------------------------|-------------------------------|
| Broadcast | Financial documents - Excc... |
| Broadcast Exceptions | Imageserv |
| Digital & Print | Media Invoice |
| Digital & Print Exceptions | Property Management |
| Digital Invoice | Purchase Order |
| Financial documents | Real Estate |

Clear all slicers



Source Data

| S.NO | Customer | Managers_Mail_id | Manager | QC_Sample | Backlog | Delivered %Diff | Delivered_Percentage |
|------|----------|-------------------|----------|-----------|---------|-----------------|----------------------|
| 8 | MOB | Sivagmail.com | Siva | 2500 | 71 | 80.24% | Achieved |
| 86 | MOB | Sivagmail.com | Siva | 2500 | 80 | 106.40% | Achieved |
| 164 | MOB | Sivagmail.com | Siva | 2500 | 38 | 134.68% | Greatest Achieved |
| 242 | MOB | Sivagmail.com | Siva | 2500 | 77 | 2.56% | Target not Achieved |
| 320 | MOB | Sivagmail.com | Siva | 2500 | 52 | 115.44% | Achieved |
| 398 | MOB | Sivagmail.com | Siva | 2500 | 66 | 118.08% | Achieved |
| 476 | MOB | Sivagmail.com | Siva | 2500 | 67 | 112.84% | Achieved |
| 554 | MOB | Sivagmail.com | Siva | 2500 | 66 | 140.44% | Greatest Achieved |
| 632 | MOB | Sivagmail.com | Siva | 2500 | 56 | 84.36% | Achieved |
| 710 | MOB | Sivagmail.com | Siva | 2500 | 55 | 115.96% | Achieved |
| 788 | MOB | Sivagmail.com | Siva | 2500 | 75 | 77.48% | Target not Achieved |
| 866 | MOB | Sivagmail.com | Siva | 2500 | 49 | 108.88% | Achieved |
| 944 | MOB | Sivagmail.com | Siva | 2500 | 64 | 134.08% | Greatest Achieved |
| 1022 | MOB | Sivagmail.com | Siva | 2500 | 62 | 117.60% | Achieved |
| 1100 | MOB | Sivagmail.com | Siva | 2500 | 39 | 119.84% | Achieved |
| 1178 | MOB | Sivagmail.com | Siva | 2500 | 53 | 116.04% | Achieved |
| 1256 | MOB | Sivagmail.com | Siva | 2500 | 76 | 74.04% | Target not Achieved |
| 1334 | MOB | Sivagmail.com | Siva | 2500 | 27 | 88.24% | Achieved |
| 1412 | MOB | Sivagmail.com | Siva | 2500 | 51 | 125.92% | Greatest Achieved |
| 1490 | MOB | Sivagmail.com | Siva | 2500 | 73 | 88.20% | Achieved |
| 1568 | MOB | Sivagmail.com | Siva | 2500 | 78 | 83.80% | Achieved |
| 1646 | MOB | Sivagmail.com | Siva | 2500 | 54 | 80.52% | Achieved |
| 1 | OMG | Prithivigmail.com | Prithivi | 1800 | 47 | 40.17% | Target not Achieved |
| 79 | OMG | Prithivigmail.com | Prithivi | 1800 | 61 | 63.44% | Target not Achieved |
| 157 | OMG | Prithivigmail.com | Prithivi | 1800 | 54 | 141.00% | Greatest Achieved |

66

Total Customer

4

Count of Manager

379K

Total QC

89K

Backlog

Target

Achieved

Greatest Achieved

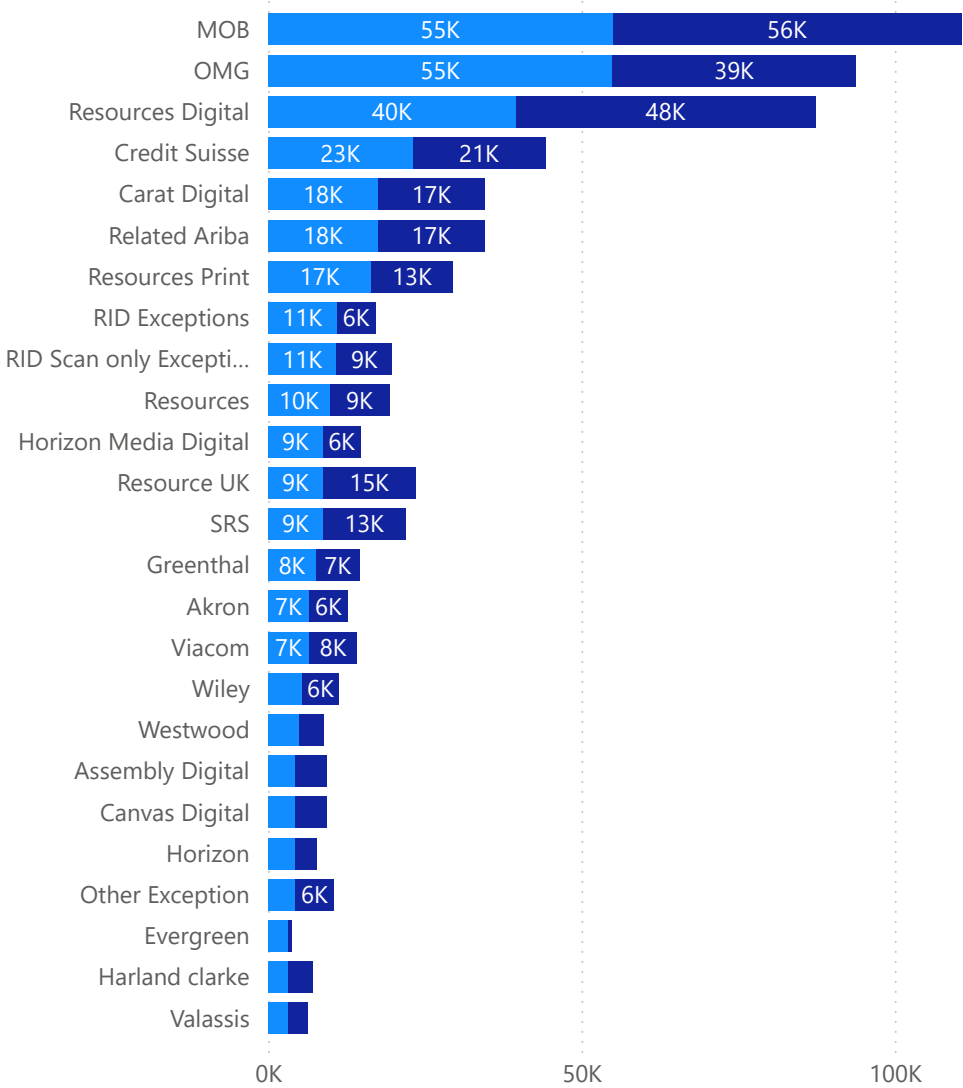
Target not Achieved



QC VS DELIVERED

Total QC vs Delivered by Customers

● Sum of Capacity of QC / Sampling per day ● Sum of Delivered



379K

Total QC

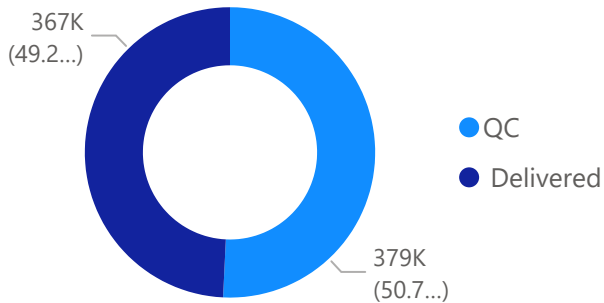
367K

Total Delivered

Total QC by Job Achieved

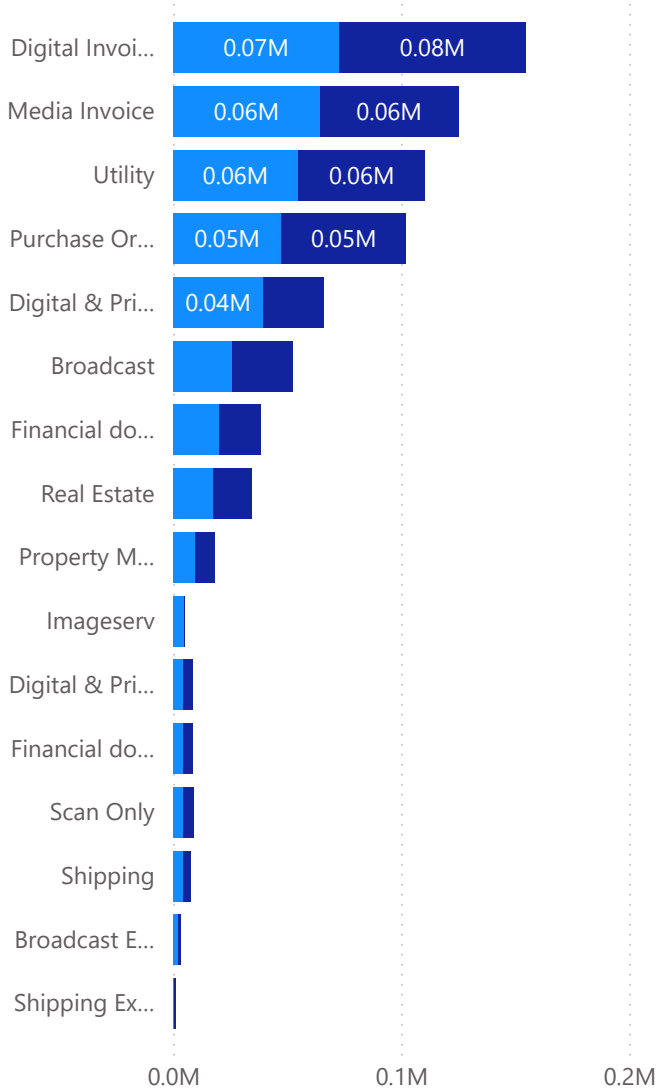


QC vs Delivered



Total QC vs Process

● Sum of Capacity of QC / Sampli... ● Sum of Delivered



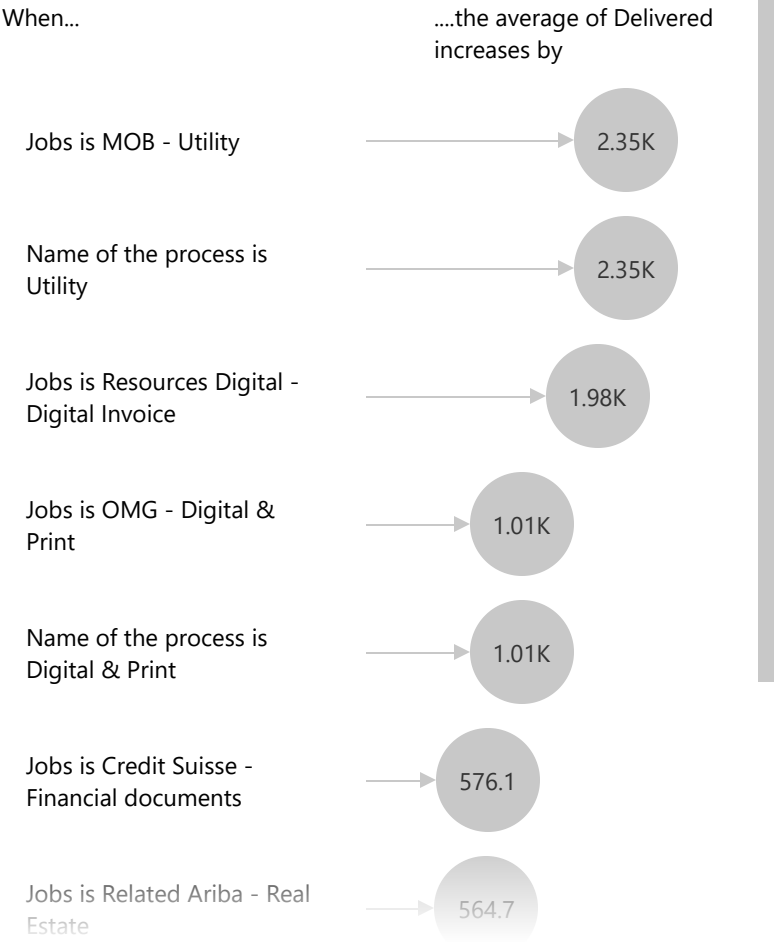


DELIVERD VS BACKLOG

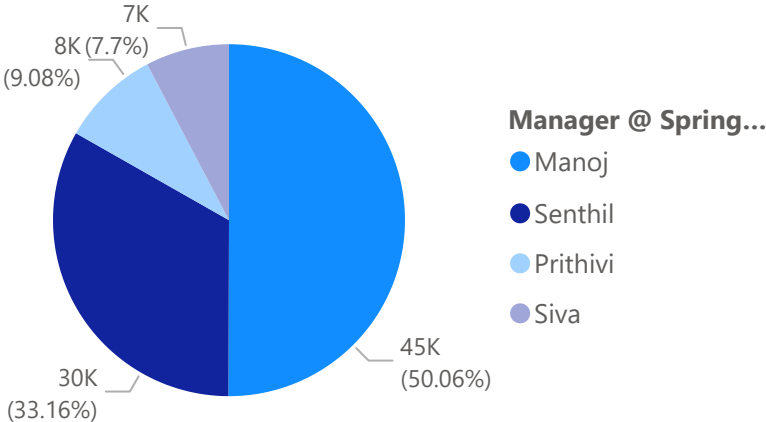
Key influencers Top segments




What influences Delivered to ?



Backlog by Manager



Delivered and Backlog by Manager



Siva

Senthil

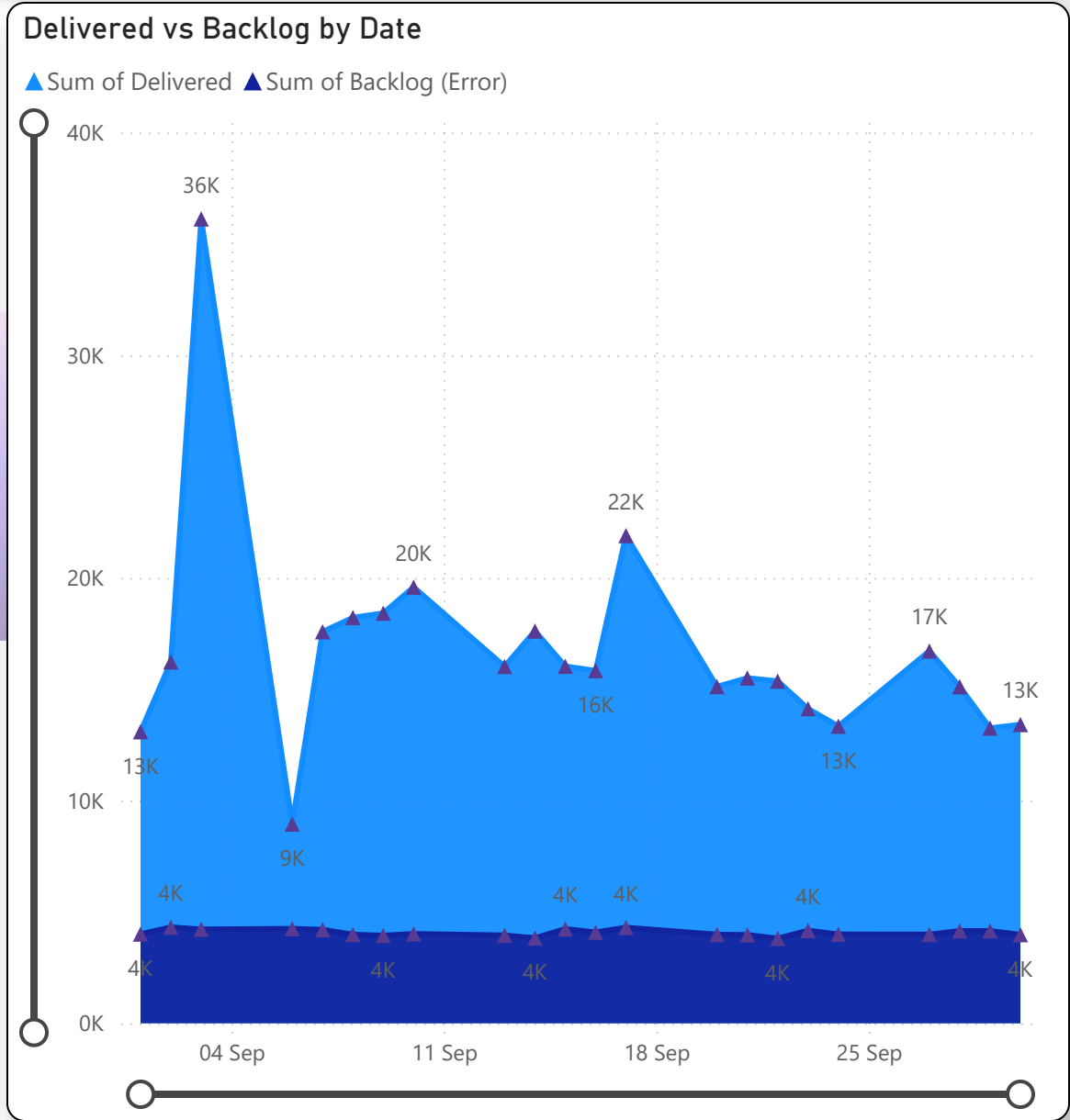
Manoj

Prithivi



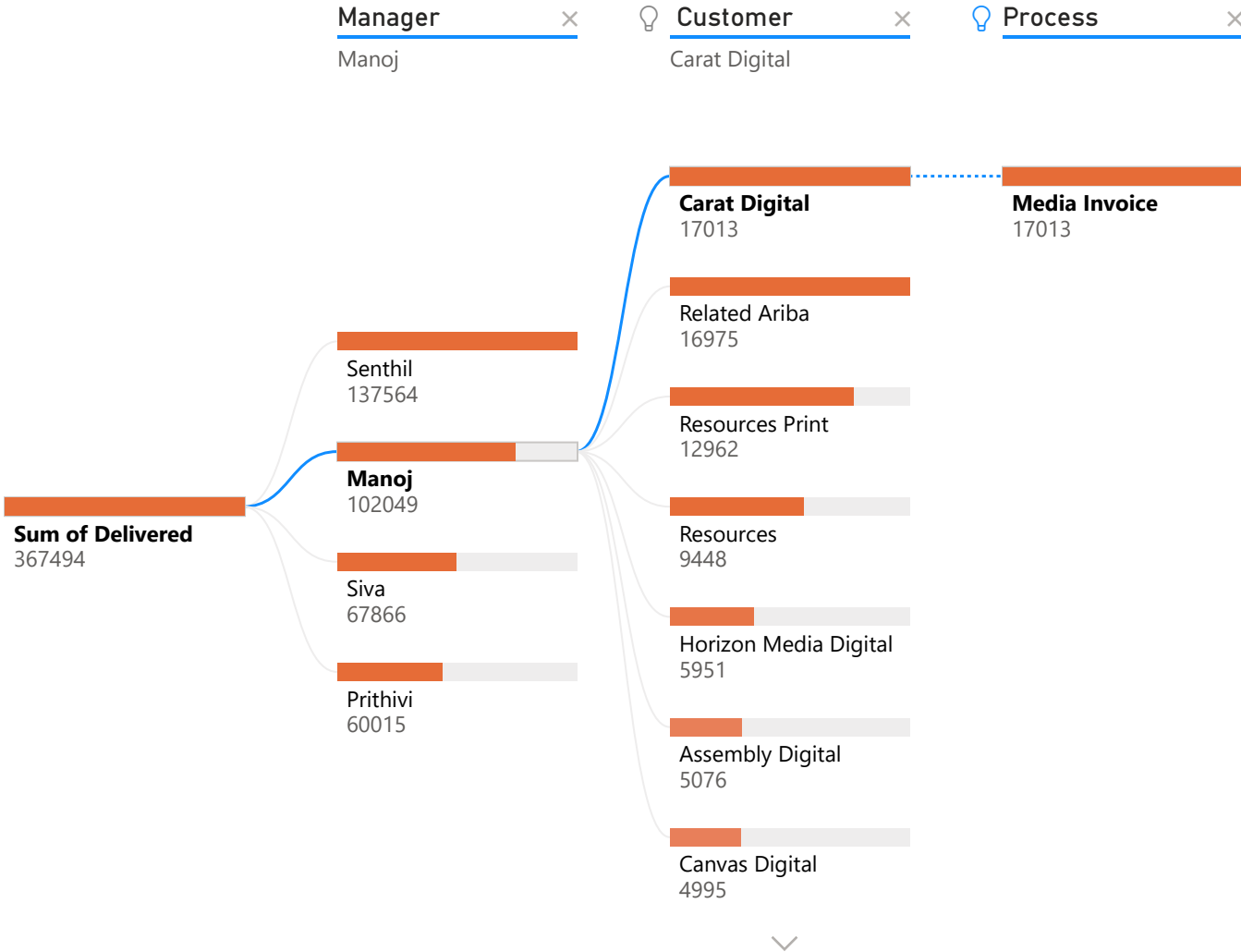
DATEWISE ANALYSIS

| Year | Sum of Capacity of QC / Sampling per day | Sum of Delivered | Sum of Backlog (Error) |
|-----------|--|------------------|------------------------|
| 2022 | 378840 | 367494 | 89492 |
| Qtr 3 | 378840 | 367494 | 89492 |
| September | 378840 | 367494 | 89492 |
| 1 | 17220 | 13089 | 4004 |
| 2 | 17220 | 16225 | 4310 |
| 3 | 17220 | 36118 | 4219 |
| 6 | 17220 | 8944 | 4246 |
| 7 | 17220 | 17579 | 4203 |
| 8 | 17220 | 18215 | 3983 |
| 9 | 17220 | 18414 | 3940 |
| 10 | 17220 | 19583 | 4016 |
| 13 | 17220 | 16020 | 3951 |
| 14 | 17220 | 17612 | 3825 |
| 15 | 17220 | 16028 | 4235 |
| 16 | 17220 | 15832 | 4085 |
| 17 | 17220 | 21898 | 4299 |
| 20 | 17220 | 15116 | 3985 |
| 21 | 17220 | 15503 | 3968 |
| 22 | 17220 | 15365 | 3808 |
| 23 | 17220 | 14124 | 4162 |
| 24 | 17220 | 13338 | 3993 |
| 27 | 17220 | 16715 | 3989 |
| 28 | 17220 | 15111 | 4146 |
| 29 | 17220 | 13253 | 4147 |
| 30 | 17220 | 13412 | 3978 |
| Total | 378840 | 367494 | 89492 |





DECOMPOSITION TREE & QA



1716

Repeated Customer

4

Manager

367K

Total Delivered

16

Process