

BANK LOAN REPORT | SUMMARY



Summary

Overview

Details

State

All

Grade

All

Purpose

All

Total Loan Applications

38.6K

MTD 4.3K
MoM 6.9%

Total Funded Amount

\$435.8M

MTD \$54.0M
MoM 13.0%

Total Amount Received

\$473.1M

MTD \$58.1M
MoM 15.8%

Avg Interest Rate

12.0%

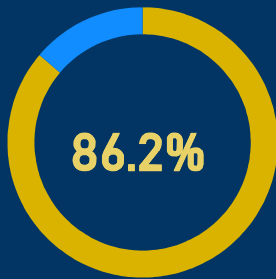
MTD 12.4%
MoM 3.5%

Avg Interest Rate

13.33%

MTD 13.7%
MoM 2.7%

GOOD LOAN ISSUED



Good Loan Applications

33K

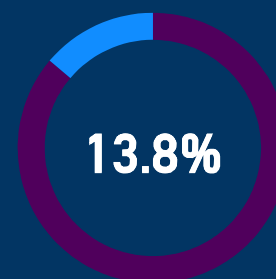
Good Funded Amount

370M

Good Loan Total Received

436M

BAD LOAN ISSUED



Bad Loan Applications

5K

Bad Loan Funded Amounts

66M

Bad Loan Total Received

37M

LOAN STATUS

Loan_status	Total Loan Application	Total Funded Amount	Total Amount Received	MTD Funded Amount	MTD Amount Received	Avg DTI	Avg Interest Rate
Current	1098	\$18,866,500	\$24,199,914	\$3,946,625	\$4,934,318	14.72%	15.10%
Charged Off	5333	\$65,532,225	\$37,284,763	\$8,732,775	\$5,324,211	14.00%	13.88%
Fully Paid	32145	\$351,358,350	\$411,586,256	\$41,302,025	\$47,815,851	13.17%	11.64%
Grand Total	38576	\$435,757,075	\$473,070,933	\$53,981,425	\$58,074,380	13.33%	12.05%

BANK LOAN REPORT | SUMMARY



Summary

Overview

Details

Select Measure

Total Loan Application

Good vs Bad Loan

All

Grade

All

State

All

Total Loan Applications

38.6K

MTD

4.3K

MoM

6.9%

Total Funded Amount

\$435.8M

MTD

\$54.0M

MoM

13.0%

Total Amount Received

\$473.1M

MTD

\$58.1M

MoM

15.8%

Avg Interest Rate

12.0%

MTD

12.4%

MoM

3.5%

Avg Interest Rate

13.33%

MTD

13.7%

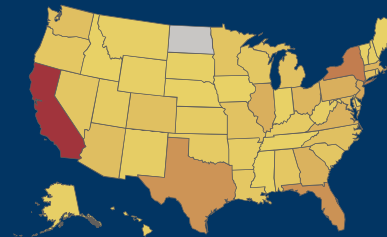
MoM

2.7%

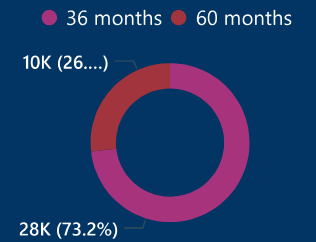
Total Loan Application by Month



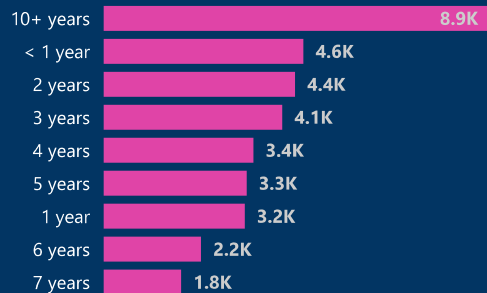
Total Loan Application by State



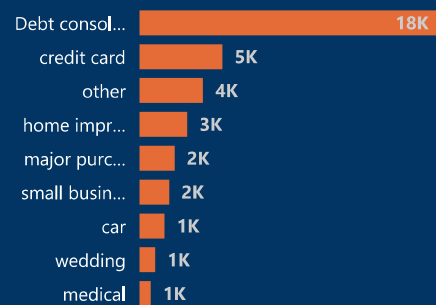
Total Loan Application by Term




Total Loan Application by Employee Length



Total Loan Application by Purpose



Total Loan Application by home_ownership



BANK LOAN REPORT | SUMMARY



Total Loan Applications

38.6K

MTD MoM
4.3K 6.9%

Total Funded Amount

\$435.8M

MTD MoM
\$54.0M 13.0%

Total Amount Received

\$473.1M

MTD MoM
\$58.1M 15.8%

Avg Interest Rate

12.0%

MTD MoM
12.4% 3.5%

Avg Interest Rate

13.33%

MTD MoM
13.7% 2.7%

Summary

Overview

Details

Good vs Bad Loan

All

Grade

All

State

All

ID	Purpose	Home ownership	Sub grade	Grade	Issue_date	Total Funded Amount	Total Interest Rate	Total Installment	Total Amount Received
1068350	car	MORTGAGE	A1	A	Friday, 1 January, 2021	\$3,500	0.06	106.53	\$3,835
1072053	car	RENT	E1	E	Friday, 1 January, 2021	\$3,000	0.19	109.43	\$3,939
1069243	car	RENT	C5	C	Tuesday, 5 January, 2021	\$12,000	0.16	421.65	\$3,522
178977	small business	MORTGAGE	B4	B	Friday, 8 January, 2021	\$25,000	0.10	802.47	\$7,222
190846	home improvement	RENT	E2	E	Friday, 8 January, 2021	\$25,000	0.14	851.41	\$7,662
191730	Debt consolidation	RENT	E4	E	Friday, 8 January, 2021	\$20,000	0.14	687.25	\$24,741
192299	other	RENT	D4	D	Friday, 8 January, 2021	\$16,000	0.13	537.57	\$19,362
192311	Debt consolidation	RENT	B4	B	Friday, 8 January, 2021	\$10,000	0.10	320.99	\$10,995
192616	Debt consolidation	MORTGAGE	B5	B	Friday, 8 January, 2021	\$12,000	0.10	386.99	\$13,865
193452	small business	RENT	A5	A	Friday, 8 January, 2021	\$10,000	0.08	315.12	\$11,344
193586	major purchase	RENT	C2	C	Friday, 8 January, 2021	\$9,000	0.11	292.91	\$10,545
193630	Debt consolidation	RENT	A4	A	Friday, 8 January, 2021	\$4,000	0.08	125.48	\$4,443
194565	Debt consolidation	RENT	B3	B	Friday, 8 January, 2021	\$12,000	0.09	383.45	\$13,801
194762	Debt consolidation	RENT	E1	E	Friday, 8 January, 2021	\$15,450	0.13	523.78	\$17,924
195618	other	MORTGAGE	D2	D	Friday, 8 January, 2021	\$6,000	0.12	199.78	\$7,104
195655	Debt consolidation	OWN	B3	B	Friday, 8 January, 2021	\$18,000	0.09	575.17	\$20,706
196027	Debt consolidation	RENT	B2	B	Friday, 8 January, 2021	\$3,000	0.09	95.42	\$3,433
196148	Debt consolidation	RENT	B2	B	Friday, 8 January, 2021	\$15,000	0.09	477.07	\$17,164