

Overall

Vehicle Type

Revenue

Cancellation

Ratings

Date

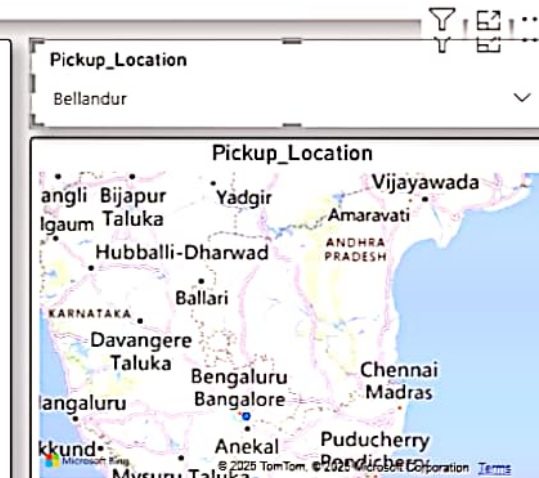
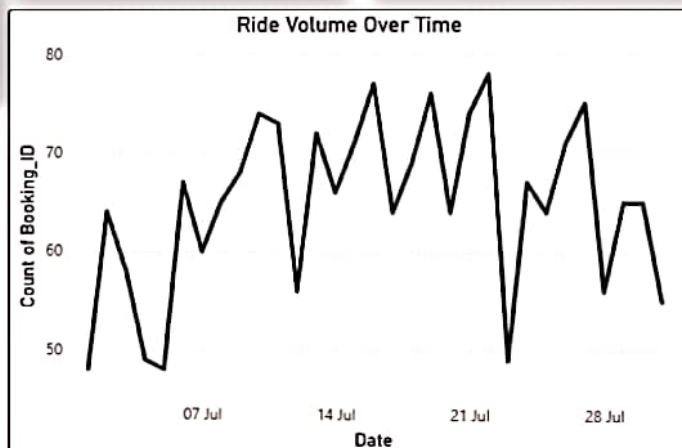
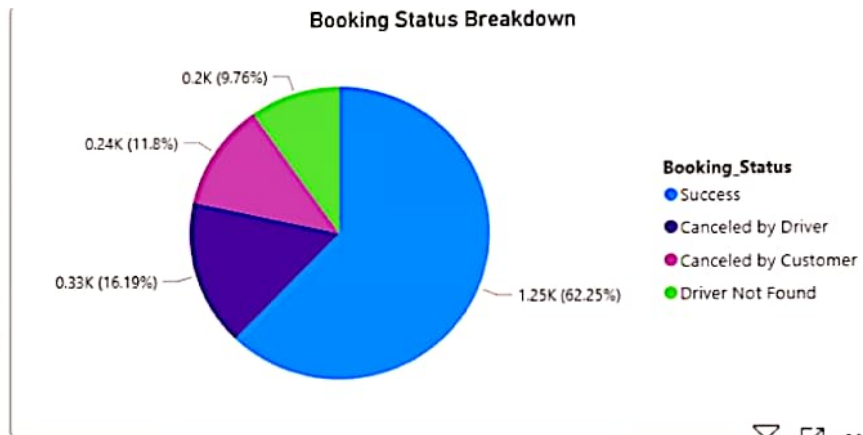
01-07-202431-07-2024

Total Bookings

2008

Total Booking Value

1M



Overall

Vehicle Type

Revenue

Cancellation

Ratings

Date

01-07-2024

31-07-2024

Vehicle Type	Total Booking Value	Success Booking Value	Avg. Distance Travelled	Total Distance Travelled
Prime Sedan	8.30M	5.22M	25.01	235K
Prime SUV	7.93M	4.88M	24.88	224K
Prime Plus	8.05M	5.02M	25.03	227K
Mini	7.99M	4.89M	24.98	226K
Auto	8.09M	5.05M	10.04	92K
Bike	7.99M	4.97M	24.93	228K
E-Bike	8.18M	5.05M	25.15	231K

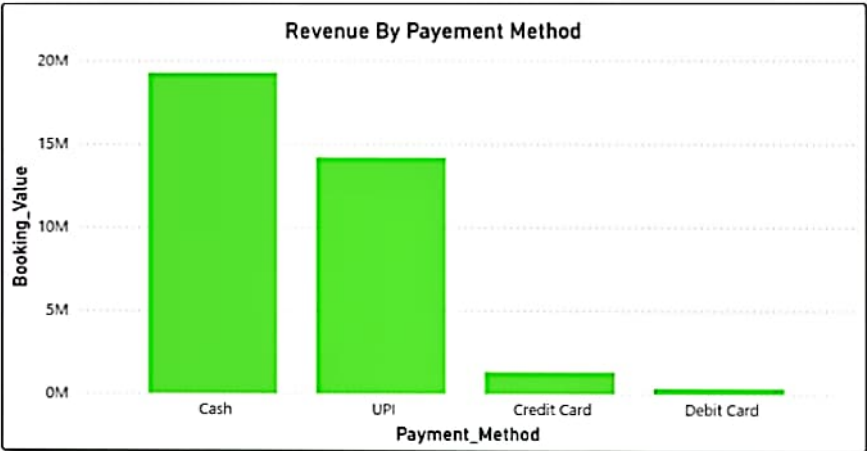
Overall

Vehicle Type

Revenue

Cancellation

Ratings



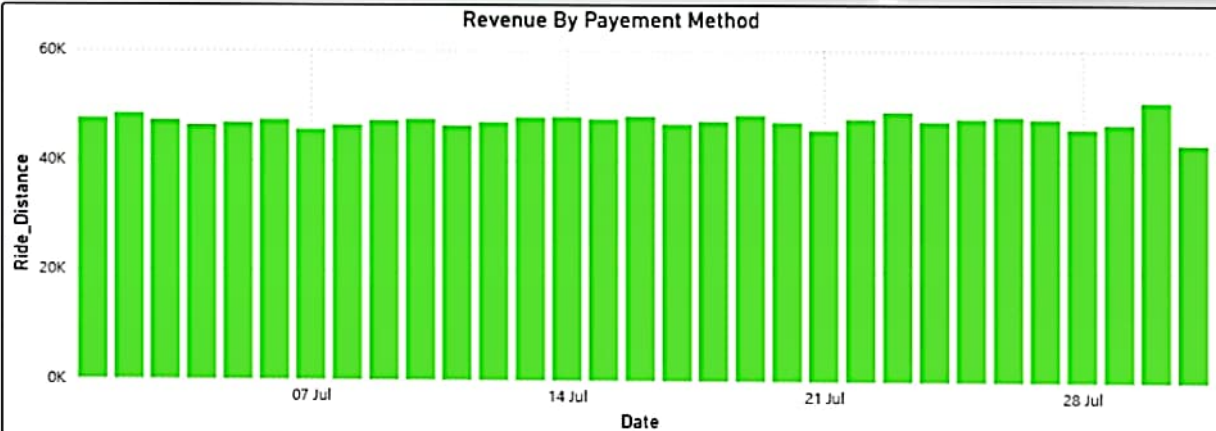
Date

01-07-2024

31-07-2024

Top 5 Customers

Customer_ID	Sum of Booking_Value
CID100033	374
CID100034	2139
CID100043	357
CID100046	385
CID100050	191
CID100052	199
Total	56534614



Overall

Vehicle Type

Revenue

Cancellation

Ratings

Date

01-07-202431-07-2024

Total Bookings

103024

Success Bookings

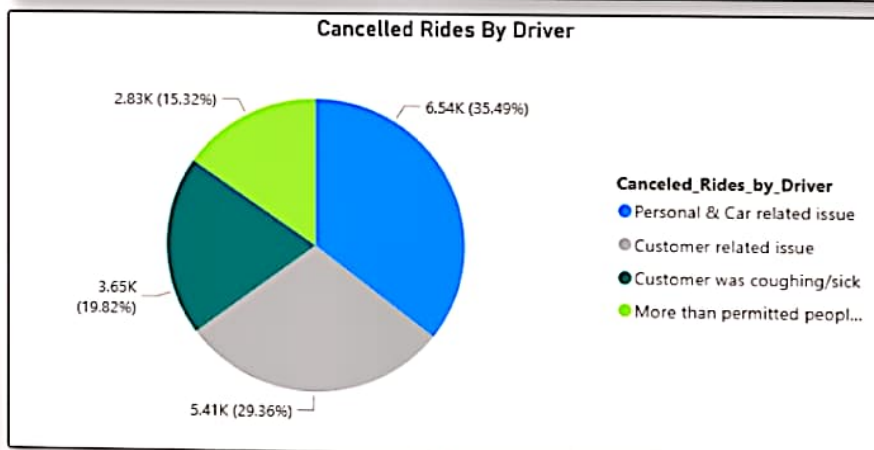
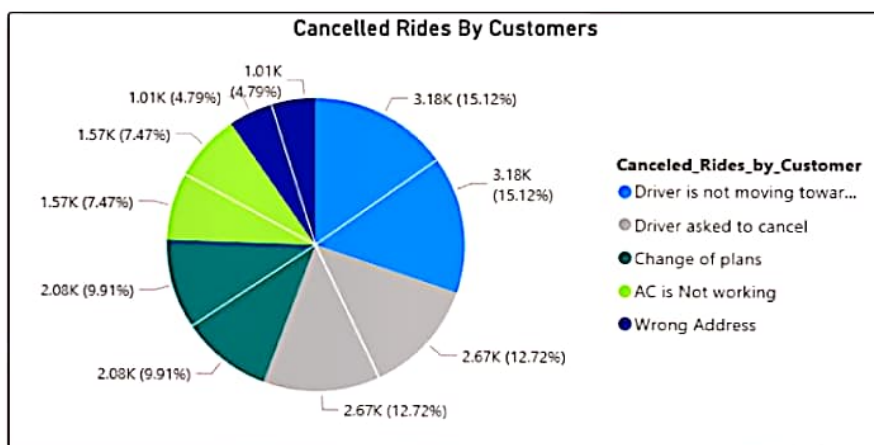
63967

Cancelled Bookings

28933

Cancellation Rate in %

28.08





Overall



Vehicle Type



Revenue



Cancellation



Ratings

Date

01-07-2024

31-07-2024

### Driver Ratings

Prime Sedan	Prime SUV	Prime Plus	Mini	Auto	Bike	E-Bike
3.99	4.01	4.00	3.99	4.00	3.98	4.01

### Customer Ratings

Prime Sedan	Prime SUV	Prime Plus	Mini	Auto	Bike	E-Bike
4.00	4.00	4.01	4.00	4.00	3.99	3.99