

Sales Transaction Dashboard

Quarter

Qtr 1

Qtr 2

Qtr 3

Qtr 4

Total Revenue

60.1M

Total Profit

53.4M

Total Quantity

5.3M

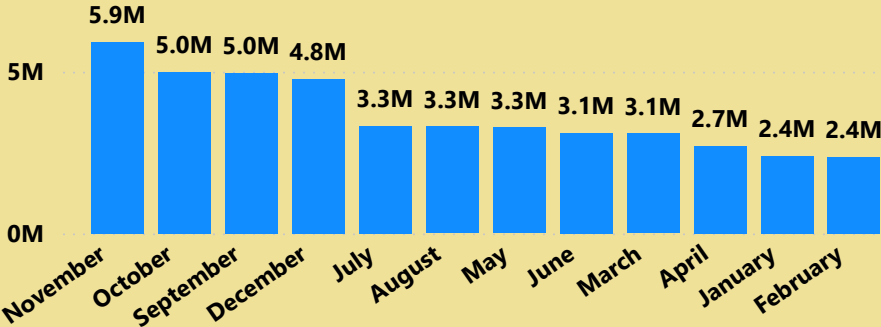
Total Customers

4738

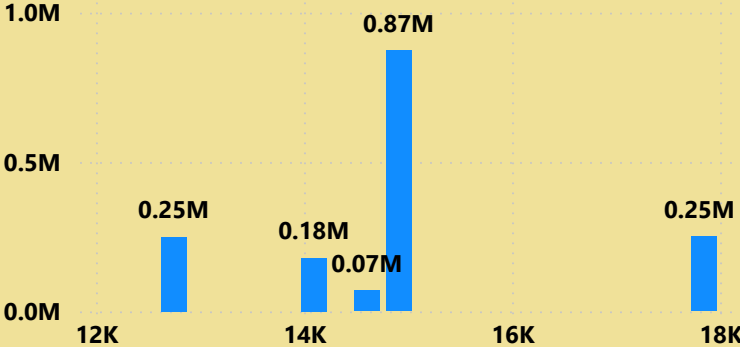
Total Transaction Count

531.10K

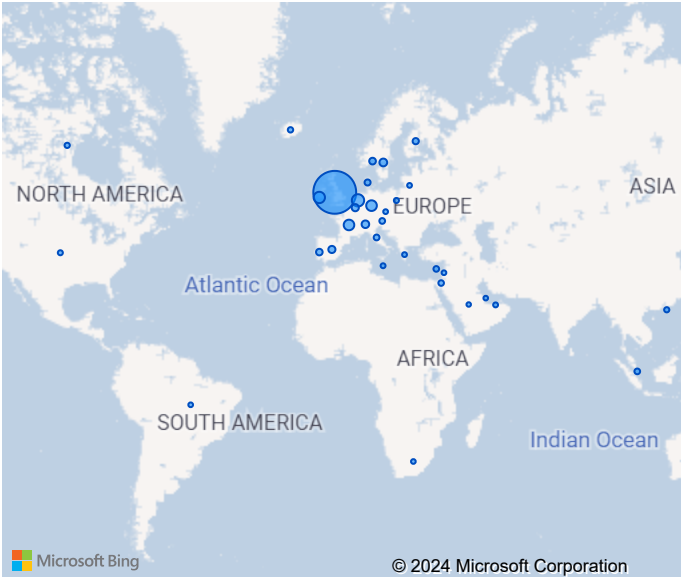
Profit by Month



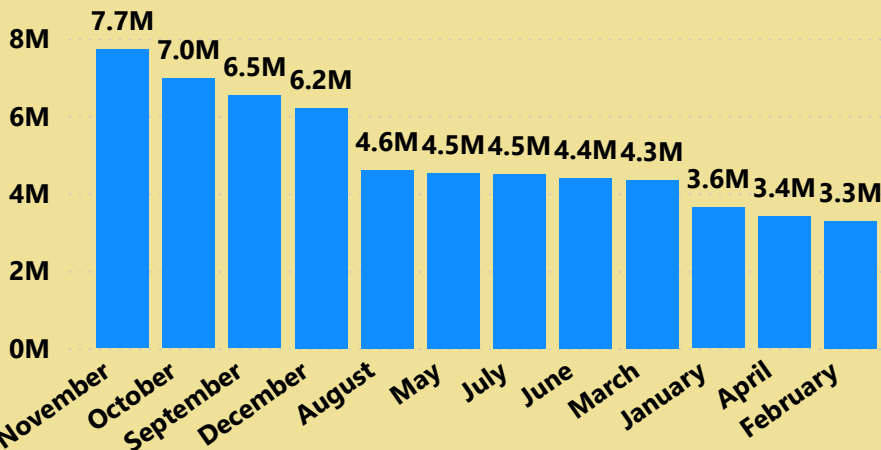
Top 5 Sales by Customer



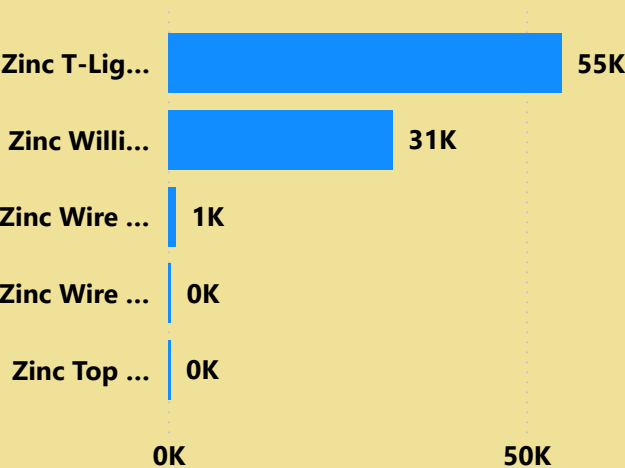
Sales by Country



Sales by Month



Top 5 Sales by Product



Country	Sum of Total_price	total_profit
United Kingdom	49856714.0	43779639.1
Sweden	396042.9	390965.0
Switzerland	358150.2	327697.6
Spain	265577.9	233034.8
Singapore	63481.3	59981.7
Unspecified	32640.1	26876.4
USA	17428.8	12833.9
United Arab Emirates	11966.4	11082.5
RSA	4260.0	3458.0
Saudi Arabia	903.2	776.0
Total	51007164.8	44846344.9

Sales Transaction Forecasting for next 15 days

