

Credit Card Customer Report

Clear all...

Revenue

57M

Total Interst

8M

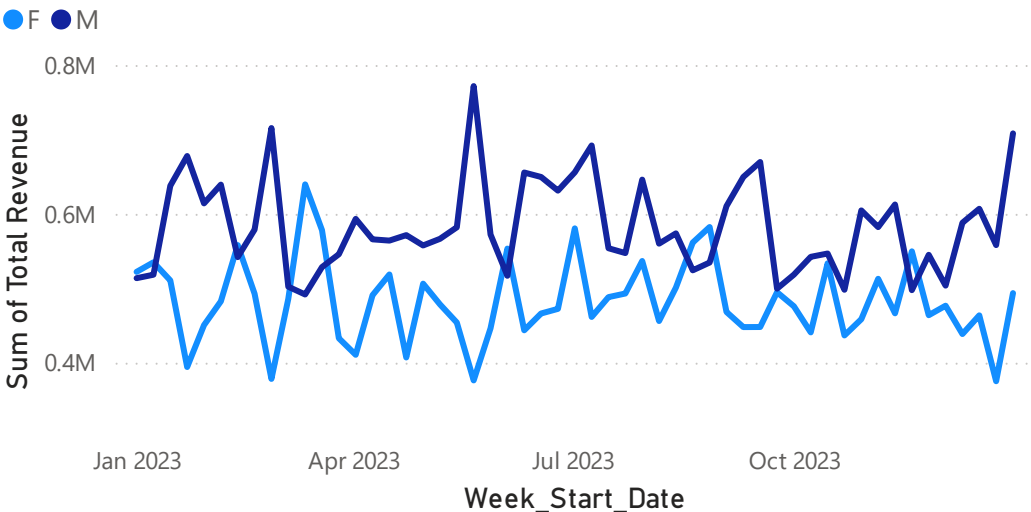
Income

588M

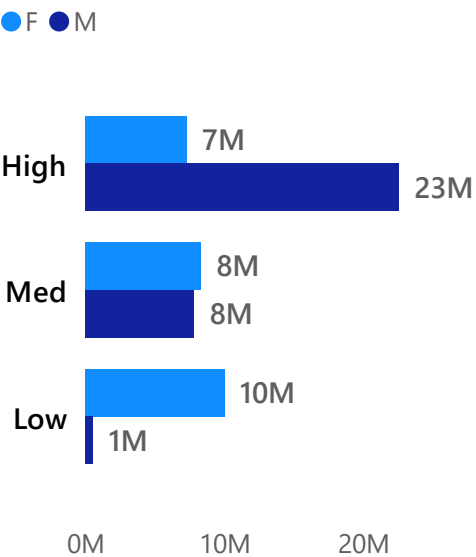
CSS

3.19

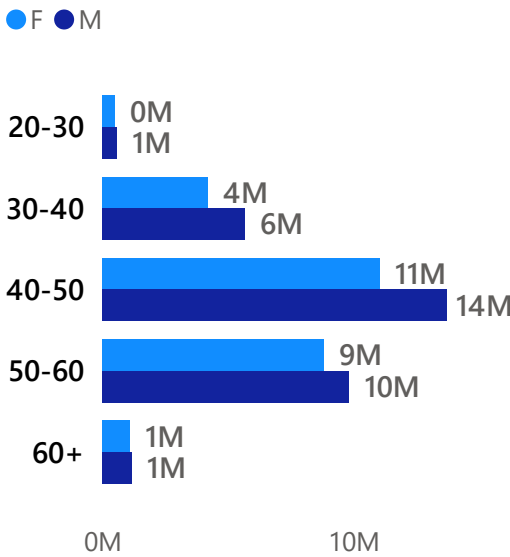
Revenue by Week



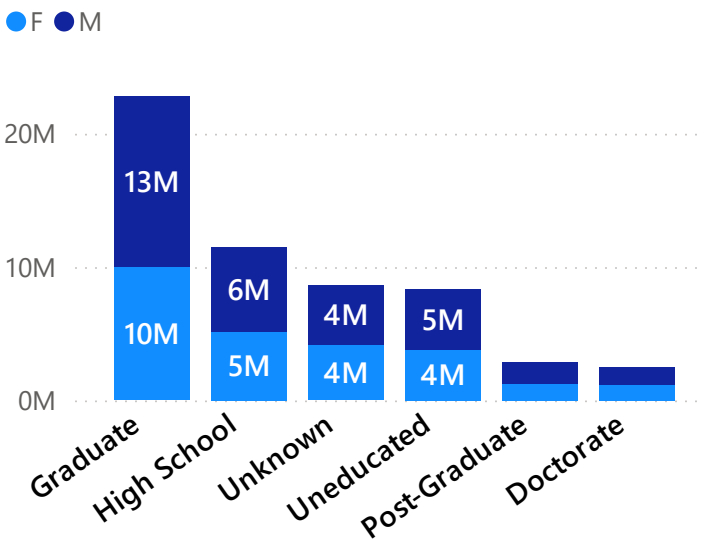
Revenue by Income



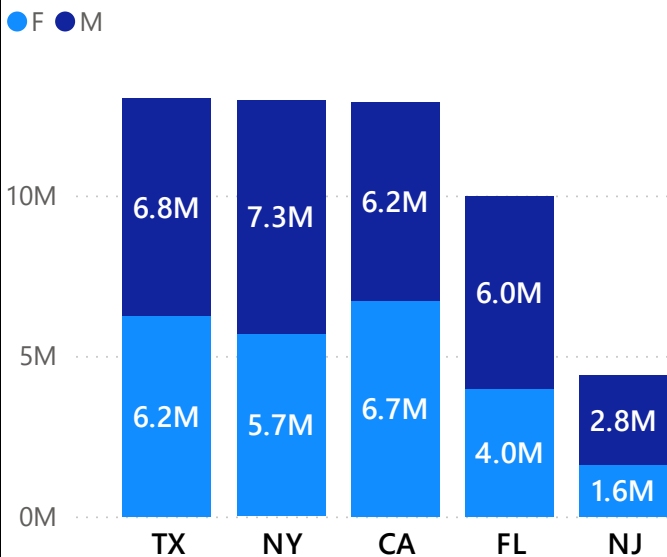
Revenue by Age Group



Revenue by Education



Top 5 States



M

F

31M

26M

Qtr

All

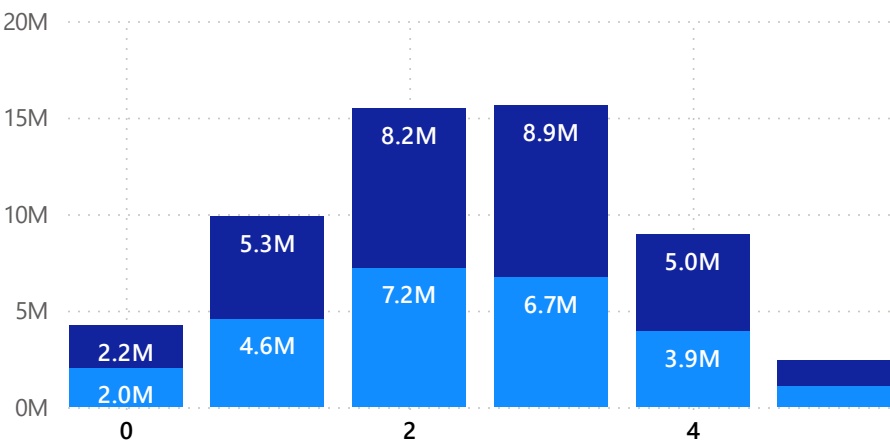
Week_Start_Date

All

Card_Category

All


Revenue by Dependent



Customer_Job	Sum of Total Revenue	Sum of Interest Earned	Sum of Income
Blue-collar	7040606	967,751.42	73516911
Businessman	17697472	2,584,604.01	190350431
Govt	8335534	1,182,230.84	90834727
Retirees	4617448	641,692.22	49619308
Selfemployee	8542826	1,141,510.40	77659931
White-collar	10283124	1,464,690.92	105618475
Total	56517011	7,982,479.81	587599783



Credit Card Transaction Report



Revenue

57M

Amount

45.5M

Count

667.2K

Total Interst

8.0M



Card_Categor	Sum of Total Revenue	Sum of Total Trans Amt	Sum of Interest Earned
Blue	47188612	37840749	6,614,172.62
Gold	2533682	2091362	384,755.16
Platinum	1135608	953314	161,629.05
Silver	5659109	4647596	821,922.98
Total	56517011	45533021	7,982,479.81

Age Groups

Week_Start_Date

All

All

