

Filter By City

All

Filter By Room Type

All

May 24

Jun 24

Jul 24

W
19

W
20

W
21

W
22

W
23

W
24

W
25

W
26

W
27

W
28

W
29

W
30

W
31

Revenue

1.69bn

0.00

RevPar

7337

0.0

DSRN

2,528

0.0

Occupancy %

57.8%

0.0

ADR

12.70K

0.0

Realisation

70.1%

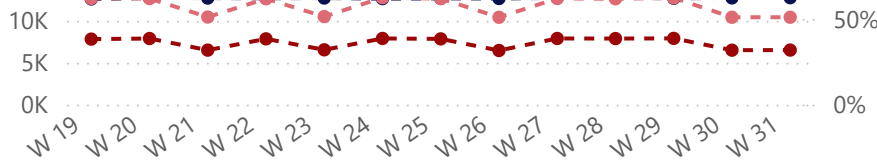
0.0

Values with arrows in bottom are Week on Week Change in %

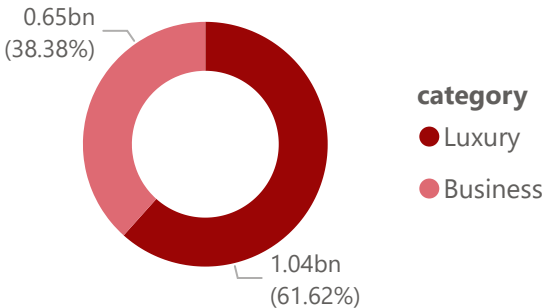
Day Type	RevPAR	Occupancy %	ADR	Realisation %
Weekend	7972	62.64%	12,725.49	70.6%
Weekday	7083	55.85%	12,682.41	69.9%
Total	7337	57.79%	12,695.75	70.1%

Trend By Key Metrics

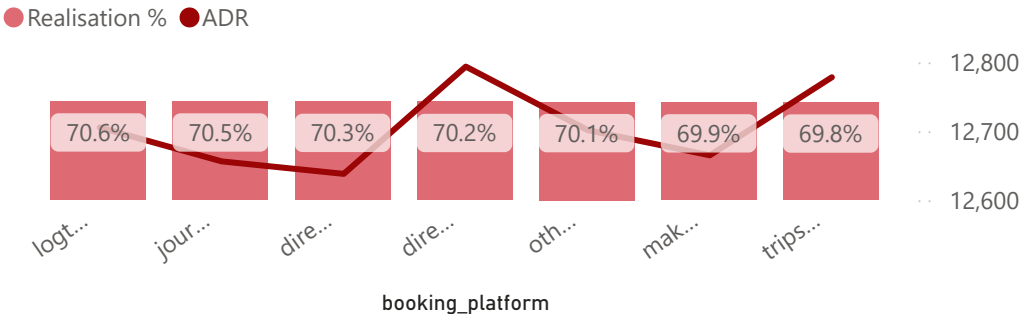
RevPAR ADR Occupancy %



% Revenue by category



Realisation % and ADR by Platform

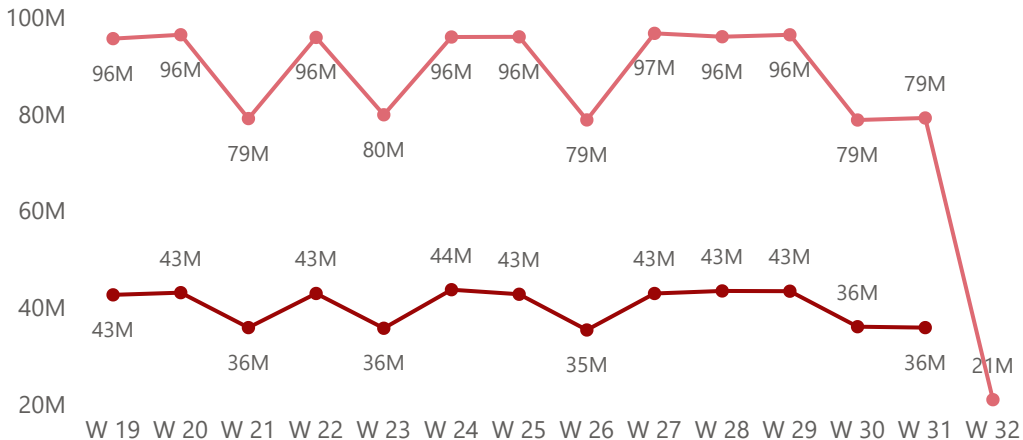


Property By Key Metrics

Property Id	Property Name	city	Revenue	RevPAR	Occupancy %	ADR	DSRN	DBRN	DURN	Realisation %	Cancellation %	Average Rating
16558	Atliq Grands	Delhi	36M	7525	65.81%	11,436	52	34	24	70.0%	25.08%	4.25
16559	Atliq Exotica	Mumbai	117M	10629	65.85%	16,141	121	80	56	70.4%	24.63%	4.32
16560	Atliq City	Delhi	54M	6281	53.61%	11,714	95	51	36	71.2%	24.03%	3.01
16561	Atliq Blu	Delhi	57M	8612	65.66%	13,115	73	48	33	69.9%	25.56%	4.28
16562	Atliq Bay	Delhi	56M	6254	53.40%	11,712	98	52	36	69.3%	25.24%	3.07
16563	Atliq Palace	Delhi	88M	8269	66.25%	12,480	117	78	54	70.0%	25.19%	4.27
17558	Atliq Grands	Mumbai	74M	7953	53.60%	14,839	102	55	38	69.9%	25.67%	3.05
17559	Atliq Exotica	Mumbai	98M	10107	66.09%	15,293	101	67	47	70.8%	24.04%	4.32
17560	Atliq City	Mumbai	87M	7763	53.07%	14,629	123	65	45	69.5%	25.12%	3.04
17561	Atliq Blu	Mumbai	73M	9447	66.19%	14,271	85	56	39	70.1%	24.41%	4.30
17562	Atliq Bay	Mumbai	51M	6803	44.86%	15,167	83	37	26	69.6%	25.44%	2.37
17563	Atliq Palace	Mumbai	100M	10592	66.13%	16,016	104	69	49	70.7%	24.38%	4.29
17564	Atliq Seasons	Mumbai	65M	7397	44.57%	16,597	97	43	31	70.6%	24.81%	2.30
18558	Atliq Grands	Hyderabad	46M	5514	53.38%	10,331	91	49	34	69.7%	25.07%	3.06
18559	Atliq Exotica	Hyderabad	47M	4061	44.57%	9,111	128	57	40	70.6%	24.33%	2.33
18560	Atliq City	Hyderabad	60M	6068	66.07%	9,185	109	72	51	70.9%	24.13%	4.26
Total			1,688M	7337	57.79%	12,696	2,528	1,461	1,025	70.1%	24.84%	3.62

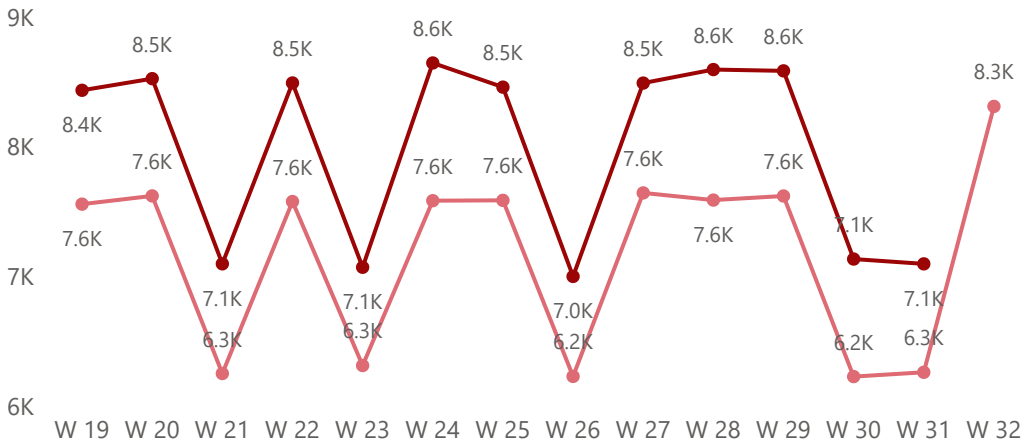
Revenue Trend by Week

● Weekday ● Weekend



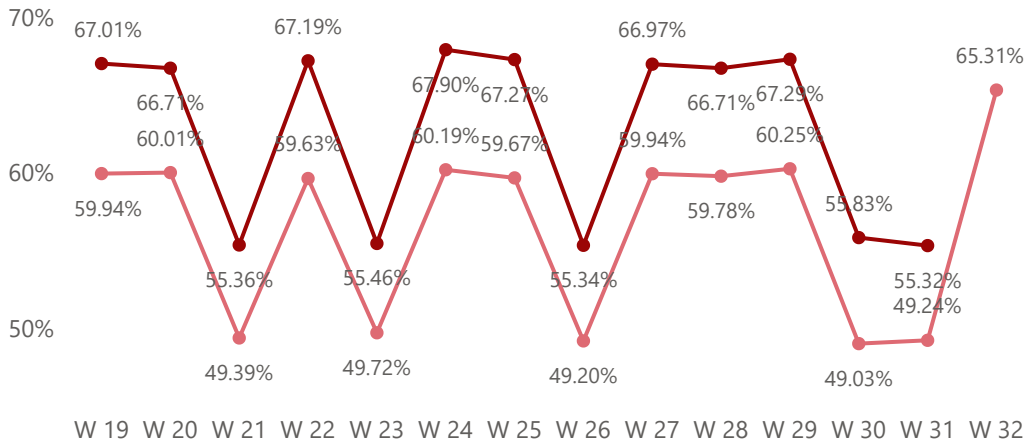
RevPar by Week no & Day type

Weekday Weekend



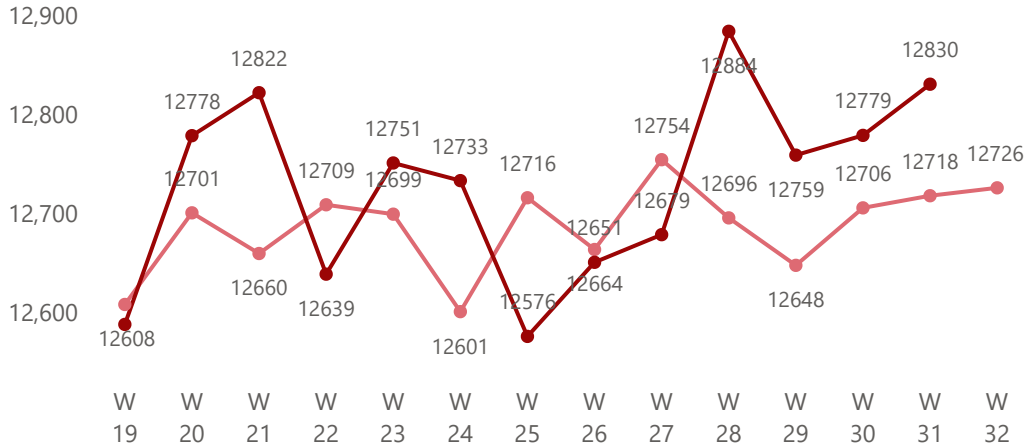
Occupancy % by Week

Weekday Weekend

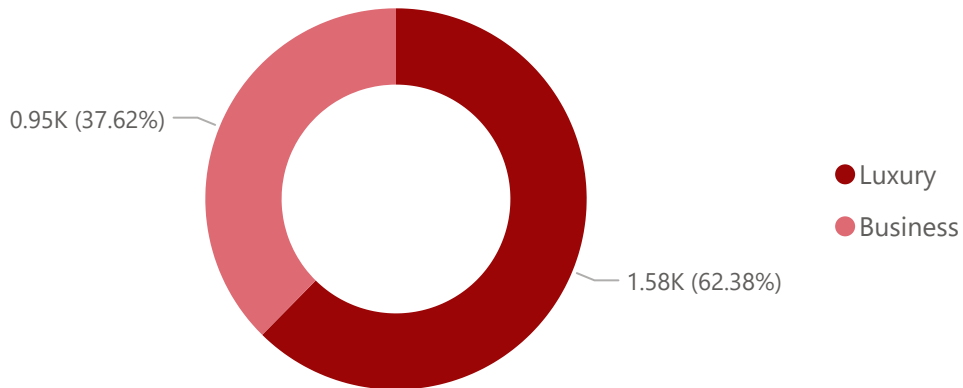


ADR Trend by Week

Weekday Weekend



DSRN by category



Realisation% by Week

● Weekday ● Weekend

