

E-COMMERCE SALES DASHBOARD

Qtr 1

Qtr 2

Qtr 3

Qtr 4

All

37K

Sum of Profit

438K

Sum of Amount

5615

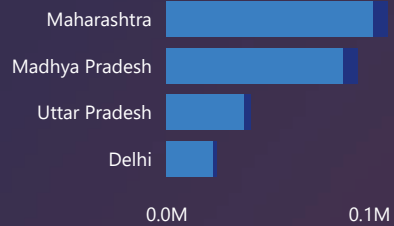
Sum of Quantity

121K

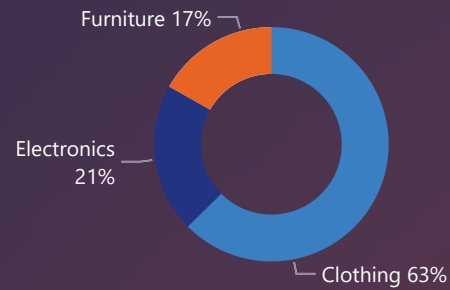
Sum of AOV

Sum of Amount and Sum of Profit by State

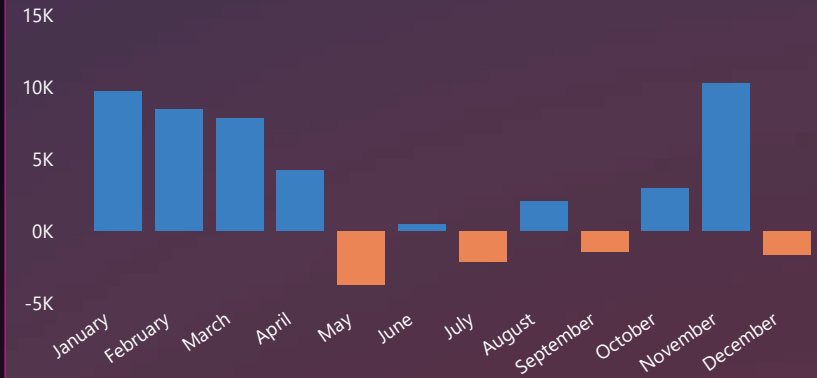
Sum of Amount Sum of Profit



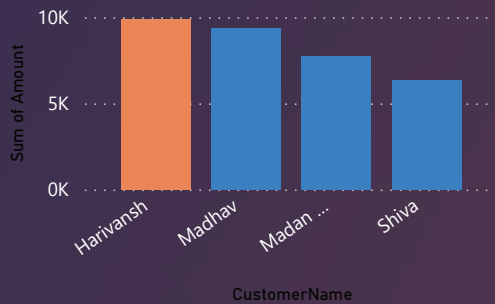
Sum of Quantity by Category



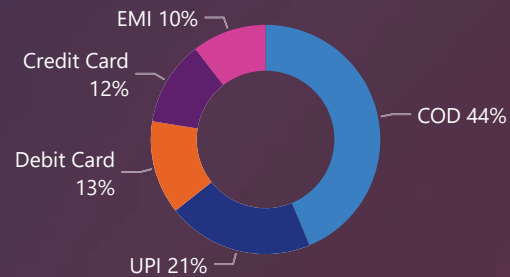
Profit by Month



Sum of Amount by CustomerName



Sum of Quantity by PaymentMode



Sum of Profit by Sub-Category

