



- Quarter

☐ Select all

☐ Q1

☐ Q2

☐ Q3

☐ Q4
- Month

☐ Select all

☐ January

☐ February

☐ March

☐ April

☐ May

☐ June

☐ July

☐ August

☐ September
- Day Of Week

☐ Select all

☐ Monday

☐ Tuesday

☐ Wednesday

☐ Thursday

☐ Friday

☐ Saturday

☐ Sunday

\$654,04M

Total Revenue Before Discounts

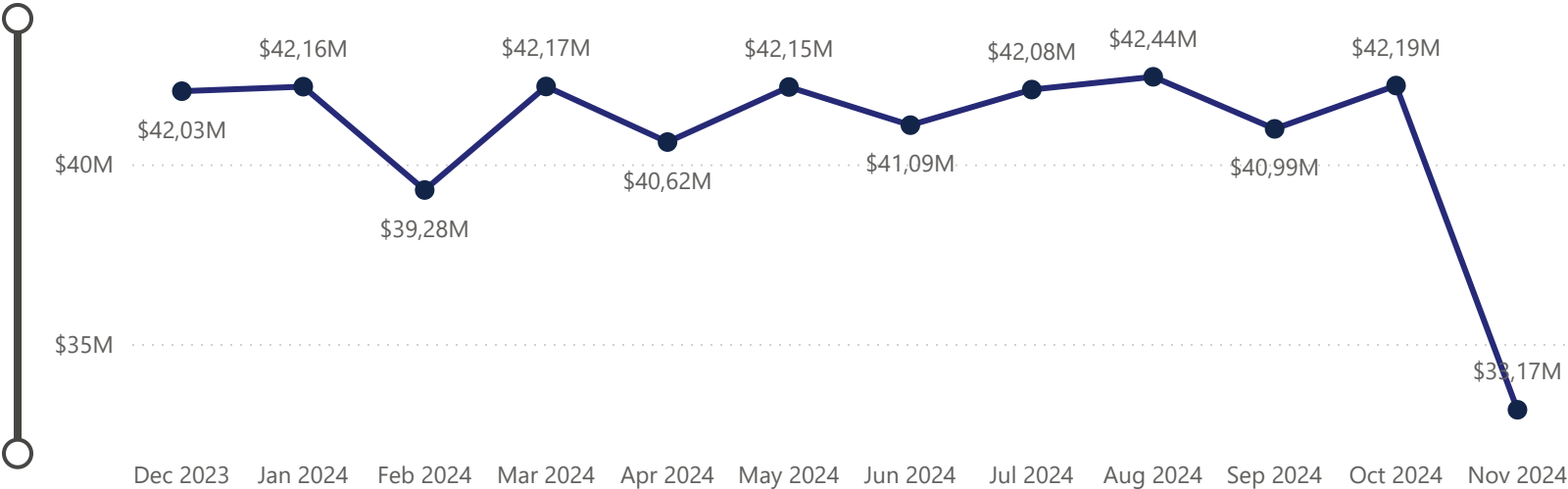
\$490,37M

Total Revenue After Discounts

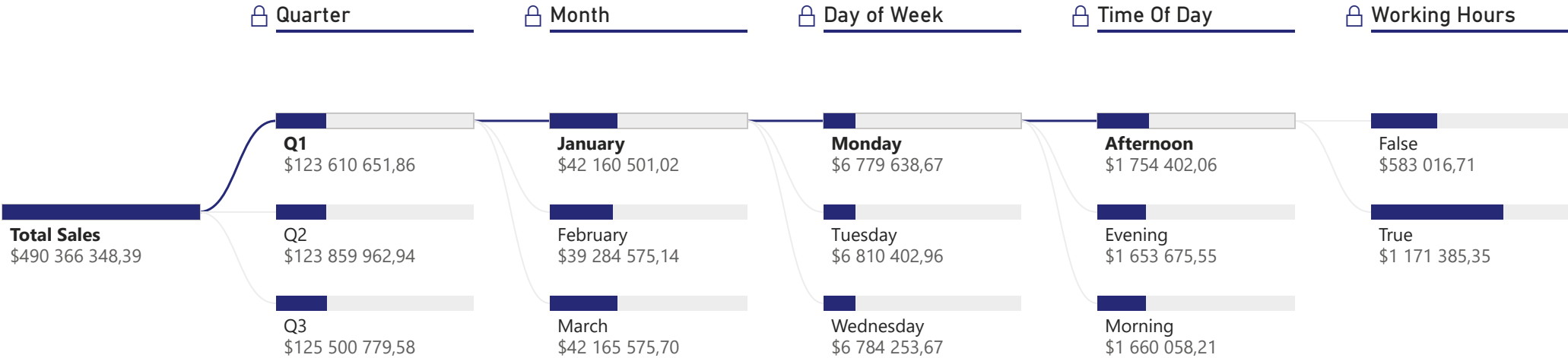
2,59M

Total Items Sold

Total Sales by Years / Months



Total Sales Time Breakdown





Category

- ☐ Select all
- ☐ Beauty & Personal Care
- ☐ Books
- ☐ Clothing
- ☐ Electronics
- ☐ Home & Kitchen
- ☐ Sports & Outdoors

Subcategory

-
- ☐ Select all
- ☐ Academic (Books)
- ☐ Accessories (Clothing)
- ☐ Accessories (Electronics)
- ☐ Activewear (Clothing)
- ☐ Appliances (Home & Kitchen)
- ☐ Audio (Electronics)
- ☐ Bath & Body (Beauty & Personal Care)
- ☐ Bedding (Home & Kitchen)
- ☐ Biography (Books)
- ☐ Cameras (Electronics)
- ☐ Camping Gear (Sports & Outdoors)
- ☐ Children Literature (Books)
- ☐ Cookware (Home & Kitchen)
- ☐ Cycling (Sports & Outdoors)
- ☐ Decor (Home & Kitchen)
- ☐ Dresses (Clothing)
- ☐ Fiction (Books)

\$490,37M

Total Revenue

Clothing

Best Selling Category

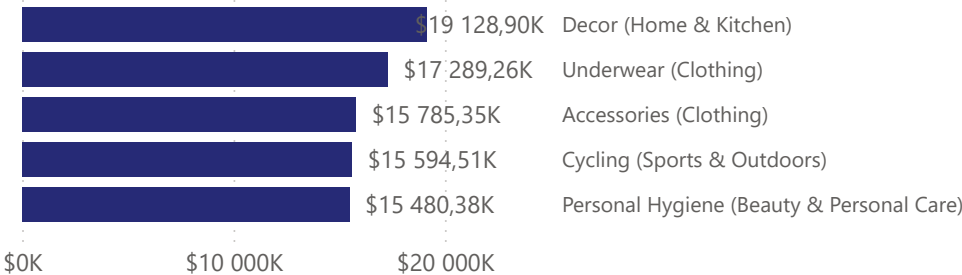
2,59M

Total Items Sold

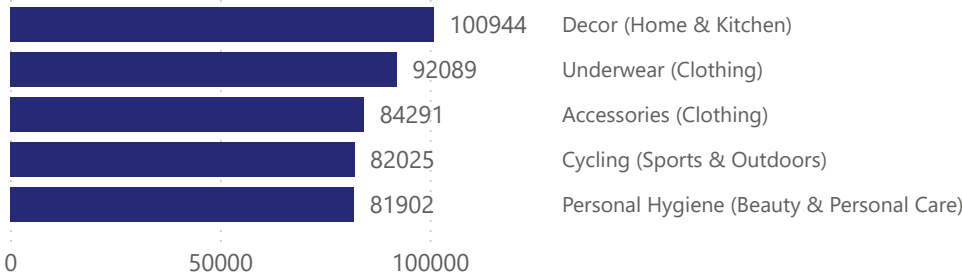
Clothing

Most Items Sold Category

Top 5 Best Selling Subcategories

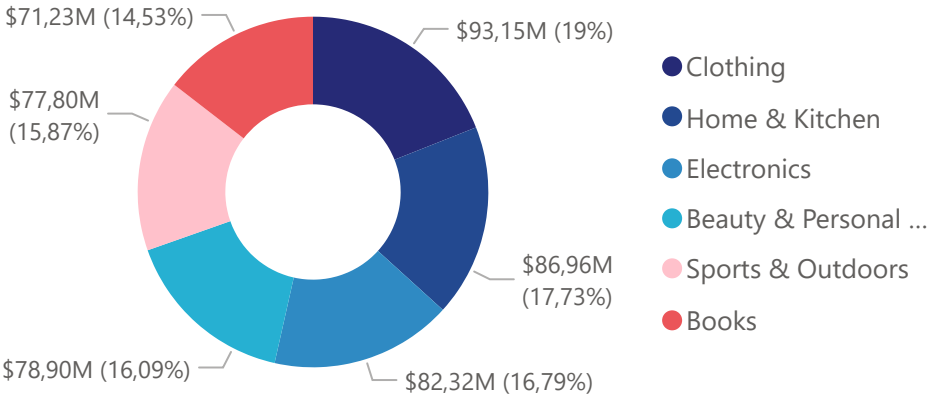


Top 5 Most Items Sold Subcategories



Manufacturer	Quantity	Sales Before Discount	Sales After Discount
H&M	100686	\$25,232,508.45	\$18,891,171.54
Columbia	98600	\$25,112,415.08	\$18,824,934.32
Harpercollins	97177	\$24,391,212.16	\$18,234,150.80
Philips	87622	\$22,185,926.62	\$16,680,356.11
Levi's	87114	\$21,608,396.73	\$16,191,086.19
Macmillan	80787	\$20,290,144.05	\$15,186,599.11
Whirlpool	79917	\$20,234,446.16	\$15,161,868.12
Sony	74981	\$18,918,194.84	\$14,192,997.21
Kitchenaid	72063	\$18,196,849.92	\$13,652,479.50
REI	71697	\$18,139,862.52	\$13,530,506.64
Unilever	68979	\$17,213,437.17	\$12,888,253.72
Shiseido	67212	\$16,972,441.37	\$12,731,145.06
Coleman	66284	\$16,732,216.03	\$12,529,315.08
Procter & Gamble	63812	\$16,225,002.06	\$12,191,801.80

Total Sales by Product Categories





Regions

- ☐ Select all
- ☐ Africa
- ☐ Asia
- ☐ Australia
- ☐ Europe
- ☐ North America
- ☐ South America

Countries

-
- ☐ Select all
- ☐ Argentina
- ☐ Australia
- ☐ Brazil
- ☐ Canada
- ☐ Chile
- ☐ China
- ☐ Colombia
- ☐ Egypt
- ☐ France
- ☐ Germany
- ☐ India
- ☐ Italy
- ☐ Japan
- ☐ Kenya
- ☐ Mexico
- ☐ Morocco

\$490,37M

Total Revenue

2,59M

Total Items Sold

531 Chandler Rest, Wrightland, New Zealand

Top Revenue-Generating Store Location

Top 10 Revenue-Generating Stores

	\$2,13M	531 Chandler Rest, Wrightland, New Zealand
	\$2,12M	161 Ashley Hollow Apt. 059, Jessicaside, New Zealand
	\$2,11M	695 Alvarez Point Apt. 555, East Jessicafort, New Zealand
	\$2,11M	2773 Emily Glens Suite 091, East Jessicafort, New Zealand
	\$2,10M	938 Williams Islands Suite 029, Cynthiaville, New Zealand
	\$2,10M	929 Cunningham Mall, Orozcostad, New Zealand
	\$2,07M	5580 Melendez Rue, Mooreville, Australia
	\$2,07M	8154 Morales Ferry, Cynthiaville, New Zealand
	\$2,07M	8612 Matthew Station, Mccarthyville, Australia
	\$2,07M	64248 Cassandra Falls Suite 406, Jessicaside, New Zeala...

Address

City

Country

Region

Employee Name	Total Sales	Store Location
Christina Chaney (1405)	\$713 169,26	73034 Davis Lights, Piercefurt, Australia
Kelly Perez (63)	\$593 002,51	25298 Parks Branch Suite 660, South Eliza
Sheryl Miller (316)	\$580 708,85	2446 Johnson Manor, Piercefurt, Australia
Carlos Harrison (1342)	\$415 360,84	4696 Michael Skyway Apt. 392, Moorevill
Rebecca Greene (43)	\$410 849,34	5580 Melendez Rue, Mooreville, Australia
Nicole Harris (708)	\$386 446,07	5580 Melendez Rue, Mooreville, Australia
Sara Pierce (953)	\$377 912,76	68171 Parks Courts, South Elizabeth, Aust
Jesus Kelly (870)	\$371 735,39	938 Williams Islands Suite 029, Cynthiavil
Danielle Malone (873)	\$369 320,44	2446 Johnson Manor, Piercefurt, Australia
James Stone (60)	\$360 162,45	73034 Davis Lights, Piercefurt, Australia
Matthew Wong (1025)	\$350 904,06	5580 Melendez Rue, Mooreville, Australia
Jackson Evans (568)	\$341 903,86	695 Alvarez Point Apt. 555, East Jessicaf
Craig Barnett (743)	\$335 937,16	4696 Michael Skyway Apt. 392, Moorevill

Total Sales by Countries



Age

1869

Gender

☐ Select all

☐ Female

☐ Male

☐ Other

Payment Method

☐ Select all

☐ Credit Card

☐ Debit Card

☐ Gift Card

☐ Paypal

Card Type

☐ Select all

☐ American Express

☐ Discover

☐ JCB

☐ Maestro

☐ Mastercard

☐ Mastercard Debit

☐ Visa

☐ Visa Debit

