

Credit Card Transcation Report

Revenue

55M

Interest

8M

Amount

45M

Count

656K

Card_Category	Sum of Revenue	Sum of Total_Trans_Amt	Sum of Interest_Earned
Blue	4,61,39,397.74	36957875	64,95,887.74
Silver	55,86,332.28	4586746	8,12,081.28
Gold	24,54,072.16	2024078	3,73,784.16
Platinum	11,35,608.05	953314	1,61,629.05
Total	5,53,15,410.23	44522013	78,43,382.23

Q2

Q3

Q1

Q4

low

Med

High

Week_Start_Date

All

F

M

Silver

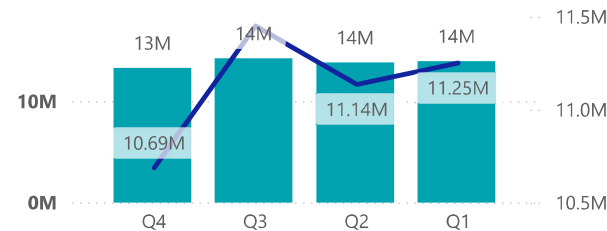
Blue

Gold

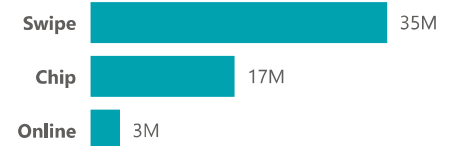
Platinum

Sum of Revenue and Sum of Total_Trans_Amt by Qtr

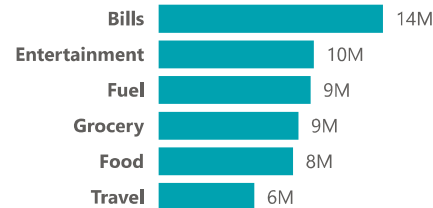
Sum of Revenue Sum of Total_Trans_Amt



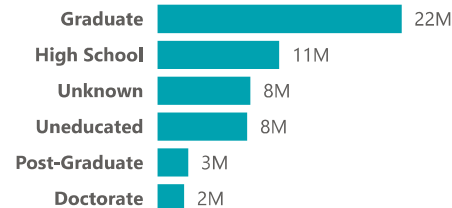
Revenue By Chip



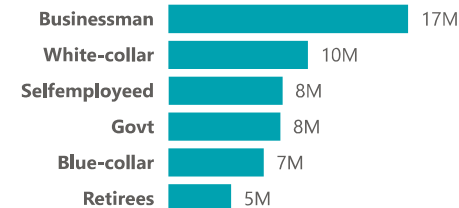
Revenue by Exp Type



Revenue by Education_Level



Revenue by Customer_Job



Revenue by Card Category

