

# Credit Card Transaction Report

Week\_Start\_Date 

▼

All 

▼

M

F

Low

Medium

High

Revenue

55M

Interest

7.8M

Transaction Amount

45M

Transaction Count

656K

Card_Category	Sum of Revenue	Sum of Total_Trans_Amt	Sum of Interest_Earned
Blue	46139398	36957875	6495888
Silver	5586332	4586746	812081
Gold	2454072	2024078	373784
Platinum	1135608	953314	161629
Total	55315410	44522013	7843382

Q4

Q3

Q2

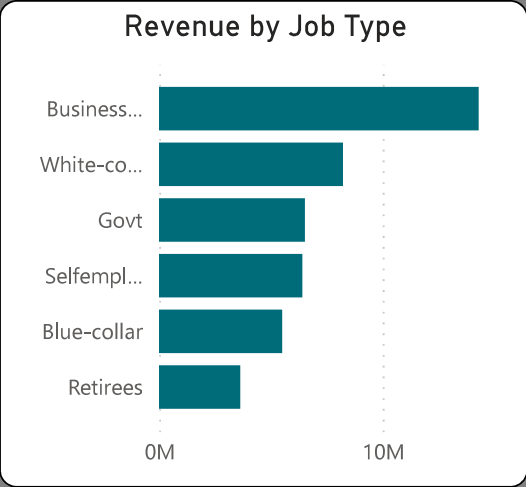
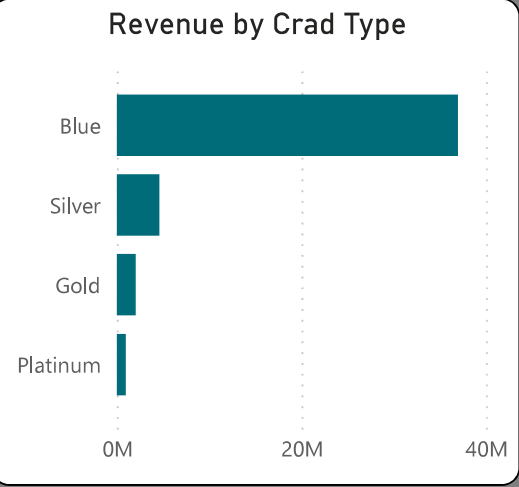
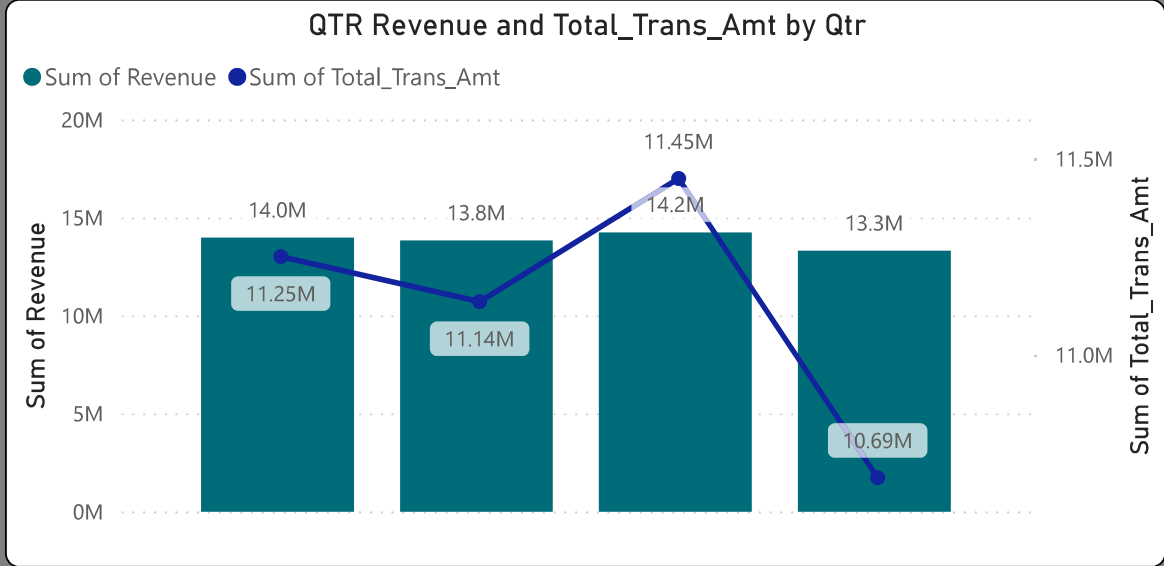
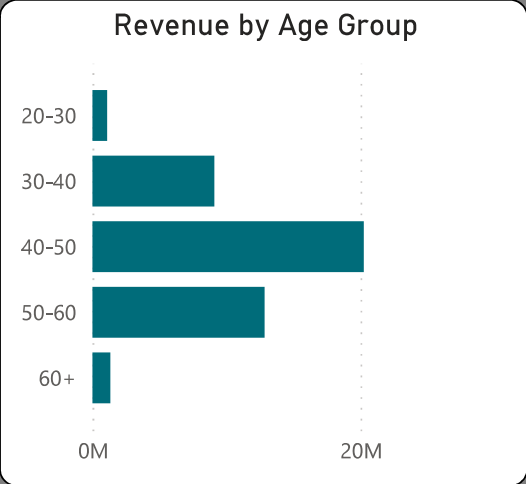
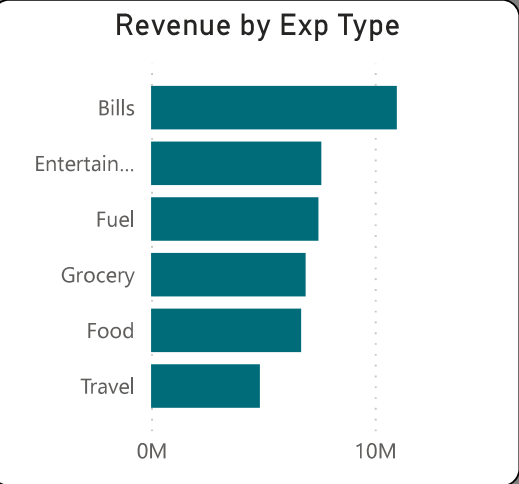
Q1

Silver

Blue

Gold

Platinum



# Credit Card Customer Report

Week\_Start\_Date  
All

M 30M  
F 25M

Low Medium High

Q4 Q3 Q2 Q1

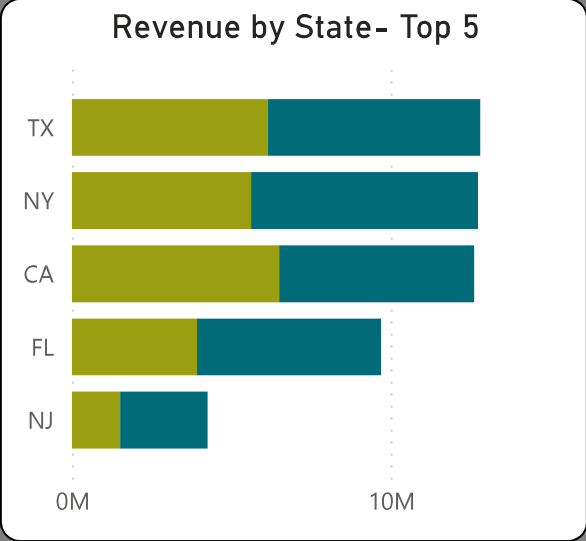
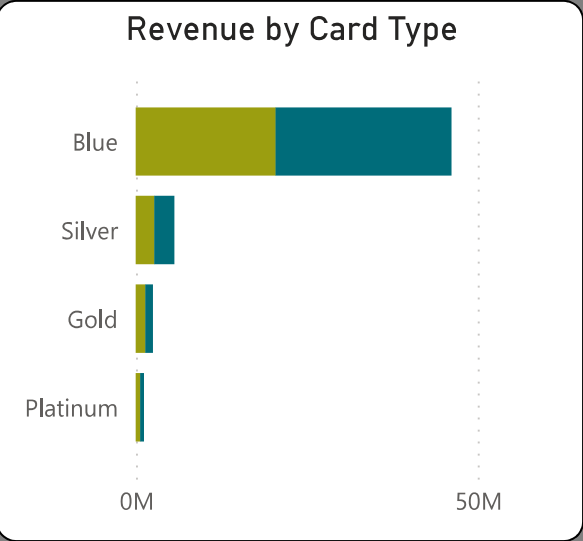
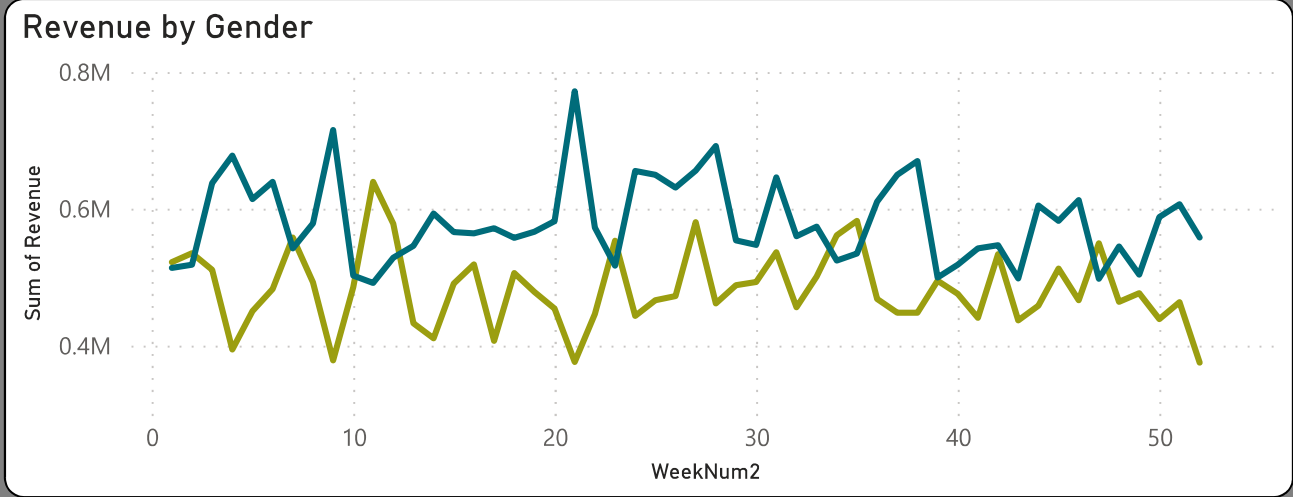
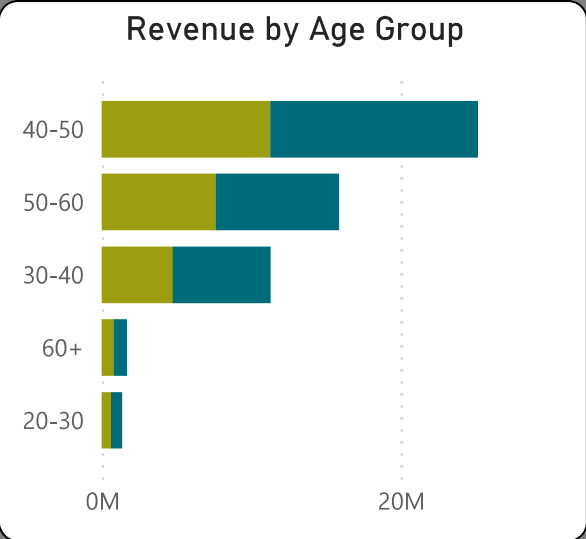
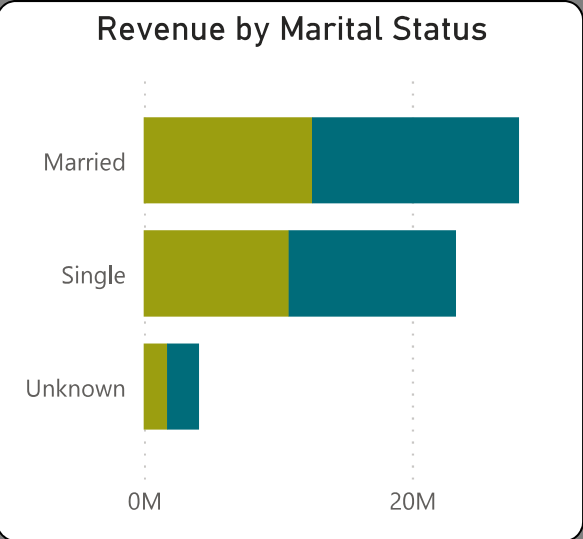
Revenue  
55M

Interest  
7.8M

Transaction Amount  
45M

CSS  
32K

Customer_Job	Sum of Revenue	Sum of Total_Trans_Amt	Sum of Interest_Earned
Businessman	17387832	14285412	2539390
White-collar	10114656	8221742	1441074
Govt	8111701	6507875	1160016
Selfemployeed	8261758	6395026	1119742
Blue-collar	6904279	5488838	952801
Retirees	4535184	3623120	630359
Total	55315410	44522013	7843382



Month	PreviousWeekRevenue	CurrentWeekRevenue	wow_revenue
January	1071919	1064578	-0.68%
February	1071542	1093502	2.05%
March	1106533	978565	-11.56%
April	978441	1063741	8.72%
May	1147870	1018518	-11.27%
June	1115663	1103545	-1.09%
July	1040273	1182652	13.69%
August	1085576	1116901	2.89%
September	1117638	994184	-11.05%
October	934631	1063063	13.74%
November	1047120	1008777	-3.66%
December	1070439	933134	-12.83%
Total	1070439	933134	-12.83%